

### Educational Attainment and Economic Outcomes

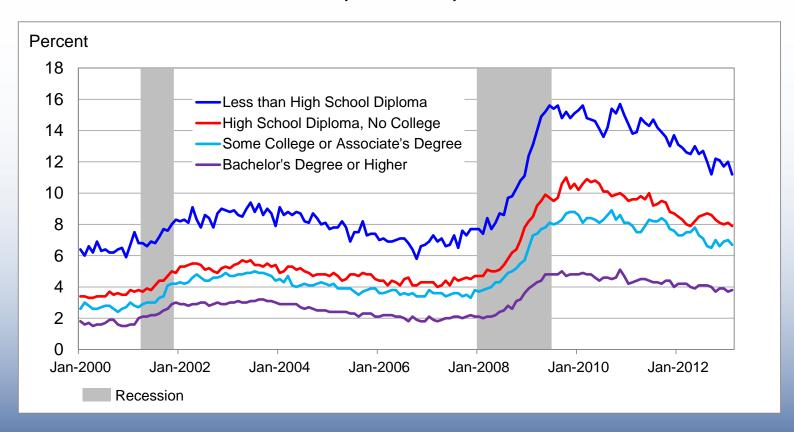
Eric S. Rosengren
President & CEO
Federal Reserve Bank of Boston

Early Childhood Summit 2013 Boston, Massachusetts

April 5, 2013

# Figure 1 U.S. Unemployment Rate by Educational Attainment of Population 25 Years and Older

January 2000 - February 2013



Source: BLS, Census Bureau, NBER / Haver Analytics

## Figure 2 Share of Children Under Five Years Old Living Below the Poverty Level

2009 - 2011



Source: U.S. Bureau of the Census, American Community Survey (2009 – 2011, 3-Year Estimates)

## Figure 3 Share of Children Three and Four Years Old Enrolled in School

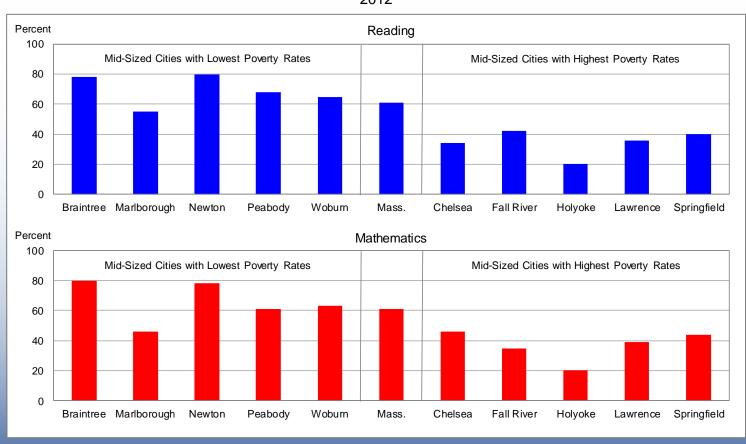
2009 - 2011



Source: U.S. Bureau of the Census, American Community Survey (2009 – 2011, 3-Year Estimates)

# Figure 4 Share of Students Scoring Proficient or Higher on Third-Grade MCAS

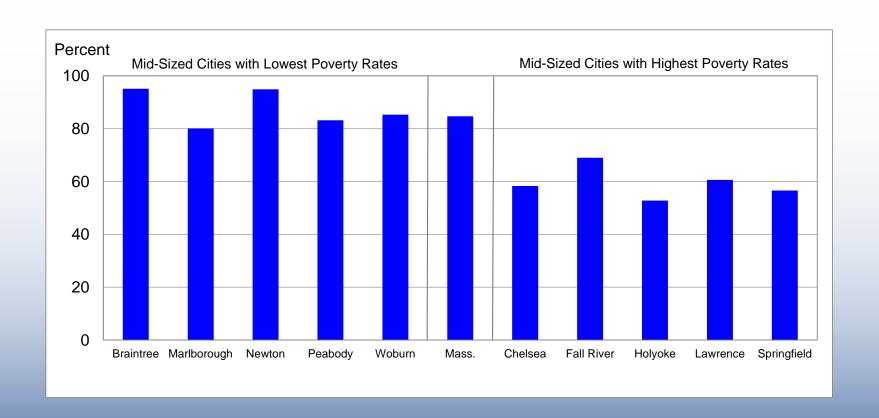
2012



Source: Massachusetts Department of Education

#### Figure 5 Four-Year High School Graduation Rate

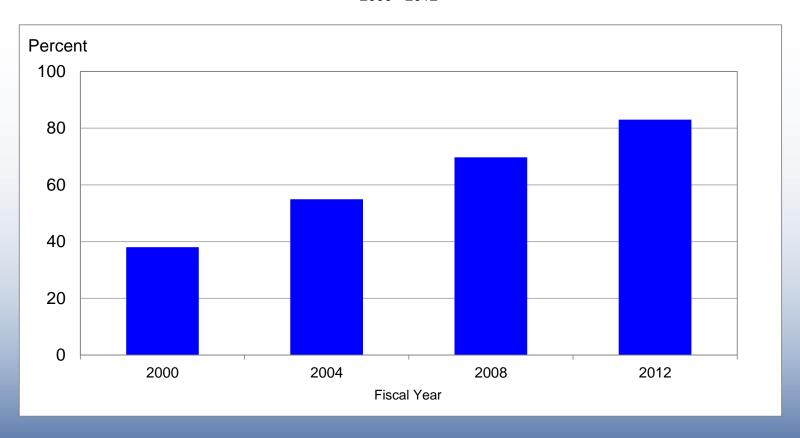
2012



Source: Massachusetts Department of Education

# Figure 6 Share of Massachusetts Public Kindergarten Students in Full-Day Programs

2000 - 2012



Source: Massachusetts Department of Elementary and Secondary Education