

EMBARGOED UNTIL MONDAY, APRIIL 4, 2016 AT 10:15 A.M. EASTERN TIME OR UPON DELIVERY



Perspectives on Risks – Both Economic and Cyber

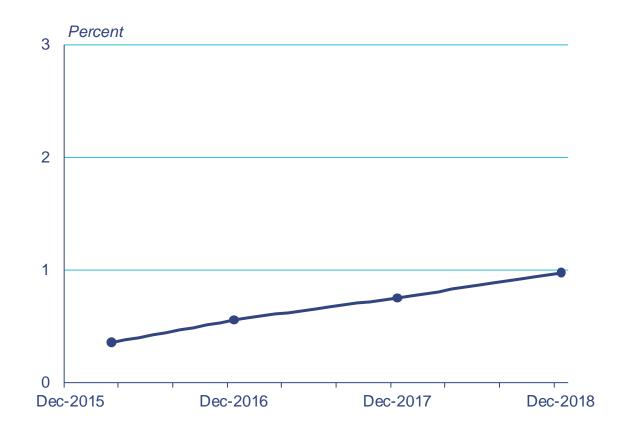
Eric S. Rosengren President & CEO Federal Reserve Bank of Boston

April 4, 2016

Federal Reserve Bank of Boston 2016 Cybersecurity Conference Boston, Massachusetts

bostonfed.org

Figure 1: Federal Funds Rate Projections Implied by the Federal Funds Futures Market on April 1, 2016 March 2016 - December 2018



Note: The March 2016 rate is the actual March 2016 federal funds effective rate.

Source: Bloomberg

Figure 2: Probability of Rate Increases At or Before the December 2016 FOMC Meeting Implied by the Federal Funds Futures Market on April 1, 2016

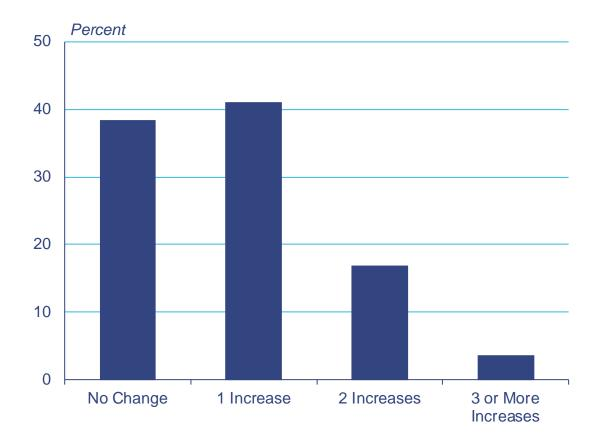


Figure 3: Probability of Rate Increases At or Before the December 2016 FOMC Meeting Implied by the Federal Funds Futures Market

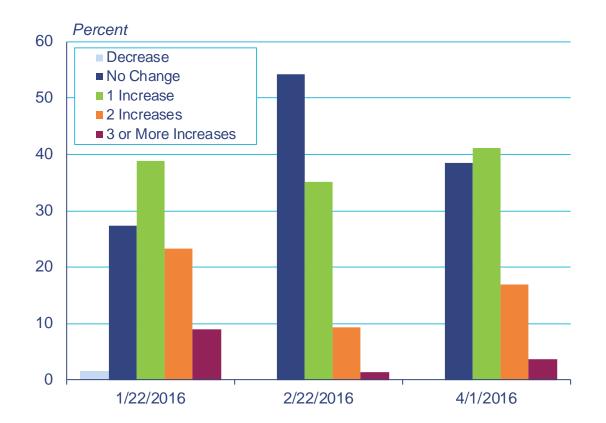
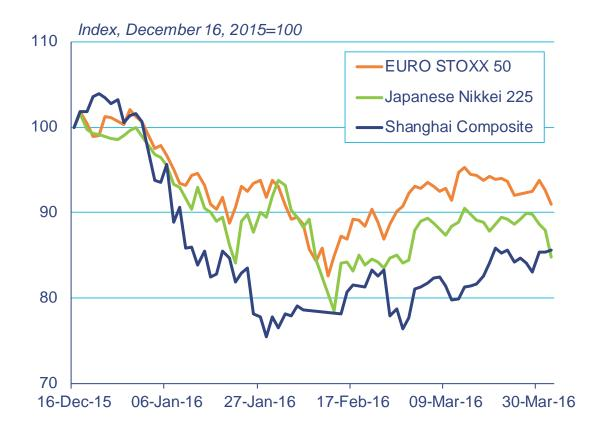


Figure 4: Global Stock Market Indices December 16, 2015 - April 1, 2016



Source: FT, STOXX Limited, WSJ, Bloomberg, Haver Analytics






Figure 6: CBOE Market Volatility Index: VIX December 16, 2015 - April 1, 2016



Source: WSJ, Haver Analytics

Figure 7: Nominal Broad Trade-Weighted Exchange Value of the U.S. Dollar December 16, 2015 - April 1, 2016



Figure 8: Spread of Moody's Seasoned Baa Corporate Bond Yield Over Ten-Year Treasury Yield December 16, 2015 - March 31, 2016

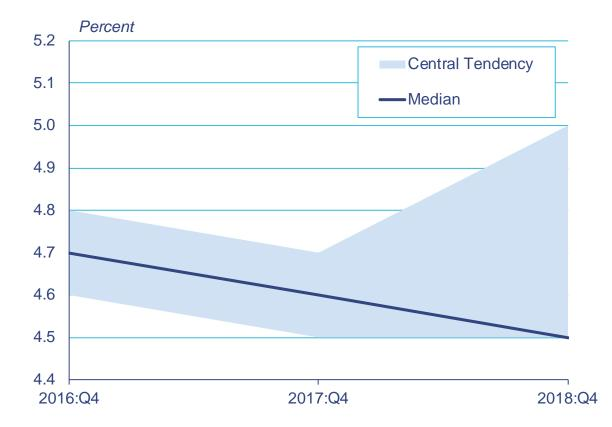


Note: Based on corporate bonds with remaining maturities of at least 20 years.

Source: Federal Reserve Board, Haver Analytics

Figure 9: Unemployment Rate Projections of Federal Reserve Governors and Federal Reserve Bank Presidents, March 16, 2016

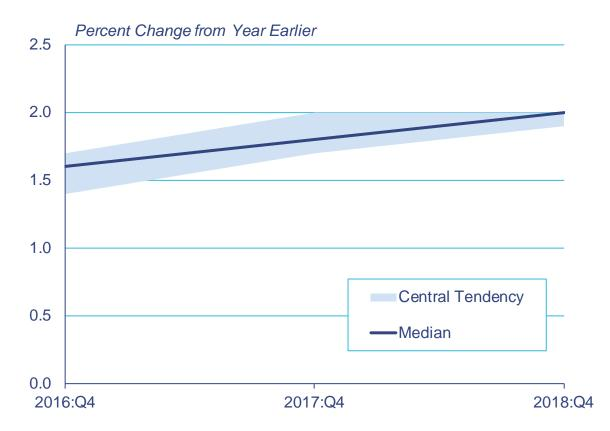
2016:Q4 - 2018:Q4



Source: FOMC, Summary of Economic Projections (SEP), March 16, 2016

Figure 10: Core Inflation Rate Projections of Federal Reserve Governors and Federal Reserve Bank Presidents, March 16, 2016

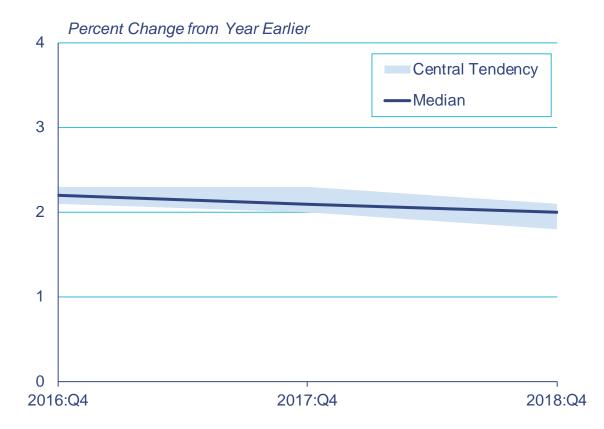
2016:Q4 - 2018:Q4



Source: FOMC, Summary of Economic Projections (SEP), March 16, 2016

Figure 11: Real GDP Growth Projections of Federal Reserve Governors and Federal Reserve Bank Presidents, March 16, 2016

2016:Q4 - 2018:Q4



Source: FOMC, Summary of Economic Projections (SEP), March 16, 2016