

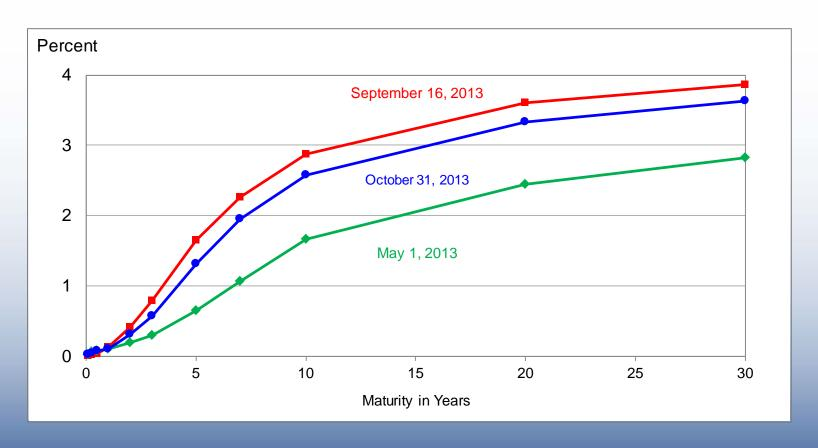
#### Assessing the Economic Recovery

Eric S. Rosengren
President & CEO
Federal Reserve Bank of Boston

University of Massachusetts Boston
John W. McCormack Graduate School of Policy
and Global Studies
Boston, Massachusetts
November 4, 2013

### Figure 1 Treasury Yield Curves

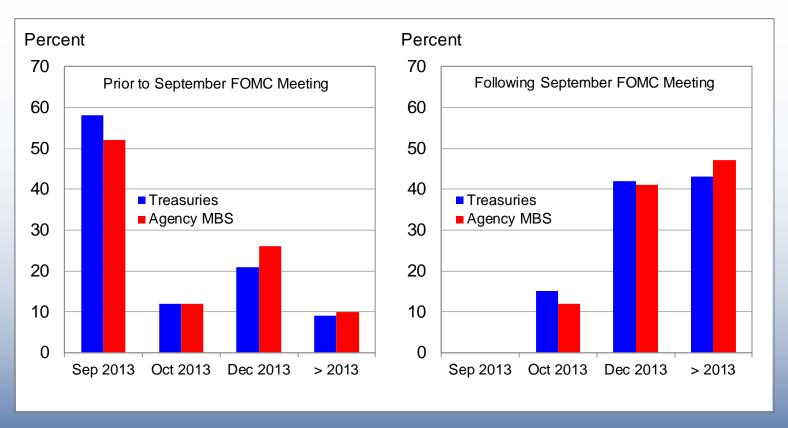
May 1, 2013, September 16, 2013, and October 31, 2013



Source: U.S. Department of the Treasury

# Figure 2 Primary Dealer Survey Results: Distribution of Probabilities for the Timing of First Reduction

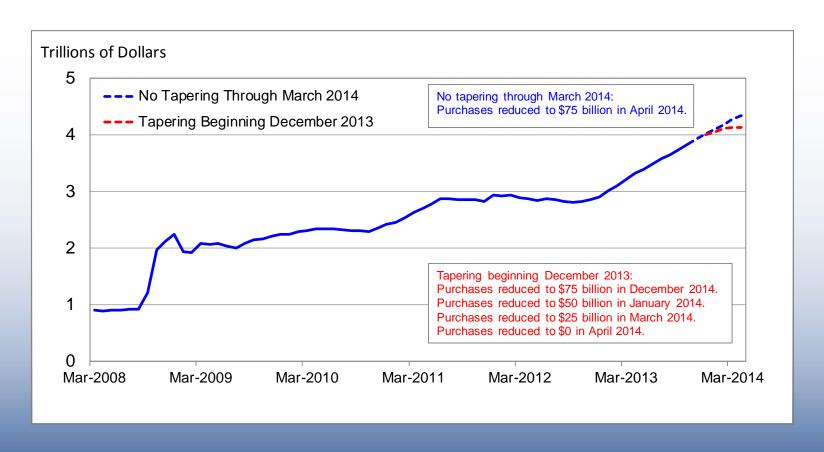
Survey Results as of September 9, 2013 and Updated as of September 23, 2013



Source: Federal Reserve Bank of New York, Survey of Primary Dealers, September 2013

#### Figure 3 Federal Reserve System Assets and Projections

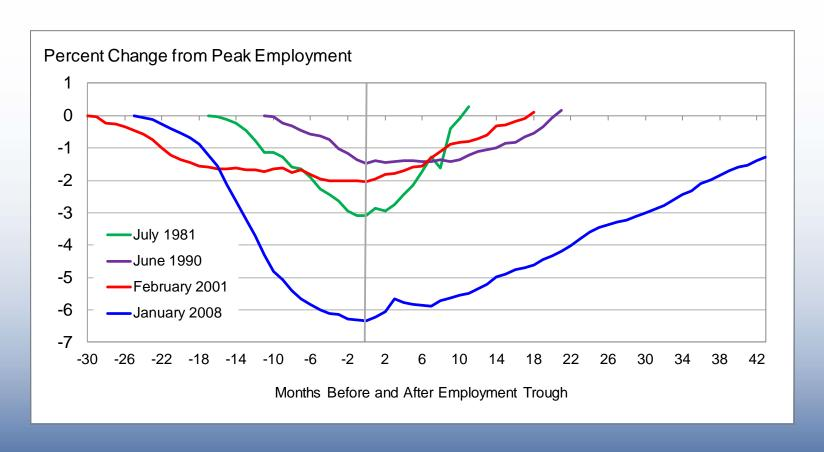
March 2008 - October 2013 Actual, November 2013 - April 2014 Projected



Source: Federal Reserve Statistical Release H.4.1 / Haver Analytics and author's calculations

### Figure 4 Employment Change from Peak Employment

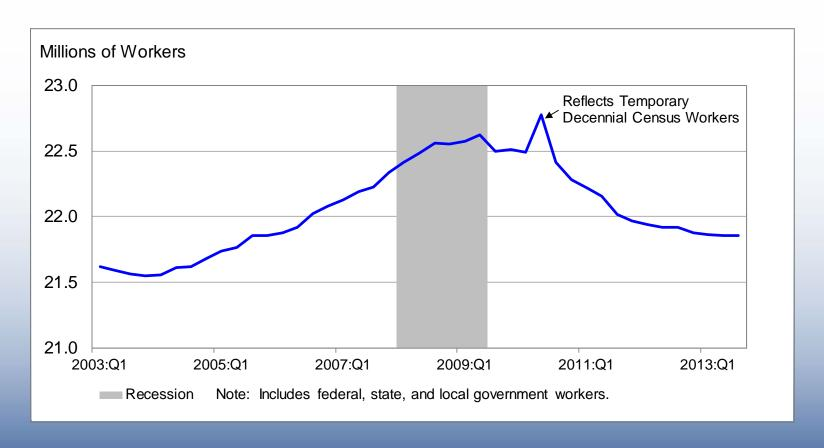
Most Recent and Three Previous Peaks



Source: BLS, NBER / Haver Analytics

### Figure 5 Government Employment

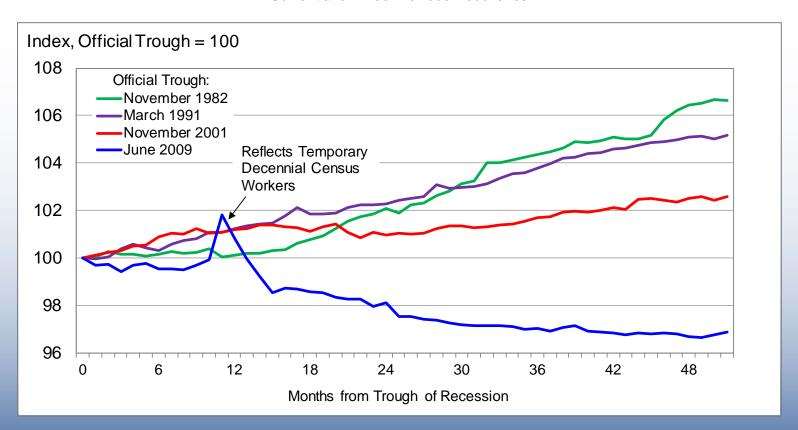
2003:Q1 - 2013:Q3



Source: BLS, NBER / Haver Analytics

# Figure 6 Government Employment Change from Official Trough

**Current and Three Previous Recoveries** 



## Figure 7 Housing Starts

2003:Q1 - 2013:Q2



Source: Census Bureau, NBER / Haver Analytics

### Figure 8 Auto and Light Truck Sales

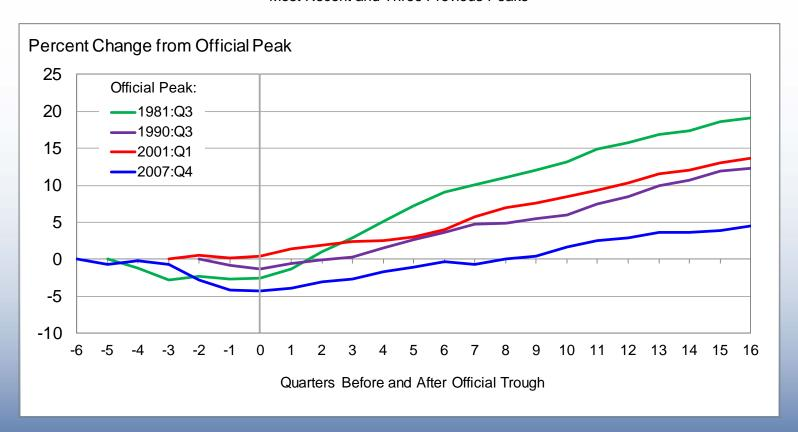
2003:Q1 - 2013:Q3



Source: BEA, NBER / Haver Analytics

# Figure 9 Change in Real GDP from Official Business Cycle Peak

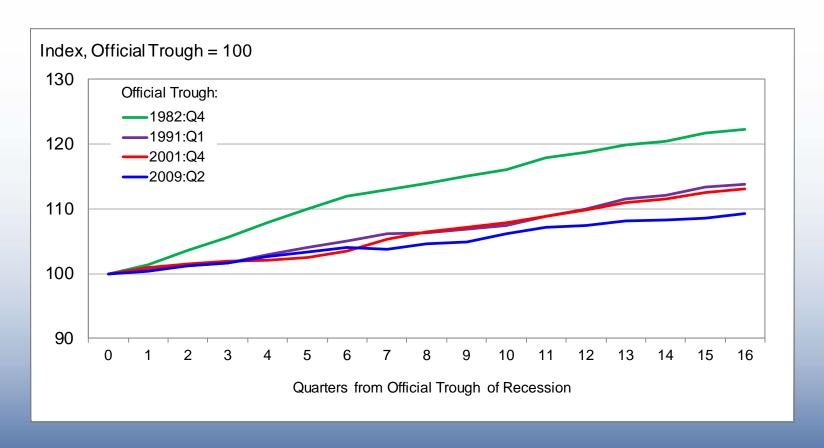
Most Recent and Three Previous Peaks



Source: BEA, NBER / Haver Analytics

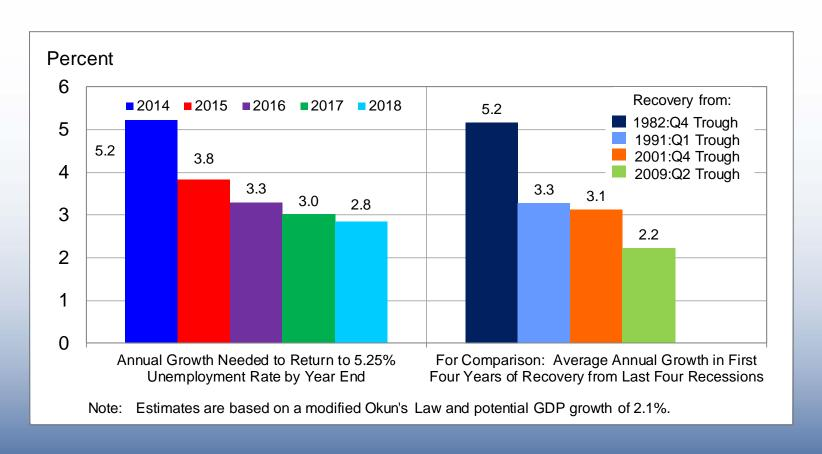
### Figure 10 Change in Real GDP from Official Trough

**Current and Three Previous Recoveries** 



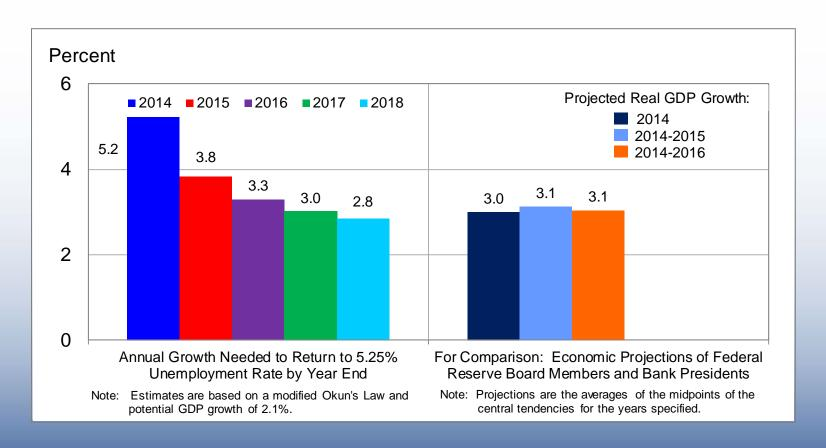
Source: BEA, NBER / Haver Analytics

# Figure 11 Estimates of Annual Real GDP Growth Needed to Return to Full Employment



Source: BEA, NBER / Haver Analytics and author's calculations

# Figure 12 Estimates of Annual Real GDP Growth Needed to Return to Full Employment



Source: BEA, NBER, FOMC Summary of Economic Projections / Haver Analytics and author's calculations