Banking Structure in New England 2001 - 2004

December 2004

Marcella Vencil

TABLE OF CONTENTS

AC	KNOWLEDGMENTS	
INT	RODUCTION	7
I.	ELEMENTS OF ANTITRUST ANALYSIS Present Competition Mitigating Factors	9
II.	CHANGES IN NEW ENGLAND BANKING STRUCTURE	13
	SUMMARY OF CHANGES Bank Formations and Mergers Changes in Deposits Bank Failures	
	BANKING STRUCTURE CHANGE TABLES Mergers and Acquisitions Holding Company Formations New Banks and Thrifts Name Changes Bank Failures	21
III.	NEW ENGLAND DEPOSITORY INSTITUTIONS	33
	NEW ENGLAND BANKING TABLE	35
	STATE BANKING TABLES Connecticut Maine Massachusetts New Hampshire Rhode Island Vermont	48 49 53 56 65 68 70
IV.	NEW ENGLAND BANKING MARKET MAPS AND DEFINITIONS	72

BANKING MARKET MAPS	74
CONNECTICUT MAPS	75
MAINE MAPS	76
MASSACHUSETTS MAPS	77
NEW HAMPSHIRE MAPS	78
RHODE ISLAND MAPS	79
VERMONT MAPS	80
BANKING MARKET DEFINITIONS Connecticut Maine Massachusetts New Hampshire Rhode Island Vermont	81 82 83 87 88 90 91
NEW ENGLAND BANKING MARKET TABLES	93
CONNECTICUT TABLES	94
Hartford New Haven New London Torrington Waterbury	95 97 99 101 102
Maine Tables	103
Augusta Bangor Bar Harbor Bath Belfast Blue Hill Boothbay Harbor Calais Damariscotta Ellsworth Farmington Fort Kent	104 105 106 107 108 109 110 111 112 113 114
	CONNECTICUT MAPS MAINE MAPS MASSACHUSETTS MAPS NEW HAMPSHIRE MAPS RHODE ISLAND MAPS VERMONT MAPS BANKING MARKET DEFINITIONS Connecticut Maine Massachusetts New Hampshire Rhode Island Vermont NEW ENGLAND BANKING MARKET TABLES CONNECTICUT TABLES Hartford New Haven New London Torrington Waterbury MAINE TABLES Augusta Bangor Bar Harbor Bath Belfast Blue Hill Boothbay Harbor Calais Damariscotta Ellsworth Farmington

Guilford	116
Houlton	117
Lewiston	118
Lincoln	119
Machias	120
Madawaska	121
Millinocket	122
Paris-Norway	123
Pittsfield (ME)	124
Portland	125
Presque Isle-Caribou	126
Rangeley	128
Rockland	129
Rumford	130
Waterville	131
MASSACHUSETTS TABLES	132
Boston	133
Cape Cod	142
Fall River	143
Martha's Vineyard	144
Nantucket	145
New Bedford	146
Pittsfield	147
Springfield	148
Worcester	150
New Hampshire Tables	152
Berlin	153
Claremont	154
Colebrook	155
Concord	156
Conway	157
Hanover-Lebanon	158
Haverhill	159
Keene	160
Laconia	161
Littleton	162
Manchester	163
Plymouth	164
Portsmouth	165
RHODE ISLAND TABLES	166
Newport	167

	Providence	168
	VERMONT TABLES	170
	Barre-Montpelier	171
	Bennington	172
	Brattleboro	173
	Burlington	174
	Manchester (VT)	175
	Middlebury	176
	Morristown	177
	Newport	178
	Randolph	179
	Rutland	180
	St. Johnsbury	181
	Springfield	182
	Waitsfield	183
VI.	CROSS-REFERENCE INDEX OF BANKING ORGANIZATIONS AND MARKETS	184

ACKNOWLEDGEMENTS

The author is grateful to those who helped produce this report. First, the author would like to thank Ann Eggleston and Joanna Stavins for their valuable comments and suggestions. Fabienne Madsen and Julie Weinstein were responsible for the graphic design of the maps of New England's banking markets. Tom DeCoff assisted in publishing the report on the Web.

Parts of this report are based upon material found in the *Banking Structure in New England 1999-2001* research report.

Any opinions expressed are those of the author and do not necessarily represent the views of the Federal Reserve System or the Federal Reserve Bank of Boston. Any errors not introduced by original sources are the sole responsibility of the author.

December 2004 Marcella Vencil

INTRODUCTION

This report, an update of Research Report 76, *Banking Structure in New England 1999-2001*, provides information on the structure of New England's banking industry. The report is divided into six sections:

Section I briefly discusses key elements of antitrust analysis as applied to the banking industry, including the definition of local banking markets and the U.S. Department of Justice's guidelines for evaluating the anticompetitive effects of horizontal mergers.

Section II summarizes changes in the structure of New England banking that occurred between May 10, 2001, and April 30, 2004. (The *1999-2001* Report summarized changes occurring between May 1, 1999, and May 9, 2001.) This section includes five banking structure change tables that list in detail all mergers and acquisitions, formations of bank holding companies, bank openings, name and type changes, and bank closings and failures.

Section III presents tables ranking New England's commercial banking and thrift organizations by total consolidated New England deposits. The first table indicates each institution's deposits, ranking, and share of total New England deposits. This table also provides the total number and combined aggregate deposits of all commercial banking and thrift organizations in New England.¹ The second table provides the same statistics as those provided in the New England table, organized by state.

Section IV describes New England's local banking markets with maps and definitions.

¹The term "commercial bank" as used in this report includes national commercial banks and state-chartered commercial banks. The term "thrift institution" refers to state-chartered and federally chartered savings banks, savings and loan associations, mutual savings banks, and cooperative banks.

A "commercial banking organization" is either an independent commercial bank or a bank holding company having one or more commercial bank subsidiaries. A "thrift organization" is either a thrift holding company having one or more thrift subsidiaries (and no commercial bank subsidiaries) or an independent thrift.

State maps show the banking markets in that state as defined by the Federal Reserve Bank of Boston, color-coded for the degree of concentration.²

Section V contains New England's local banking market tables. The tables in this section list the commercial banking and thrift organizations operating in each local banking market, and together with their deposits and their share of deposits in the local market. At the bottom of each table, two measures of the Herfindahl-Hirschman Index (HHI) are provided: (1) the HHI with 100 percent thrift deposit inclusion, and (2) the HHI with 50 percent thrift deposit inclusion. The HHI is a statistical measure of market concentration. It is currently used by the Department of Justice and by the Federal Reserve in evaluating the competitive impact of a merger. At the Federal Reserve, the HHI is calculated by including 100 percent of the deposits of commercial banks in a market and at least 50 percent of the deposits of thrift institutions.

Several banking markets have been added, redelineated, or deleted since the publication of *Banking Structure in New England 1999-2001*. These changes are based on the 2000 definition of Ranally Metro Areas and Census 2000 data.

Section VI lists the New England local banking markets in which each banking or thrift organization operates.

The tables provided in this report are updated periodically by the Research Department of the Federal Reserve Bank of Boston and are available on the Bank's web site at http://www.bos.frb.org/bankinfo/struct/index.htm.

8

² Some markets include banks operating from more than one state. Each market is assigned to the state that contains the market's core (see Section I).

I. ELEMENTS OF ANTITRUST ANALYSIS

A. PRESENT COMPETITION

The fundamental guideline for evaluating the impact on present competition of any change in market structure is the Clayton Antitrust Act of 1914. Section 7 of the Act prohibits the acquisition of any firm when "in any line of commerce in any section of the country the effect of such acquisition may be to substantially lessen competition." Thus, for each proposed merger or acquisition, the relevant product market ("line of commerce") and the relevant geographic market ("section of the country") must first be established to determine whether the proposed structural change would substantially lessen competition in that market.

THE RELEVANT PRODUCT MARKET In order for firms to be direct competitors, they must be in the same market. The U.S. Supreme Court has ruled in the past that the relevant product market for affiliations of commercial banking organizations is limited to commercial banking.⁴ Consequently, regulators have assumed that the only direct competitors of commercial banks are other commercial banks. However, as a result of legislation in the 1980s that expanded the powers of thrift institutions, thrifts are now assumed to compete with commercial banks to some degree.

³See Clayton Act, Section 7, 15 U.S.C. 18.

⁴The U.S. Supreme Court defined the relevant product market for commercial banks for the first time in <u>United States v. Philadelphia</u> <u>National Bank</u>, 374 U.S. 321 (1963), and most recently reaffirmed its earlier definition in <u>United States v. Connecticut National Bank</u>, 418 U.S. 656 (1974).

THE RELEVANT GEOGRAPHIC MARKET The Federal Reserve Bank of Boston considers a local, economically integrated area to be a banking market. It assumes that the boundaries of these markets coincide with the boundaries of mutually exclusive, predefined, economically integrated regions. A banking organization in a region is assumed to compete directly with all of the other banking organizations within that region, but not with banking organizations outside the region.

In specifying geographic boundaries of the markets, the Reserve Bank relies heavily on the geographic delineations of other organizations. Specifically, Ranally Metro Areas (RMAs) form the basis of market definitions in New England, although Metropolitan Statistical Areas (MSAs) and Labor Market Areas (LMAs) are also considered.⁵ An RMA represents the developed areas around each major U.S. city, as defined by Rand McNally & Company, a geographic research and mapping company based in Skokie, Illinois. RMAs include one or more central cities, satellite communities, and suburbs, but unlike MSAs, they are not restricted to following county boundaries. As a first step in the delineation of each market, a "core area" is chosen. In urban areas, the RMA is the core area. In nonurban areas, the largest town or the town with the highest employment is chosen as the core area.

Next, town-to-town commuting data from the Census Bureau are examined for surrounding towns. Towns or townships contiguous to the core area (first-tier towns) are included in the same market if 15 percent (20 percent for nonurban areas like Maine) of their residents commute to the core area for work. Next, towns contiguous to the first-tier towns (second-tier towns) are included in the market if at least 18 percent (or 23 percent) of their residents commute to the first-tier or core area for work. Likewise, towns in the next tier are included in the market if at least 21 percent (or 26 percent) of their residents commute into towns already included in the market. This process continues as long as the increase in commutation from the outlying tier to inner tiers is at least 3 percentage points for each successive tier. Additional economic and geographic factors considered relevant for market definitions include shopping and entertainment patterns, advertising patterns of financial institutions, perceptions of area bankers regarding competitors, special characteristics or services of an area, telephone surveys of area consumers and/or small businesses, and natural geographic barriers.

⁵MSAs are defined by the U.S. Office of Management and Budget, using standards developed by the Federal Committee on Standard Metropolitan Statistical Areas. When two or more areas that would otherwise be classified as independent MSAs show close economic and social ties, they are designated PMSAs, or "Primary Metropolitan Statistical Areas," and the larger area of which they are component parts is then called a CMSA, or "Consolidated Metropolitan Statistical Area." LMAs are defined by the Labor Department of each individual New England state.

The geographic boundaries of the banking markets have been affected by technological changes, such as the growth of automated teller machine networks and remote banking services, and by financial innovations, such as money market funds and deposit brokerage. Such technological and financial changes can create difficulty in establishing geographic boundaries that accurately separate groups of banking competitors into distinct geographic markets. In a 2001 study of the Federal Reserve Board's 1998 Survey of Consumer Finances, Amel and Starr-McCluer conclude that although financial institutions face increasing competition from distant and/or non-depository institutions, consumers still rely predominantly on local depository institutions for many key banking products. Consequently, they argue, current market definitions still accurately reflect competitive conditions for these products. ⁶

When is competition substantially lessened? A document, "U.S. Department of Justice Merger Guidelines," ⁷ (the Guidelines) has provided regulators with a consistent standard by which to measure the anti-competitive effects of specific horizontal bank mergers and acquisitions. Recognizing that these horizontal affiliations generally result in the elimination of some degree of "present" competition in each market in which both of the affiliating banks are located, the Department of Justice, in forming its guidelines, considered both the increase in concentration resulting from the merger and the level of concentration in the market after the merger. In order to measure these values, the Department of Justice uses the Herfindahl-Hirschman Index (HHI), defined as the sum of the squares of the individual market shares of all the firms operating in a particular market.⁸

According to the Guidelines, a bank merger will adversely affect competition if it increases the HHI by 200 points or more and results in a highly concentrated market. A highly concentrated market is defined as one for which the total HHI equals 1800 or more. The 200-point threshold is more lenient than the 50-point threshold applied to other nonbanking firms, reflecting the impact of competition from thrifts and non-depository financial institutions. The Guidelines also state that a merger is considered to have an anticompetitive effect if the merged

⁶ Dean F. Amel and Martha Starr-McCluer, *Market Definition in Banking: Recent Evidence* (Federal Reserve Board Finance and Economics Discussion Series, April 2001).

⁷"U.S. Department of Justice Merger Guidelines," June 14, 1984. The sections on horizontal mergers have been superseded by the "Horizontal Merger Guidelines" (http://www.usdoj.gov/atr/public/guidelines/horiz_book/hmg1.html) issued April 2, 1992, and revised April 8, 1997, by the U.S. Department of Justice and the Federal Trade Commission.

⁸For the purposes of computing a market's HHI, an organization's market share is expressed in percentage terms. Thus, an organization whose deposits constitute 10 percent of the market's total deposits contributes 100 points to the overall HHI level for the market

institution controls more than 35 percent of all deposits in a market.

B. OTHER FACTORS, INCLUDING THRIFT COMPETITION

In analyzing the effect of a merger on competition, the federal banking supervisory agencies and the Justice Department take into account competition from thrift institutions, which are now allowed to offer many banking services. However, since thrift competition with banks is still limited, especially in the area of commercial and industrial lending, deposits of thrift institutions are counted at 50 percent in computing market concentration. In practice, thrift deposits may be counted at more or less than 50 percent, depending on how active they are in commercial and industrial lending.

The regulators do not automatically deny a merger if it results in concentration that is above the threshold. Instead, each potential merger is analyzed further to consider the presence of possible mitigating factors, such as especially active competition from thrifts and credit unions, ease of entry into the market, attractiveness of the market for entry, out-of-market competition, improvements in efficiency that the merger would achieve, a large number of firms remaining in the market, and other factors that make coordinated interaction and exercise of market power more difficult.

If the increase in concentration is too large to be justified by the mitigating factors, the agencies or the Department of Justice may require divestitures of competing branches and offices as a condition of approval. Such divestitures would usually bring the concentration under or very close to the threshold and allow the merger to be approved. The federal banking supervisory agencies publish orders on specific mergers and acquisitions and provide guidance from the staff to provide a reasonably clear indication as to which mergers are likely to raise anticompetitive issues. As a result, while very few mergers are actually denied on competitive grounds, the process is effective in discouraging many applications that would be judged anticompetitive.

II. CHANGES IN NEW ENGLAND BANKING STRUCTURE

SUMMARY OF CHANGES

A. BANK FORMATIONS AND MERGERS

As many banking organizations were formed between May 10, 2001, and April 30, 2004 as were formed during the entire 1999 through 2001 period. Nine new commercial banks and two new thrift institutions began banking operations between May 10, 2001, and April 30, 2004 (Table A), compared with five new commercial banks and six new thrift between May 1, 1999, and May 9, 2001.

Merger activity over the past two years was higher than during the 1999-2001 period. Thirty-nine mergers and acquisitions took place in New England between May 10, 2001, and April 30, 2004 (Table B). By comparison, twenty-six mergers and acquisitions were consummated during the 1999-2001 period. When considering merger and acquisition activity excluding consolidations of subsidiaries of the same bank holding company, and excluding bank and thrift mergers which were part of transactions involving bank holding company mergers, Connecticut and Massachusetts had the most activity, as a percentage of the initial number of banking organizations, between May 10, 2001, and April 30, 2004.

Overall, there were 23, or five percent, fewer banking organizations in the six New

⁹Comparisons are made to the period covered in *Banking Structure in New England 1999-2001*: May 1, 1999, to May 9, 2001.

England states as of June 30, 2004, than as of June 30, 2001. The largest decline was in New Hampshire, which had 12 percent fewer banking organizations on June 30, 2004, than on June 30, 2001 (Chart 1).

B. CHANGES IN DEPOSITS

Total commercial bank and thrift deposits in New England increased by 18 percent, from \$263.1 billion to \$321.5 billion between, June 30, 2001, and June 30, 2004. All six of the New England states experienced positive total banking deposit growth over this period (Chart 2).

During the period June 30, 2001, to June 30, 2004, total deposits at New England's commercial banks increased by 26 percent, from \$151.2 billion to \$203.8 billion (Chart 3). Among the New England states, Connecticut experienced the largest increase in commercial deposits, 40 percent (from \$25.6 billion to \$42.7 billion), while New Hampshire saw the only decline in commercial deposits, 13 percent (from \$21.1 billion to \$18.8 billion). During the same period, deposits in New England's thrift institutions increased by five percent, from \$111.9 billion to \$117.8 billion. Among the New England states, New Hampshire experienced the largest increase in thrift deposits, 25 percent (from \$7.9 billion to \$10.6 billion), while Vermont saw the largest decline in thrift deposits, 55 percent (from \$1.8 billion to \$1.2 billion).

Deposits at the ten largest banking organizations in New England increased by 21.5 percent between June 30, 2001, and June 30, 2004, from \$150.4 billion to \$191.6 billion. Over the same period, deposits in the rest of New England's banking organizations rose 13 percent, from \$112.0 billion to \$129.9 billion. As of June 30, 2004, the ten largest institutions accounted for 59.6 percent of total New England deposits, compared with 57.1 percent on June 30, 2001 (Chart 4).

C. BANK FAILURES

Between May 10, 2001, and April 30, 2004, one commercial bank and one thrift institution (both based in Connecticut) failed in New England. Comparatively, one commercial bank failed during the 1999 – 2001 period, and three commercial banks failed between 1996 and 1999.

TABLE A

New Banks and Thrift Institutions Opened May 10, 2001 - April 30, 2004

	New Banks and Thrifts	New Thrifts	<u>New</u> <u>Commercial</u> <u>Banks</u>
Connecticut	5	1	4
Maine	2	0	2
Massachusetts	1	0	1
New Hampshire	0	0	0
Rhode Island	3	1	2
Vermont	<u>0</u>	<u>0</u>	<u>0</u>
TOTAL New England	11	2	9

TABLE B

Merger and Acquisition Activity by State* May 10, 2001 - April 30, 2004

	Number of Mergers and Acquisitions**	Initial Number of Bank and Thrift Organizations***	Mergers as a % of Number of Organizations
Connecticut	11	78	14.1%
Maine	3	40	7.5%
Massachusetts	21	227	9.3%
New Hampshire	3	42	7.1%
Rhode Island	1	17	5.9%
Vermont	<u>0</u>	<u>23</u>	0.0%
TOTAL New England	39	427	9.1%

Interstate acquisitions are recorded as occurring in the state of the bank being acquired.

^{**} Excludes mergers between subsidiaries of the same bank holding company and bank and thrift mergers that were part of transactions involving bank holding company mergers.

*** Organizations with a presence in the state, not organizations headquartered in the state.

Chart 1

Number of Banking Institutions in New England

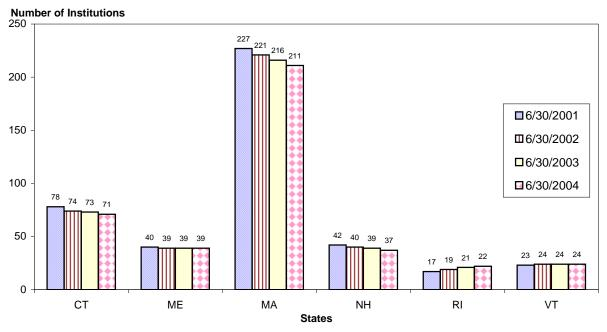


Chart 2
Banking Deposits in New England

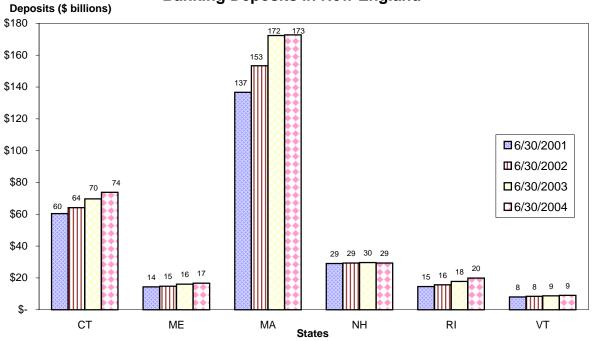
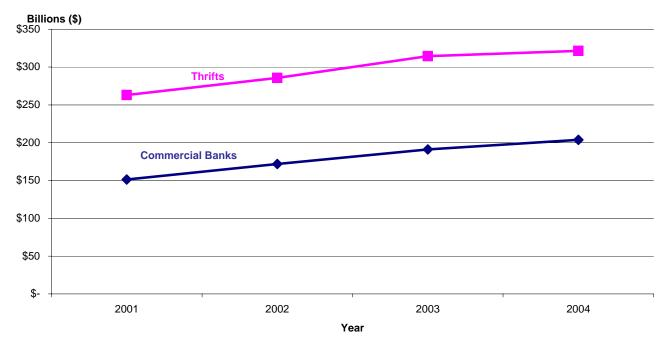
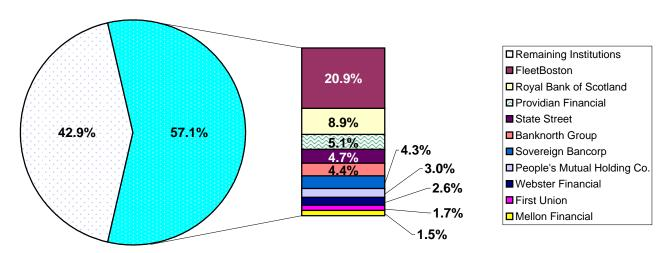


Chart 3

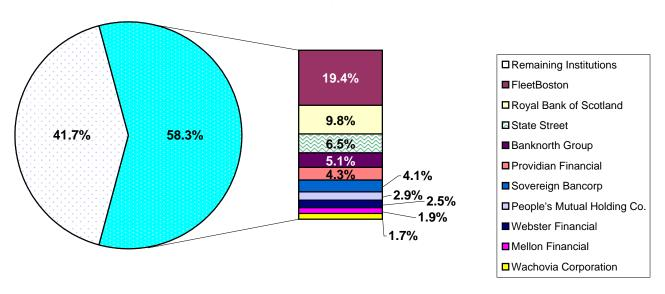
New England Commercial Bank and Thrift Deposits



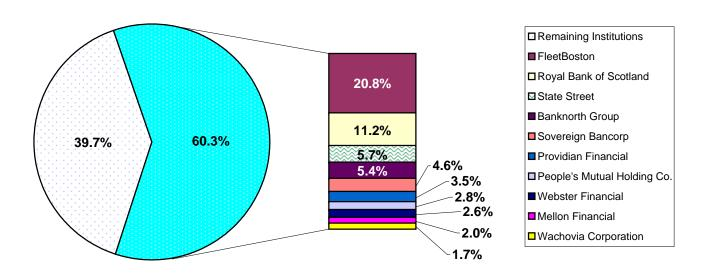
Market Share of Top Ten Banking Institutions in New England
June 30, 2001



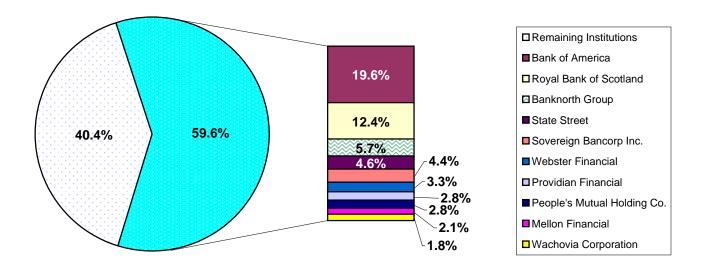
Market Share of Top Ten Banking Institutions in New England
June 30, 2002



Market Share of Top Ten Banking Institutions in New England
June 30, 2003



Market Share of Top Ten Banking Institutions in New England
June 30, 2004



Banking Structure Change Tables

NEW ENGLAND BANK HOLDING COMPANY ACQUISITIONS, BANK MERGERS, AND THRIFT ACQUISITIONS, 5/10/01-4/30/04

Name of Acquiring Organization Name of Acquired Organization	Completion Date	Comments
CONNECTICUT		
The New Haven Savings Bank The Savings Bank of Manchester	04/01/04	Effective April 1, 2004, The Savings Bank of Manchester, Manchester, CT, merged with The New Haven Savings Bank, New Haven, CT, under the new title and charter of NewAlliance Bank.
The New Haven Savings Bank Tolland Bank	04/01/04	Effective April 1, 2004, Tolland Bank, Vernon, CT, merged with The New Haven Savings Bank, New Haven, CT, under the title and charter of NewAlliance Bank.
The Prudential Savings Bank, FSB CIGNA Bank and Trust Company	04/01/04	Effective April 1, 2004, CIGNA Bank and Trust, Hartford, CT, merged with The Prudential Savings Bank, Atlanta, GA, under the new title and charter of Prudential Bank and Trust, FSB.
Fairfield County Bank Ridgefield Bank	01/01/04	Effective January 1, 2004, Ridgefield Bank, Ridgefield, CT, merged with Fairfield County Savings Bank under the title and charter of Fairfield County Bank.
Enfield Federal Savings & Loan Association, Enfield Windsor Locks community Bank, Windsor Locks	12/13/03	Effective at the opening of business December 13, 2003, Windsor Locks Community Bank, Windsor Locks, merged with Enfield Federal Savings & Loan Association, Enfield, under the charter and title of Enfield Federal Savings & Loan Association.
Webster Bank, Waterbury The North American Bank & Trust Company, Waterbury	11/07/03	Effective at the close of business November 7, 2003, The North American Bank & Trust Company, Waterbury, merged with Webster Bank, Waterbury under the charter and title of Webster Bank.
Banknorth Group, Inc., Portland, ME American Savings Bank, New Britain	02/14/03	Effective close of business February 14, 2003, American

Savings Bank, New Britain, CT, merged with Banknorth,
NA, Portland, ME, under the charter and title of Banknorth,
NA.

Banknorth Group, Inc., Portland, ME Bancorp Connecticut, Southington	09/03/02	On September 3, 2002, Banknorth Group, Inc., Portland, ME, acquired Bancorp Connecticut, Southington, CT.
American Savings Bank, New Britain American Bank of Connecticut, Waterbury	01/22/02	Effective opening of business, January 22, 2002, American Bank of Connecticut, Waterbury, CT, merged with American Savings Bank, New Britain, CT, under the charter and title of American Savings Bank.
Park West Bank & Trust Company, West Springfield, MA Cargill Bank, Putnam	09/07/01	Merger of subsidiaries of Westbank Corporation, West Springfield, MA. Effective close of business September 7, 2001, Cargill Bank, Putnam, CT, merged with Park West Bank & Trust Company, West Springfield, MA, under the charter of Park West Bank & Trust Company. The new title of the surviving bank is WestBank.
Savings Bank of Manchester, The, Manchester First Federal S & LA of East Hartford, East Hartford	09/01/01	Effective opening of business September 1, 2001, First Federal S & L A of East Hartford, East Hartford, CT, merged with The Savings Bank of Manchester, Manchester, CT, under the charter and title of The Savings Bank of Manchester.
Hudson United Bank, Mahwah, NJ First International Bank, Hartford	08/08/01	Effective opening of business August 8, 2001, Hudson United Bank, Mahwah, NJ, purchased only the deposits (not the office space) from First International Bank, Hartford, CT.
Liberty Bank, Middletown Hometown Bank, Moodus	06/30/01	Effective opening of business June 30, 2001, Hometown Bank, Moodus, CT, merged with Liberty Bank, Middletown, CT, under the charter and title of Liberty Bank.
<u>MAINE</u>		
Chittenden Corporation, Burlington, VT Ocean National Corp, Kennebunk	02/28/02	On February 28, 2002, Chittenden Corporation, Burlington, VT, acquired Ocean National Corporation, Kennebunk, ME.
Banknorth, NA, Portland Bank of New Hampshire, NA, Portland	01/01/02	Effective opening of business January 1, 2002, Bank of New Hampshire, NA, Portland, ME, merged with Banknorth, NA, Portland, ME, under the charter and title of Banknorth, NA. The transaction represents a merger of subsidiaries of Banknorth Group, Inc., Portland, ME.

Norway Savings Bank, Norway Coastal Bank, Portland	09/01/01	Effective opening of business September 1, 2001, Coastal Bank, Portland, ME, merged with Norway Savings Bank, Norway, ME, under the charter and title of Norway Savings Bank.
Gardiner Savings Institution, FSB, Gardiner Augusta Federal Savings Bank, Augusta	05/19/01	Effective opening of business, May 19, 2001, Augusta Federal Savings Bank, Augusta, ME merged with Gardiner Savings Institution FSB, Gardiner, ME, under the charter and title of Gardiner Savings Institution, FSB.
<u>MASSACHUSETTS</u>		
Banknorth, National Association Cape Cod Bank & Trust, National Association	04/30/04	Effective April 30, 2004, Cape Cod Bank & Trust, NA, Hyannis, MA, merged with Banknorth, NA, Portland, ME, under the title and charter of Banknorth, NA.
Banknorth, National Association Foxborough Savings Bank	04/30/04	Effective April 30, 2004, Foxborough Savings Bank, Foxborough, MA, merged with Banknorth, NA, Portland, ME, under the title and charter of Banknorth, NA.
Seacoast Financial Abington Bancorp, Inc.	04/29/04	Effective April 29, 2004, Abington Bancorp, Weymouth, MA, merged with Seacoast Financial, New Bedford, MA, under the title and charter of Seacoast Financial.
Bank of America Corporation FleetBoston Financial Corporation	04/01/04	Effective April 1, 2004, FleetBoston Financial, Boston, MA, merged with Bank of America, Charlotte, NC, under the title and charter of Bank of America.
South Shore Savings Bank Horizon Bank and Trust Company	02/19/04	Effective close of business February 19, 2004, Horizon Bank and Trust Company, Braintree, MA, merged with South Shore Savings Bank, Weymouth, MA, under the title and charter of South Shore Savings Bank.
Sovereign Bancorp First Essex Bank, Lawrence, MA	02/06/04	Effective close of business February 6, 2004, First Essex Bank, Lawrence, MA, merged with Sovereign Bank, Wyomissing, PA, under the title and charter of Sovereign Bank.

Boston Federal Savings Bank, Burlington		
Broadway National Bank of Chelsea, Chelsea	12/31/03	Effective at the opening of business December 31, 2003, Broadway National Bank of Chelsea, Chelsea, merges with Boston Federal Savings Bank, Burlington, under the charter and title of Boston Federal Savings Bank. The transaction represents the merger of the subsidiaries of BostonFed Bancorp, Inc, Burlington.
Citizens Bank of Massachusetts, Boston Community National Bank, Hudson	11/01/03	Effective at the opening of business November 1, 2003, Community National Bank, Hudson, merged with Citizens Bank of Massachusetts, Boston, under the charter and title of Citizens Bank of Massachusetts.
Auburndale Co-operative Bank, Newton Newton South Co-operative Bank, Newton	09/22/03	Effective at the opening of business September 22, 2003, Newton South Co-operative Bank, Newton, merged with Auburndale Co-operative Bank, Newton, under the charter of Auburndale Co-operative Bank. The new title of the bank is The Village Bank.
Citizens Bank of Massachusetts, Boston Cambridgeport Bank, Cambridge	08/01/03	Effective at the opening of business August 1, 2003, Cambridgeport Bank, Cambridge, merged with Citizens Bank of Massachusetts, Boston, under the charter and title of Citizens Bank of Massachusetts.
Compass Bank for Savings, New Bedford Bay State Federal Savings Bank, Brookline	05/31/03	Effective close of business May 31, 2003, Bay State Federal Savings Bank, Brookline, merged with Compass Bank for Savings, New Bedford, under the charter and title of Compass Bank for Savings.
Banknorth Group, Inc., Portland, ME Warren Five Cents Savings Bank, Peabody	12/31/02	Effective close of business December 31, 2002, Warren Five Cents Savings Bank, Peabody, MA, merged with Banknorth, NA, Portland, ME, under the charter and title of Banknorth, NA.
Eastern Bank, Boston Eastern Bank & Trust Company, Salem	11/22/02	Effective close of business November 22, 2002 Eastern Bank & Trust Company, Salem, MA, merged with Eastern Bank, Boston, MA, under the charter and title of Eastern Bank. The transaction represents a merger of subsidiaries of Eastern Bank Corporation, Lynn, MA.
Citizens Bank of Massachusetts, Boston Medford Savings Bank, Medford	10/15/02	Effective close of business October 15, 2002, Medford Savings Bank, Medford, MA, merged with Citizens Bank of Massachusetts, Boston, MA.

Abington Savings Bank, Abington Massachusetts Co-operative Bank, Quincy	09/13/02	Effective close of business September 13, 2002, Massachusetts Co-operative Bank, Quincy, MA, merged with Abington Savings Bank, Abington, MA, under the charter and title of Abington Savings Bank.
Banknorth Group, Inc., Portland, ME Ipswich Bancshares, Ipswich	07/27/02	On July 27, 2002, Banknorth Group, Inc., Portland, ME, acquired Ipswich Bancshares, Ipswich, MA.
Hoosac Financial Services, North Adams Williamstown Mutual Holding Company, Williamstown	05/02/02	On May 2, 2002, Hoosac Financial Services Inc, North Adams, MA, acquired Williamstown MHC, Williamstown, MA. The new name will be MountainOne Financial Partners, MHC.
Firstfed America Bancorp, Swansea People's Bancshares, Inc., New Bedford	03/01/02	On March 1, 2002, Firstfed America Bancorp, Inc., Swansea, MA, acquired People's Bancshares, Inc., New Bedford, MA.
First Federal Savings Bank of America, Swansea People's Savings Bank of Brockton, South Easton	03/01/02	Effective at the opening of business on March 1, 2002, People's Savings Bank of Brockton, South Easton, MA, merged with First Federal Savings Bank of America, Swansea, MA, under the charter and title of First Federal Savings Bank of America.
General Bank, Los Angeles, CA Liberty Bank & Trust Company, Boston, MA	03/01/02	Effective at the opening of business on March 1, 2002, Liberty Bank & Trust Company, Boston, MA, merged with General Bank, Los Angeles, CA, under the charter and title of General Bank.
Banknorth, NA, Portland, ME Andover Bank, Andover First Massachusetts Bank, NA, Worcester		
Gloucester Bank & Trust Company, Gloucester	01/01/02	Effective opening of business January 1, 2002, Andover Bank Andover, MA; First Massachusetts Bank, NA, Worcester, MA; and Gloucester Bank & Trust Company, Gloucester, MA, merged with Banknorth, NA, Portland, ME, under the charter and title of Banknorth, NA. The transaction represents a merger of subsidiaries of Banknorth Group, Inc., Portland, ME.
City Savings Bank, Pittsfield Lenox Savings Bank, Lenox	01/01/02	Effective opening of business January 1, 2002, Lenox Savings Bank, Lenox, MA, merged with City Savings Bank, Pittsfield, MA, under the charter and title of City Savings Bank. The new name will be Legacy Banks. The

transaction represents a merger of subsidiaries of Mutual
Bancorp of the Berkshires, Inc., Pittsfield, MA.

First Massachusetts Bank, NA, Worcester MetroWest Bank, Framingham	11/01/01	Effective opening of business November 1, 2001, MetroWest Bank, Framingham, MA, merged with First Massachusetts Bank, NA. Worcester, MA, under the charter and title of First Massachusetts Bank, NA. The transaction represents a merger of subsidiaries of Banknorth Group, Inc., Portland, ME.
Banknorth Group, Inc., Portland, ME Andover Bancorp, Andover	10/31/01	On October 31, 2001, Banknorth Group, Inc., Portland, ME, acquired Andover Bancorp, Inc., Andover, MA.
Danvers Savings Bank, Danvers Revere Federal S & LA, Revere	09/26/01	Effective close of business September 26, 2001, Revere Federal S & LA, Revere, MA, merged with Danvers Savings Bank, Danvers, MA, under the charter and title of Danvers Savings Bank.
Brookline Savings Bank, Brookline Lighthouse Bank, Waltham	07/17/01	Effective opening of business July 17, 2001, Lighthouse Bank, Waltham, MA, merged with Brookline Savings Bank, Brookline, MA, under the charter and title of Brookline Savings Bank.
NEW HAMPSHIRE		
Banknorth, National Association, Portland, ME First and Ocean National Bank, Seabrook	12/31/03	Effective at the close of business December 31, 2003, First and Ocean National Bank, Seabrook, merged with Banknorth, National Association, Portland, ME, under the charter and title of Banknorth, National Association.
Providian National Bank, Tilton Providian Bank, Salt Lake City, UT	12/31/03	Effective at the opening of business December 31, 2003, Providian Bank, Salt Lake City, UT, merged with Providian National Bank, Tilton, under the charter and title of Providian National Bank. The transaction represents a merger of the subsidiaries of Providian Corporation, Louisville, KY.
Chittenden Corporation, Burlington, VT Granite State Bankshares, Keene	02/28/03	On February 28, 2003, Chittenden Corporation, Burlington, VT, acquired Granite State Bankshares, Keene, and its subsidiary Granite Bank.
Passumpsic Savings Bank, St. Johnsbury, VT Passumpsic Bank, FSB, Littleton, NH	01/01/02	Effective opening of business January 1, 2002, Passumpsic Bank, FSB, Littleton, NH, merged with Passumpsic Savings Bank, St. Johnsbury, VT, under the charter and title of

RHODE ISLAND

The Washington Trust Company of Westerly, Westerly First Bank and Trust Company, Providence	04/17/02	Merger of subsidiaries of Washington Trust Bancorp Inc, effective opening of business April 17, 2002, First Bank & Trust Company, Providence, RI merged with The Washington Trust Company of Westerly, Westerly, RI under the charter and title of The Washington Trust Company of Westerly.
Washington Trust Bancorp Inc, Westerly First Financial Corp, Providence	04/16/02	On April 16, 2002, Washington Trust Bancorp Inc, Westerly, RI, acquired First Financial Corp, Providence, RI and its subsidiary First Bank and Trust Company.
<u>VERMONT</u>		
Union Bankshares, Morrisville Union Bank, Morrisville Citizens Savings Bank & Trust, St. Johnsbury	05/17/03	Effective opening of business May 17, 2003, Citizens Savings Bank & Trust Company, St. Johnsbury, merged with Union Bank, Morrisville, under the charter and title of Union Bank. The transaction represents a merger of the subsidiaries of Union Bankshares, Morrisville
Banknorth, NA, Portland, ME First Vermont Bank, NA, Brattleboro Franklin-Lamoille Bank, NA, St. Albans Howard Bank, NA, Burlington	01/01/02	Effective opening of business January 1, 2002, First Vermont Bank, NA, Brattleboro; Franklin-Lamoille Bank, NA, St. Albans; and Howard Bank, NA, Burlington, merged with Banknorth, NA, Portland, ME, under the charter and title of Banknorth, NA. The transaction represents a merger of subsidiaries of Banknorth Group, Inc., Portland, ME.

NEW ENGLAND BANK AND THRIFT HOLDING COMPANY FORMATIONS, 5/10/01-4/30/04

Name of Newly Formed Bank Holding Company	Name of Subsidiary Bank	Completion Date
CONNECTICUT		
Putnam Bancorp MHC, Inc., Putnam Southern Connecticut Bancorp, New Haven	Putnam Savings Bank, Putnam Bank of Southern Connecticut, The, New Haven	05/27/03 10/01/01
MAINE		
None.		
<u>MASSACHUSETTS</u>		
NewAlliance Bancshares, Inc. Hampden Bancorp, MHC Ponkapoag/Massapoag MHC South Shore Bancorp, MHC Siwooganock Holding Company, Inc. Clinton Financial Services, MHC, Clinton Beverly Financial, MHC, Beverly Peoples Bancorp, MHC, Holyoke Bridgewater Financial, MHC, Raynham Randolph Bancorp, Randolph South Coastal Holdings MHC, Rockland Williamstown MHC, Williamstown LSB Corporation, North Andover	NewAlliance Bank Hampden Bank The Bank of Canton South Shore Savings Bank Siwooganock Bank Clinton Savings Bank, Clinton Beverly Co-operative Bank, Beverly PeoplesBank (Peoples Savings Bank), Holyoke Bridgewater Savings Bank, Raynham Randolph Savings Bank, Randolph South Coastal Bank, Rockland Williamstown Savings Bank, Williamstown Lawrence Savings Bank, North Andover	04/01/04 03/23/04 03/19/04 02/19/04 12/31/03 11/01/03 10/24/03 10/01/03 05/06/03 11/01/02 06/06/02 05/01/02 07/01/01
Monadnock Community Bancorp, MHC	Monadnock Community Bank	04/01/04
RHODE ISLAND		
None.		
VERMONT		
None.		

None.

NEW FULL-SERVICE COMMERCIAL BANKS AND THRIFTS ESTABLISHED IN NEW ENGLAND, 5/10/01-4/30/04

Name of New Institution	Type of Institution	Comments
CONNECTICUT		
Connecticut Bank and Trust Company Connecticut River Community Bank Bank of New Canaan, The, New Canaan Bank of Southern Connecticut, The, New Haven Cigna Bank & Trust Company, FSB, Hartford	State chartered, commercial bank, Fed member State-chartered, nonmember, commercial bank State-chartered, nonmember, commercial bank State-chartered, nonmember, commercial bank Federally chartered savings bank	03/12/04 11/18/02 04/22/02 10/01/01 07/25/01
MAINE		
Rivergreen Bank	State-chartered, nonmember, commercial bank	03/13/03
MASSACHUSETTS		
Leader Bank, Arlington Commonwealth National Bank, Worcester	Full service, nationally chartered, member bank Full service, independent, member bank	05/08/02 11/19/01
NEW HAMPSHIRE		
None.		
RHODE ISLAND		
Independence Bank, East Greenwich Freedom National Bank, Greenville Union Federal Savings Bank, North Providence	State-chartered, nonmember, commercial bank Nationally chartered member bank Federally chartered savings bank	03/25/03 11/29/01 11/12/01
VERMONT		

NAME AND CHARTER CHANGES OF NEW ENGLAND BANKS, THRIFTS, AND BANK AND THRIFT HOLDING COMPANIES, 5/10/01-4/30/04

Former Name of Institution Former charter, if changed	New Name of Institution, if changed New charter, if changed	Effective Date
CONNECTICUT		
The New Haven Savings Bank federal charter, stock ownership	NewAlliance Bank state charter, stock ownership	04/01/04
airfield County Savings Bank	Fairfield County Bank	01/01/04
Vestport National Bank, Westport	Connecticut Community Bank, National Association	12/01/03
laugatuck Valley Savings and Loan Association Mutual S&L Association	Naugatuck Valley Savings and Loan, S.B. Mutual savings bank	01/27/03
Vindsor Locks S & L Association, Inc., Windsor Locks State-chartered mutual S & L Association	Windsor Locks Community Bank, FSL, Windsor Locks Federally chartered mutual S & L Association	04/01/02
astern Savings and Loan, Norwich State-chartered mutual S&L Association	Eastern Federal Bank Federally chartered mutual savings bank	01/02/02
irst International Bank, Hartford State-chartered depository bank	State-chartered, non-depository, uninsured bank	08/08/01
<u>IAINE</u>		
eoples Heritage Bank, NA	Banknorth, NA	01/01/02
cean National Bank of Kennebunk, The, Kennebunk	Ocean National Bank	09/01/01
IASSACHUSETTS		
Vebster Bank federal charter, stock, savings bank	Webster Bank National Association	04/21/04
ampden Savings Bank	Hampden Bank	04/01/04
ne Canton Institution for Savings	The Bank of Canton	03/19/04

	10/29/03
U.S. Trust Company of Boston, Boston Boston Trust & Investment Management Company	
Boston Safe & Deposit Trust Co., Boston Mellon Trust of New England, N.A. State chartered member bank Nationally chartered member bank 0	09/15/03
Brookline Savings Bank, Brookline Brookline Brookline Bank	01/17/03
Easton Co-Operative Bank, North Easton Bank of Easton, A Cooperative Bank	07/15/02
Brookline Savings Bank, Brookline State-chartered savings bank Federally chartered savings bank 0	07/17/01

NEW HAMPSHIRE

None.

RHODE ISLAND

None.

VERMONT

None.

NEW ENGLAND BANK AND THRIFT FAILURES AND CLOSINGS, 5/10/01 – 4/30/04

Name of Institution	Type of Institution	Comments
CONNECTICUT		
The Hartford Bank, Hartford	Savings Bank	Effective opening of business July, 22, 2002, The Hartford Bank, Hartford, CT, voluntarily liquidated.
Connecticut Bank of Commerce, Stamford	Commercial Bank	Effective June 26, 2002, Connecticut Bank of Commerce was placed in receivership of the FDIC. Hudson United Bank, Mahwah, NJ, purchased certain assets and assumed the insured deposits.
MAINE		deposits.
None.		
MASSACHUSETTS		
None.		
NEW HAMPSHIRE		
None.		
RHODE ISLAND		
None.		
VERMONT		
None.		

III. NEW ENGLAND DEPOSITORY INSTITUTIONS

New England Banking Table

Commercial Banking and Thrift Organizations Operating In New England Deposit Data as of 6/30/04 -- Mergers and Acquisitions through 6/30/04

Rank	<u>Institution</u>	<u>City</u>	State	<u>Deposits</u>	<u>Percent</u>
1	BANK OF AMERICA CORPORATION	CHARLOTTE	NC	\$63,159.94	19.64
	Fleet National Bank	Providence	RI	\$63,078.46	
	Fleet Bank (RI), Nationa	Providence	RI	\$80.44	
	Fleet Maine, National As	South Portland	ME	\$1.05	
2	ROYAL BANK OF SCOTLAND GROUP PLC, THE	EDINBURGH		\$40,022.85	12.45
	Citizens Bank of Massach	Boston	MA	\$22,224.16	
	Cambridge Trust Company	Cambridge	MA	\$652.45	
	Boston Trust & Investmen	Boston	MA	\$1.50	
	Citizens Bank of Rhode I Citizens Bank New Hampsh	Providence Manchester	RI NH	\$8,246.05 \$5,942.81	
	Citizens Bank New Hampsh Citizens Bank of Connect	New London	CT	\$2,955.89	
3	BANKNORTH GROUP, INC.	PORTLAND	ME	\$18,432.59	5.73
	BankNorth, National Asso	Portland	ME	\$18,432.59	
4	STATE STREET CORPORATION	BOSTON	MA	\$14,881.96	4.63
	State Street Bank and Tr	Boston	MA	\$14,881.96	
5	SOVEREIGN BANCORP, INC.	WYOMISSING	PA	\$14,028.20	4.36
	Sovereign Bank	Wyomissing	PA	\$1,564.42	
	Sovereign Bank Sovereign Bank	Wyomissing Wyomissing	PA PA	\$9,640.17 \$950.40	
	Sovereign Bank	Wyomissing	PA	\$1,873.20	
6	WEBSTER FINANCIAL CORPORATION	WATERBURY	CT	\$10,588.69	3.29
v	Webster Bank, National A	Waterbury	CT	\$10,588.69	3.23
7	PROVIDIAN NATIONAL BANK	TILTON	NH	\$9,117.57	2.84
8	PEOPLE'S MUTUAL HOLDINGS	BRIDGEPORT	CT	\$8,955.71	2.79
	People's Bank	Bridgeport	CT	\$8,955.71	
9	MELLON FINANCIAL CORPORATION	PITTSBURGH	PA	\$6,658.04	2.07
	Mellon Trust of New Engl	Boston	MA	\$6,658.04	
10	WACHOVIA CORPORATION	CHARLOTTE	NC	\$5,758.23	1.79
	Wachovia Bank, National	Charlotte	NC	\$5,758.23	
11	INVESTORS FINANCIAL SERVICES CORP.	BOSTON	MA	\$5,017.92	1.56
	Investors Bank & Trust C	Boston	MA	\$5,017.92	
12	CHITTENDEN CORPORATION	BURLINGTON	VT	\$4,996.31	1.55
	Chittenden Trust Company	Burlington	VT	\$2,551.16	
	Ocean National Bank The Bank of Western Mass	Kennebunk Springfield	ME MA	\$1,243.16 \$496.30	
	Flagship Bank and Trust	Worcester	MA	\$446.64	
	Maine Bank & Trust Compa	Portland	ME	\$259.05	
13	NEWALLIANCE BANCSHARES, INC.	NEW HAVEN	CT	\$4,124.80	1.28
	NewAlliance Bank	New Haven	CT	\$4,124.80	
14	EASTERN BANK CORPORATION	BOSTON	MA	\$3,781.07	1.18
	Eastern Bank	Boston	MA	\$3,781.07	
15	SEACOAST FINANCIAL SERVICES CORPORATION	NEW BEDFORD	MA	\$3,673.90	1.14
	Compass Bank for Savings Nantucket Bank	New Bedford Nantucket	MA MA	\$3,326.71 \$347.18	
16	MIDDLESEX SAVINGS BANK	NATICK	MA	\$2,732.52	0.85
17	J.P. MORGAN CHASE & CO.	NEW YORK	NY	\$2,630.09	0.82
	J. P. Morgan Trust Compa	Los Angeles	CA	\$0.00	
	JPMorgan Chase Bank	New York City	NY	\$2,630.09	
18	KEYCORP	CLEVELAND	ОН	\$2,402.24	0.75
	Keybank National Associa	Cleveland	ОН	\$2,402.24	
19	INDEPENDENT BANK CORP.	ROCKLAND	MA	\$1,999.57	0.62
	Rockland Trust Company	Rockland	MA	\$1,999.57	
20	LIBERTY BANK	MIDDLETOWN	CT	\$1,794.21	0.56
21	CAMBRIDGE FINANCIAL GROUP, INC.	CAMBRIDGE	MA	\$1,644.55	0.51
21	CAMBAIDGE FINANCIAL GROUP, INC.	35	mA	Y1,011.33	0.51

Commercial Banking and Thrift Organizations Operating In New England Deposit Data as of 6/30/04 -- Mergers and Acquisitions through 6/30/04

	Deposit Data as of 0/20/01		_		_
<u>Rank</u>	<u>Institution</u>	<u>City</u>	<u>State</u>	<u>Deposits</u>	Percent
	Cambridge Savings Bank	Cambridge	MA	\$1,644.55	
22	HUDSON UNITED BANCORP	МАНЖАН	NJ	\$1,615.58	0.50
	Hudson United Bank	Mahwah	NJ	\$1,615.58	
23	CHARTER ONE FINANCIAL, INC.	CLEVELAND	OH	\$1,384.84	0.43
	Charter One Bank, Nation	Cleveland	OH	\$1,384.84	
24	BOSTON PRIVATE FINANCIAL HOLDINGS, INC.	BOSTON	MA	\$1,371.20	0.43
	Boston Private Bank & Tr	Boston	MA	\$1,371.20	
25	WASHINGTON TRUST BANCORP, INC.	WESTERLY	RI	\$1,343.57	0.42
	The Washington Trust Com	Westerly	RI	\$1,343.57	
26	BANGOR SAVINGS BANK	BANGOR	ME	\$1,273.14	0.40
27	CENTURY BANCORP, INC.	MEDFORD	MA	\$1,268.16	0.39
	Century Bank and Trust C	Somerville	MA	\$1,268.16	
28	SALEM FIVE CENTS SAVINGS BANK	SALEM	MA	\$1,219.42	0.38
29	BOSTONFED BANCORP, INC.	BURLINGTON	MA	\$1,212.77	0.38
	Boston Federal Savings B	Burlington	MA	\$1,212.77	
30	THE CAPE COD FIVE CENTS SAVINGS BANK	HARWICH PORT	MA	\$1,150.95	0.36
31	PLYMOUTH BANCORP, INC.	WAREHAM	MA	\$1,054.86	0.33
	Plymouth Savings Bank	Wareham	MA	\$1,054.86	
32	METLIFE, INC.	NEW YORK	NY	\$1,022.04	0.32
	Metlife Bank, National A	Bridgewater	NJ	\$1,022.04	
33	CITIGROUP INC.	NEW YORK	NY	\$1,009.88	0.31
	Citibank, Federal Saving	Reston	VA	\$1,009.88	
34	CAMDEN NATIONAL CORPORATION	CAMDEN	ME	\$970.73	0.30
	The Camden National Bank UnitedKingfield Bank	Camden Bangor	ME ME	\$683.95 \$286.78	
35	WATERTOWN SAVINGS BANK	WATERTOWN	MA	\$934.28	0.29
36	UNION SAVINGS BANK	DANBURY	CT	\$932.20	0.29
37	FAIRFIELD COUNTY BANK CORP.	RIDGEFIELD	CT	\$890.18	0.28
38	BANCORP RHODE ISLAND, INC.	PROVIDENCE	RI	\$888.24	0.28
	Bank Rhode Island	Providence	RI	\$888.24	
39	MASSBANK CORP.	READING	MA	\$865.65	0.27
	MassBank	Reading	MA	\$865.65	
40	BERKSHIRE HILLS BANCORP	PITTSFIELD	MA	\$854.90	0.27
	Berkshire Bank	Pittsfield	MA	\$854.90	
41	MERCHANTS BANCSHARES INC.	BURLINGTON	VT	\$818.04	0.25
	The Merchants Bank	Burlington	VT	\$818.04	
42	CAPITAL CROSSING BANK	BOSTON	MA	\$798.58	0.25
43	DEDHAM INSTITUTION FOR SAVINGS	DEDHAM	MA	\$762.31	0.24
44	DANVERS BANCORP, INC.	DANVERS	MA	\$755.71	0.24
	Danvers Savings Bank	Danvers	MA	\$755.71	
45	ENTERPRISE BANCORP, INC.	LOWELL	MA	\$736.01	0.23
	Enterprise Bank and Trus	Lowell	MA	\$736.01	
46	BROOKLINE BANCORP, MHC	BROOKLINE	MA	\$732.88	0.23
	Brookline Bank	Brookline	MA	\$732.88	
47	FIRST COUNTY BANK	STAMFORD	CT	\$731.81	0.23
48	BANK OF NEWPORT	NEWPORT	RI	\$676.23	0.21

36

Rank	Institution	City	State	Deposits	Percent
49	COUNTRY BANK FOR SAVINGS	WARE	MA	\$673.96	0.21
50	BEACON BANCORP Bristol County Savings B	TAUNTON Taunton	MA MA	\$659.17 \$640.95	0.21
	Bristol County Savings B	Taunton	MA	\$18.22	
51	MERIDIAN FINANCIAL SERVICES, INC	EAST BOSTON	MA	\$649.31	0.20
	East Boston Savings Bank	Boston	MA	\$649.31	
52	HYDE PARK SAVINGS BANK	BOSTON	MA	\$647.96	0.20
53	CHARTER OAK COMMUNITY BANK CORP.	ROCKVILLE	CT	\$631.93	0.20
	Rockville Bank	Vernon Rockville	CT	\$631.93	
54	SOUTH SHORE BANCORP MHC	SOUTH WEYMOUTH	MA	\$629.11	0.20
	South Shore Savings Bank	Weymouth	MA	\$629.11	
55	FARMINGTON SAVINGS BANK	FARMINGTON	CT	\$626.45	0.19
56	WESTFIELD MUTUAL HOLDING COMPANY	WESTFIELD	MA	\$620.97	0.19
	Westfield Bank	Westfield	MA	\$620.97	
57	LSB FINANCIAL	LACONIA	NH	\$607.65	0.19
	Laconia Savings Bank	Laconia	NH	\$607.65	
58	UNITED BANK	WEST SPRINGFIELD	MA	\$604.12	0.19
59	BANK OF NEW YORK COMPANY, INC., THE	NEW YORK	NY	\$602.14	0.19
	The Bank of New York	New York City	NY	\$602.14	
60	FLORENCE SAVINGS BANK	FLORENCE	MA	\$594.37	0.18
61	NEWMIL BANCORP, INC.	NEW MILFORD	CT	\$586.92	0.18
	NewMil Bank	New Milford	CT	\$586.92	
62	WESTBANK CORPORATION	WEST SPRINGFIELD	MA	\$584.53	0.18
	Westbank	West Springfield	MA	\$584.53	
63	PEOPLESBANCORP, MHC	HOLYOKE	MA	\$584.50	0.18
	PeoplesBank	Holyoke	MA	\$584.50	
64	THE LOWELL FIVE CENT SAVINGS BANK	LOWELL	MA	\$583.52	0.18
65	UFS BANCORP	WHITINSVILLE	MA	\$582.37	0.18
	UniBank for Savings	Whitinsville	MA	\$582.37	
66	COMMERCE BANCSHARES CORP.	WORCESTER	MA	\$578.76	0.18
	Commerce Bank & Trust Co	Worcester	MA	\$578.76	
67	CENTREVILLE SAVINGS BANK	WEST WARWICK	RI	\$546.95	0.17
68	EAST CAMBRIDGE SAVINGS BANK	CAMBRIDGE	MA	\$543.16	0.17
69	MASCOMA MUTUAL HOLDING COMPANY	LEBANON	NH	\$541.41	0.17
	Mascoma Savings Bank	Lebanon	NH	\$363.86	
	Mascoma Savings Bank	Lebanon	NH	\$177.55	
70	THE CHELSEA GROTON SAVINGS BANK	NORWICH	CT	\$540.77	0.17
71	KENNEBUNK SAVINGS BANK	KENNEBUNK	ME	\$533.20	0.17
72	THE TORRINGTON SAVINGS BANK	TORRINGTON	CT	\$530.63	0.17
73	NORWAY BANCORP, MHC	NORWAY	ME	\$515.09	0.16
	Norway Savings Bank	Norway	ME	\$515.09	
74	NAUGATUCK SAVINGS BANK	NAUGATUCK	CT	\$496.27	0.15
75	EASTHAMPTON SAVINGS BANK	EASTHAMPTON	MA	\$490.27	0.15
76	NORTHWAY FINANCIAL, INC.	BERLIN	NH	\$479.25	0.15

Rank	<u>Institution</u>	<u>City</u>	State	Deposits	Percent
	The Berlin City Bank	Berlin	NH	\$297.32	
	The Pemigewasset Nationa	Plymouth	NH	\$181.93	
77	NEWTOWN SAVINGS BANK	NEWTOWN	CT	\$472.13	0.15
78	WAINWRIGHT BANK & TRUST COMPANY	BOSTON	MA	\$464.97	0.14
79	GARDINER SAVINGS INSTITUTION, FSB	GARDINER	ME	\$462.48	0.14
80	NEW HAMPSHIRE THRIFT BANCSHARES	NEWPORT	NH	\$458.18	0.14
	Lake Sunapee Bank, FSB	Newport	NH	\$458.18	
81	WORONOCO BANCORP, INC.	WESTFIELD	MA	\$456.09	0.14
	Woronoco Savings Bank	Westfield	MA	\$456.09	
82	PONKAPOAG BANCORP, MHC	CANTON	MA	\$453.48	0.14
	The Bank of Canton	Canton	MA	\$453.48	
83	SI BANCORP, INC.	WILLIMANTIC	CT	\$444.65	0.14
	Savings Institute	Willimantic	CT	\$444.65	
84	MUTUAL BANCORP OF THE BERKSHIRES, INC.	PITTSFIELD	MA	\$439.48	0.14
	Legacy Banks	Pittsfield	MA	\$439.48	
85	THE VILLAGE BANK	AUBURNDALE	MA	\$430.83	0.13
86	NARRAGANSETT FINANCIAL CORP	FALL RIVER	MA	\$416.72	0.13
	Citizens-Union Savings B	Fall River	MA	\$416.72	
87	SLADE'S FERRY BANCORP	SOMERSET	MA	\$413.22	0.13
	Slade's Ferry Trust Comp	Somerset	MA	\$413.22	
88	BENJAMIN FRANKLIN BANCORP, MHC	FRANKLIN	MA	\$412.72	0.13
	Benjamin Franklin Saving	Franklin	MA	\$412.72	
89	ASSABET VALLEY BANCORP	HUDSON	MA	\$402.07	0.13
	Hudson Savings Bank	Hudson	MA	\$402.07	
90	FALL RIVER FIVE CENTS SAVINGS BANK	FALL RIVER	MA	\$393.98	0.12
91	FIRST NATIONAL LINCOLN CORPORATION	DAMARISCOTTA	ME	\$387.73	0.12
	The First National Bank	Damariscotta	ME	\$387.73	
92	NORTHEAST BANCORP	AUBURN	ME	\$385.42	0.12
	Northeast Bank, F.S.B.	Auburn	ME	\$385.42	
93	SACO & BIDDEFORD SAVINGS INSTITUTION	SACO	ME	\$385.24	0.12
94	MANULIFE FINANCIAL CORPORATION	TORONTO		\$382.02	0.12
	First Signature Bank and	Portsmouth	NH	\$382.02	
95	EAGLE BANK	EVERETT	MA	\$378.99	0.12
96	NORTHFIELD MHC	NORTHFIELD	VT	\$378.07	0.12
	Northfield Savings Bank	Northfield	VT	\$378.07	
97	GREENFIELD SAVINGS BANK	GREENFIELD	MA	\$377.91	0.12
98	BAR HARBOR BANKSHARES	BAR HARBOR	ME	\$376.88	0.12
	Bar Harbor Banking and T	Bar Harbor	ME	\$376.88	
99	SAVINGS BANK OF DANBURY	DANBURY	CT	\$372.42	0.12
100	WINCHESTER SAVINGS BANK	WINCHESTER	MA	\$370.79	0.12
101	COMMUNITY BANK AND TRUST COMPANY	WOLFEBORO	NH	\$369.17	0.11
102	NORTH FORK BANCORPORATION, INC.	MELVILLE	NY	\$368.05	0.11
	Superior Savings of New	Branford	CT	\$368.05	
103	NORTH EASTON SAVINGS BANK	NORTH EASTON	MA	\$360.88	0.11
104	CHARLES SCHWAB CORPORATION, THE	SAN FRANKSISCO	CA	\$352.92	0.11

Rank	<u>Institution</u>	<u>City</u>	<u>State</u>	<u>Deposits</u>	Percent
	U.S. Trust Company, Nati	Greenwich	CT	\$352.92	
105	KENNEBEC SAVINGS BANK	AUGUSTA	ME	\$352.92	0.11
106	THOMASTON SAVINGS BANK	THOMASTON	CT	\$352.89	0.11
107	MYSTIC FINANCIAL, INC.	MEDFORD	MA	\$352.56	0.11
	Medford Co-operative Ban	Medford	MA	\$352.56	
108	INSTITUTION FOR SAVINGS IN NEWBURYPORT A	NEWBURYPORT	MA	\$342.19	0.11
109	THE SAVINGS BANK	WAKEFIELD	МА	\$340.56	0.11
110	MACHIAS BANCORP, MHC	MACHIAS	ME	\$338.51	0.11
	Machias Savings Bank	Machias	ME	\$338.51	
111	GORHAM SAVINGS BANK	GORHAM	ME	\$338.23	0.11
112	MEREDITH VILLAGE SAVINGS BANK	MEREDITH	NH	\$337.89	0.11
113	PENTUCKET BANK	HAVERHILL	MA	\$336.64	0.10
114	HINGHAM INSTITUTION FOR SAVINGS	HINGHAM	MA	\$332.44	0.10
115	CONNECTICUT MUTUAL HOLDING COMPANY	WINSTED	CT	\$331.12	0.10
	Northwest Community Bank	Winsted	CT	\$201.56	
	Litchfield Bancorp	Litchfield	CT	\$129.57	
116	THE DIME SAVINGS BANK OF NORWICH	NORWICH	CT	\$330.33	0.10
117	NEWBURYPORT FIVE CENTS SAVINGS BANK	NEWBURYPORT	MA	\$330.33	0.10
118	THE GUILFORD SAVINGS BANK	GUILFORD	CT	\$327.70	0.10
119	WEBSTER FIVE CENTS SAVINGS BANK	WEBSTER	MA	\$320.27	0.10
120	HAMPDEN BANCORP, MHC	SPRINGFIELD	MA	\$317.34	0.10
	Hampden Bank	Springfield	MA	\$317.34	
121	FIRST LITCHFIELD FINANCIAL CORPORATION	LITCHFIELD	CT	\$316.02	0.10
	The First National Bank	Litchfield	CT	\$316.02	
122	CENTRAL BANCORP, INC.	SOMERVILLE	MA	\$315.66	0.10
	Central Co-operative Ban	Somerville	MA	\$315.66	
123	ANDROSCOGGIN BANCORP, MHC	LEWISTON	ME	\$315.03	0.10
	Androscoggin Savings Ban	Lewiston	ME	\$315.03	
124	CAPE COD CO-OPERATIVE BANK	YARMOUTH PORT	MA	\$314.22	0.10
125	BEVERLY NATIONAL CORPORATION	BEVERLY	MA	\$312.94	0.10
	The Beverly National Ban	Beverly	MA	\$312.94	
126	MOUNTAINONE FINANCIAL PARTNERS, MHC	NORTH ADAMS	MA	\$312.52	0.10
	Hoosac Bank Williamstown Savings Ban	North Adams Williamstown	MA MA	\$191.23 \$121.28	
127	SOUTHERN NEW HAMPSHIRE BANK AND TRU	SALEM	NH	\$312.30	0.10
128	WINCHESTER CO-OPERATIVE BANK	WINCHESTER	MA	\$308.61	0.10
129	PATRIOT NATIONAL BANCORP, INC.	STAMFORD	CT	\$305.81	0.10
	Patriot National Bank	Stamford	CT	\$305.81	
130	MILFORD FEDERAL SAVINGS AND LOAN ASSOCIA	MILFORD	MA	\$304.91	0.09
131	NORTH SHORE BANCORP	PEABODY	MA	\$302.73	0.09
	North Shore Bank, a Co-o	Peabody	MA	\$302.73	
132	SKOWHEGAN SAVINGS BANK	SKOWHEGAN	ME	\$300.68	0.09
		39			

<u>Rank</u>	<u>Institution</u>	<u>City</u>	<u>State</u>	<u>Deposits</u>	Percent
133	RANDOLPH BANCORP	STOUGHTON	MA	\$300.47	0.09
	Randolph Savings Bank	Randolph	MA	\$300.47	
134	BELMONT SAVINGS BANK	BELMONT	MA	\$297.54	0.09
135	LSB CORPORATION	NORTH ANDOVER	MA	\$291.24	0.09
	Lawrence Savings Bank	North Andover	MA	\$290.57	
	Lawrence Savings Bank	North Andover	MA	\$0.67	
136	UNION BANKSHARES, INC.	MORRISVILLE	VT	\$288.28	0.09
	Union Bank	Morrisville	VT	\$288.28	
137	MERRILL MERCHANTS BANCSHARES, INC.	BANGOR	ME	\$287.66	0.09
	Merrill Merchants Bank	Bangor	ME	\$287.66	
138	PASSUMPSIC BANCORP	SAINT JOHNSBURY	VT	\$287.63	0.09
	Passumpsic Savings Bank	St. Johnsbury	VT	\$18.58	
	Passumpsic Savings Bank	St. Johnsbury	VT	\$269.04	
139	MASSACHUSETTS STATE CARPENTERS	BOSTON	MA	\$287.52	0.09
	First Trade Union Bank First Trade Union Bank	Boston Boston	MA MA	\$277.09 \$10.44	
140	CHICOPEE SAVINGS BANK	CHICOPEE	MA	\$284.91	0.09
141	UNION BANKSHARES COMPANY	ELLSWORTH	ME ME	\$284.67	0.09
	Union Trust Company	Ellsworth		\$284.67	
142	NORWOOD CO-OPERATIVE BANK	NORWOOD	MA	\$284.24	0.09
143	MIDDLESEX FEDERAL SAVINGS AND LOAN ASSOC	SOMERVILLE	MA	\$279.64	0.09
144	BATH SAVINGS INSTITUTION	ВАТН	ME	\$274.75	0.09
145	THE NEEDHAM CO-OPERATIVE BANK	NEEDHAM	MA	\$274.48	0.09
146	CLINTON FINANCIAL SERVICES, MHC	CLINTON	MA	\$274.24	0.09
	Clinton Savings Bank	Clinton	MA	\$274.24	
147	SOUTHBRIDGE SAVINGS BANK	SOUTHBRIDGE	MA	\$269.02	0.08
148	NORTHERN BANCORP, INC.	WOBURN	MA	\$267.19	0.08
	Northern Bank & Trust Co	Woburn	MA	\$267.19	
149	CAPE ANN SAVINGS BANK	GLOUCESTER	MA	\$262.68	0.08
150	MT. WASHINGTON CO-OPERATIVE BANK	SOUTH BOSTON	MA	\$261.99	0.08
151	THE MILFORD BANK	MILFORD	CT	\$256.63	0.08
152	FACTORY POINT BANCORP, INC.	MANCHESTER CENTER	VT	\$255.89	0.08
	The Factory Point Nation	Manchester Cente	VT	\$255.89	
153	MERRIMACK COUNTY SAVINGS BANK	CONCORD	NH	\$253.54	0.08
154	COMMUNITY BANCORP.	DERBY	VT	\$253.05	0.08
	Community National Bank	Derby	VT	\$253.05	
155	STONEHAMBANK, A CO-OPERATIVE BANK	STONEHAM	MA	\$251.60	0.08
156	FIRST IPSWICH BANCORP	IPSWICH	MA	\$248.55	0.08
	The First National Bank	Ipswich	MA	\$248.55	
157	MNB BANCORP	MILFORD	MA	\$245.73	0.08
	The Milford National Ban	Milford	MA	\$245.73	
158	STONEHAM SAVINGS BANK	STONEHAM	MA	\$244.20	0.08
159	SERVICE BANCORP, MHC	MEDWAY	MA	\$243.04	0.08
	Strata Bank	Medway	MA	\$243.04	

Rank	<u>Institution</u>	<u>City</u>	State	Deposits	Percent
160	FITCHBURG SAVINGS BANK, FSB	FITCHBURG	MA	\$237.38	0.07
161	CLAREMONT SAVINGS BANK	CLAREMONT	NH	\$237.25	0.07
162	SAVERS CO-OPERATIVE BANK	SOUTHBRIDGE	MA	\$236.69	0.07
163	NORTH MIDDLESEX SAVINGS BANK	AYER	MA	\$234.22	0.07
164	MARLBOROUGH SAVINGS BANK	MARLBOROUGH	MA	\$233.46	0.07
165	FRAMINGHAM CO-OPERATIVE BANK	FRAMINGHAM	MA	\$232.13	0.07
166	WALPOLE CO-OPERATIVE BANK	WALPOLE	MA	\$231.64	0.07
167	KATAHDIN BANKSHARES CORPORATION	PATTEN	ME	\$231.27	0.07
	Katahdin Trust Company	Patten	ME	\$231.27	
168	PEOPLES FEDERAL SAVINGS BANK	BOSTON	MA	\$226.78	0.07
169	FIDELITY CO-OPERATIVE BANK	FITCHBURG	MA	\$226.41	0.07
170	ATHOL SAVINGS BANK	ATHOL	MA	\$224.36	0.07
171	CAMPELLO BANCORP	BROCKTON	MA	\$224.16	0.07
	The Community Bank, A Ma	Brockton	MA	\$224.16	
172	DUKES COUNTY SAVINGS BANK	EDGARTOWN	MA	\$221.28	0.07
173	HERITAGE CO-OPERATIVE BANK	SALEM	MA	\$221.03	0.07
174	SALISBURY BANCORP, INC.	LAKEVILLE	CT	\$219.77	0.07
	Salisbury Bank and Trust	Lakeville	CT	\$219.77	
175	LEDYARD NATIONAL BANK	NORWICH	VT	\$219.22	0.07
176	SPENCER SAVINGS BANK	SPENCER	MA	\$217.59	0.07
177	FSB BANCORP, MHC	FARMINGTON	ME	\$216.82	0.07
	Franklin Savings Bank	Farmington	ME	\$216.82	
178	WESTBOROUGH BANCORP, M.H.C.	WESTBOROUGH	MA	\$215.02	0.07
	Westborough Savings Bank	Westborough	MA	\$215.02	
179	BAY STATE SAVINGS BANK	WORCESTER	MA	\$214.78	0.07
180	NORTHMARK BANK	NORTH ANDOVER	MA	\$214.72	0.07
181	ASSOCIATED COMMUNITY BANCORP, INC.	GREENWICH	CT	\$213.85	0.07
	Connecticut Community Ba	Westport	CT	\$213.85	
182	BRIDGEWATER FINANCIAL, MHC	RAYNHAM	MA	\$213.37	0.07
	Bridgewater Savings Bank	Raynham	MA	\$213.37	
183	GUARANTY BANCORP, INC.	WOODSVILLE	NH	\$213.04	0.07
104	Woodsville Guaranty Savi	Woodsville	NH	\$213.04	0.05
184	THE COOPERATIVE BANK	BOSTON	MA	\$209.35	0.07
185	SAVINGS BANK OF WALPOLE	WALPOLE	NH	\$206.69	0.06
186	PROVIDENT BANCORP	AMESBURY	MA	\$205.55	0.06
	The Provident Bank	Amesbury	MA	\$205.55	
187	PUTNAM BANCORP MHC, INC.	PUTNAM	CT	\$204.30	0.06
	Putnam Savings Bank	Putnam	CT	\$204.30	
188	SANFORD INSTITUTION FOR SAVINGS	SANFORD	ME	\$202.66	0.06
189	NAUGATUCK VALLEY SAVINGS AND LOAN, S.B.	NAUGATUCK	CT	\$202.42	0.06
190	SEAMEN'S BANK	PROVINCETOWN	MA	\$201.04	0.06

Rank	<u>Institution</u>	City	<u>State</u>	Deposits	Percent
191	CHART BANK, A COOPERATIVE BANK	WALTHAM	MA	\$200.36	0.06
192	MANSFIELD CO-OPERATIVE BANK	MANSFIELD	MA	\$199.94	0.06
193	BERKSHIRE FINANCIAL SERVICES, INC.	LEE	MA	\$197.10	0.06
	Freedom National Bank Lee Bank	Greenville Lee	RI MA	\$38.08 \$159.02	
194	CORNERSTONE BANCORP, INC.	STAMFORD	CT	\$196.54	0.06
	Cornerstone Bank	Stamford	CT	\$196.54	
195	HOME LOAN FINANCIAL CORP.	WARWICK	RI	\$194.57	0.06
	Home Loan and Investment	Warwick	RI	\$194.57	
196	WINDSOR FEDERAL, MHC	WINDSOR	CT	\$193.08	0.06
	Windsor Federal Savings	Windsor	CT	\$193.08	
197	COLONIAL FEDERAL SAVINGS BANK	QUINCY	MA	\$192.80	0.06
198	CONNECTICUT RIVER BANCORP, INC.	CHARLESTOWN	NH	\$191.79	0.06
	Connecticut River Bank,	Springfield	VT	\$191.79	
199	WINTER HILL FEDERAL SAVINGS BANK	SOMERVILLE	MA	\$189.02	0.06
200	FEDERAL SAVINGS BANK	DOVER	NH	\$186.66	0.06
201	FRANKLIN SAVINGS BANK	FRANKLIN	NH	\$186.34	0.06
202	FNB BANKSHARES	BAR HARBOR	ME	\$185.93	0.06
	The First National Bank	Bar Harbor	ME	\$185.93	
203	GRAND BANK CORPORATION	MARBLEHEAD	MA	\$185.86	0.06
	The National Grand Bank	Marblehead	MA	\$185.86	
204	READING CO-OPERATIVE BANK	READING	MA	\$183.75	0.06
205	EVERETT CO-OPERATIVE BANK	EVERETT	MA	\$183.19	0.06
206	JEWETT CITY SAVINGS BANK	JEWETT CITY	CT	\$180.31	0.06
207	THE SIMSBURY BANK & TRUST COMPANY	SIMSBURY	CT	\$179.68	0.06
208	GREENFIELD CO-OPERATIVE BANK	GREENFIELD	MA	\$178.10	0.06
209	MECHANICS' SAVINGS BANK	AUBURN	ME	\$176.45	0.05
210	MAYFLOWER CO-OPERATIVE BANK	MIDDLEBORO	MA	\$175.90	0.05
211	SOUTH COASTAL HOLDINGS MHC, INC	ROCKLAND	MA	\$174.85	0.05
	South Coastal Bank	Rockland	MA	\$174.85	
212	PEOPLES TRUST COMPANY OF ST. ALBANS	SAINT ALBANS	VT	\$174.74	0.05
213	NEW ENGLAND BANCSHARES	ENFIELD	CT	\$172.24	0.05
	Enfield Federal Savings	Enfield	CT	\$172.24	
214	PRUDENTIAL FINANCIAL	NEWARK	NJ	\$172.08	0.05
	Prudential Bank & Trust,	Hartford	CT	\$172.08	
215	SCITUATE FEDERAL SAVINGS BANK	SCITUATE	MA	\$171.58	0.05
216	THE PITTSFIELD CO-OPERATIVE BANK	PITTSFIELD	MA	\$171.51	0.05
217	ESSEX SAVINGS BANK	ESSEX	CT	\$169.65	0.05
218	BIDDEFORD SAVINGS BANK	BIDDEFORD	ME	\$169.45	0.05
219	THE BRAINTREE CO-OPERATIVE BANK	BRAINTREE	MA	\$168.63	0.05
220	FIRST CITY BANK	NEW BRITAIN	CT	\$168.28	0.05
221	CENTRIX BANK & TRUST	BEDFORD 42	NH	\$160.87	0.05

Rank	<u>Institution</u>	City	<u>State</u>	Deposits	Percent
222	SUGAR RIVER SAVINGS BANK	NEWPORT	NH	\$158.02	0.05
223	NATICK FEDERAL SAVINGS BANK	NATICK	MA	\$157.36	0.05
224	SOUTH ADAMS SAVINGS BANK	ADAMS	MA	\$155.96	0.05
225	CITIZENS NATIONAL BANCORP, INC.	PUTNAM	CT	\$153.45	0.05
	The Citizens National Ba	Putnam	CT	\$153.45	
226	MIDDLEBURY NATIONAL CORPORATION	MIDDLEBURY	VT	\$152.18	0.05
	The National Bank of Mid	Middlebury	VT	\$152.18	
227	SARGENT INVESTORS INC.	CRANSTON	RI	\$151.83	0.05
	Domestic Bank Domestic Bank	Cranston Cranston	RI RI	\$1.55	
000				\$150.28	0.05
228	THE FIRST NATIONAL BANK OF SUFFIELD	SUFFIELD	CT	\$150.51	0.05
229	STAFFORD SAVINGS BANK	STAFFORD SPRINGS	CT	\$146.45	0.05
230	PISCATAQUA SAVINGS BANK	PORTSMOUTH	NH	\$143.38	0.04
231	EASTERN FEDERAL BANK	NORWICH	CT	\$142.24	0.04
232	DEAN CO-OPERATIVE BANK	FRANKLIN	MA	\$142.22	0.04
233	SALEM CO-OPERATIVE BANK	SALEM	NH	\$141.16	0.04
234	COMMONWEALTH NATIONAL BANK	WORCESTER	MA	\$140.24	0.04
235	NORTH BROOKFIELD SAVINGS BANK	NORTH BROOKFIELD	MA	\$138.13	0.04
236	HAVERHILL CO-OPERATIVE BANK	HAVERHILL	MA	\$137.24	0.04
237	FALMOUTH BANCORP, INC.	FALMOUTH	MA	\$135.74	0.04
	Falmouth Co-operative Ba	Falmouth	MA	\$135.74	
238	MONSON SAVINGS BANK	MONSON	MA	\$135.30	0.04
239	WEYMOUTH BANK	EAST WEYMOUTH	MA	\$133.60	0.04
240	SAUGUSBANK, A CO-OPERATIVE BANK	SAUGUS	MA	\$131.53	0.04
241	MILLBURY SAVINGS BANK	MILLBURY	MA	\$130.84	0.04
242	IPSWICH CO-OPERATIVE BANK	IPSWICH	MA	\$128.84	0.04
243	FIRST CITIZENS BANK	PRESQUE ISLE	ME	\$124.11	0.04
244	BEVERLY FINANCIAL, MHC	BEVERLY	MA	\$122.46	0.04
	Beverly Co-operative Ban	Beverly	MA	\$122.46	
245	THE NORTHAMPTON CO-OPERATIVE BANK	NORTHAMPTON	MA	\$122.29	0.04
246	SOUND FEDERAL BANCORP Sound Federal Savings	WHITE PLAINS White Plains	NY NY	\$122.15 \$122.15	0.04
247	NEWPORT FEDERAL SAVINGS BANK	NEWPORT	RI	\$121.21	0.04
248	WELLESLEY CO-OPERATIVE BANK	WELLESLEY	MA	\$121.15	0.04
249	ADAMS CO-OPERATIVE BANK	ADAMS	MA	\$120.91	0.04
250	WASHINGTON SAVINGS BANK	LOWELL	MA	\$120.90	0.04
251	LYNDONVILLE SAVINGS BANK AND TRUST	LYNDONVILLE	VT	\$120.80	0.04
252	COMMUNITY FINANCIAL, MHC	веииіистом	VT	\$119.29	0.04

Rank	<u>Institution</u>	<u>City</u>	State	<u>Deposits</u>	Percent
	The Bank of Bennington	Bennington	VT	\$119.29	
253	BANK OF FALL RIVER, A CO-OPERATIVE BANK	FALL RIVER	MA	\$119.24	0.04
254	SIWOOGANOCK HOLDING COMPANY, INC., THE	LANCASTER	NH	\$117.46	0.04
	The Lancaster National B The Siwooganock Bank	Lancaster Lancaster	NH NH	\$51.02 \$66.44	
255	THE BRATTLEBORO SLA, F.A.	BRATTLEBORO	VT	\$116.30	0.04
256	HOMETOWN BANK, A COOPERATIVE BANK	WEBSTER	MA	\$115.57	0.04
257	FIRST COLEBROOK BANCORP, INC. The First Colebrook Bank	COLEBROOK Colebrook	NH NH	\$113.88 \$113.88	0.04
258	DAMARISCOTTA BANKSHARES, INC.	DAMARISCOTTA	ME	\$111.95	0.03
250	Damariscotta Bank & Trus	Damariscotta	ME ME	\$111.95	0.03
259	BOW MILLS BANK AND TRUST	BOW	NH	\$110.60	0.03
260	PILGRIM CO-OPERATIVE BANK	COHASSET	MA	\$109.48	0.03
				4	
261	MARBLEHEAD SAVINGS BANK	MARBLEHEAD	MA	\$108.97	0.03
262	CENTRAL FINANCIAL CORPORATION	RANDOLPH	VT	\$107.08	0.03
	The Randolph National Ba	Randolph	VT	\$107.08	
263	BARRE SAVINGS BANK	BARRE	MA	\$106.47	0.03
264	MECHANICS' CO-OPERATIVE BANK	TAUNTON	MA	\$106.44	0.03
265	ASIAN AMERICAN BANK AND TRUST COMPA	BOSTON	MA	\$105.23	0.03
266	MELROSE CO-OPERATIVE BANK	MELROSE	MA	\$103.98	0.03
267	THE MARTHA'S VINEYARD CO-OPERATIVE BANK	VINEYARD HAVEN	MA	\$99.52	0.03
268	PROFILE BANK, FSB	ROCHESTER	NH	\$99.48	0.03
269	BUTLER BANKA CO-OPERATIVE BANK	LOWELL	MA	\$99.34	0.03
270	FIRST FEDERAL SAVINGS AND LOAN ASSOCIATI	ВАТН	ME	\$99.20	0.03
271	MEDWAY CO-OPERATIVE BANK	MEDWAY	MA	\$99.13	0.03
272	FOXBORO FEDERAL SAVINGS	FOXBORO	MA	\$98.23	0.03
273	VALLEY BANK	BRISTOL	CT	\$97.59	0.03
274	LOWELL CO-OPERATIVE BANK	LOWELL	MA	\$97.15	0.03
275	WAKEFIELD CO-OPERATIVE BANK	WAKEFIELD	MA	\$97.14	0.03
276	GLOUCESTER CO-OPERATIVE BANK	GLOUCESTER	MA	\$95.13	0.03
277	ISLAND BANCORP, INC.	EDGARTOWN	MA	\$95.05	0.03
	The Edgartown National B	Edgartown	MA	\$95.05	
278	WELLS RIVER SAVINGS BANK	WELLS RIVER	VT	\$94.90	0.03
279	MUTUAL FEDERAL SAVINGS BANK OF PLYMOUTH	WHITMAN	MA	\$92.74	0.03
280	MERCANTILE CAPITAL CORP	BOSTON	MA	\$92.73	0.03
	Mercantile Bank and Trus	Boston	MA	\$92.73	
281	ROCKPORT NATIONAL BANCORP, INC.	ROCKPORT	MA	\$92.52	0.03
	The Rockport National Ba	Rockport 44	MA	\$92.52	

Rank	<u>Institution</u>	<u>City</u>	<u>State</u>	<u>Deposits</u>	Percent
282	EAST BRIDGEWATER SAVINGS BANK	EAST BRIDGEWATER	MA	\$92.23	0.03
283	LAFAYETTE FEDERAL SAVINGS BANK	FALL RIVER	MA	\$91.97	0.03
284	HYDE PARK CO-OPERATIVE BANK	HYDE PARK	MA	\$90.47	0.03
285	LEADER BANK, NATIONAL ASSOCIATION	ARLINGTON	MA	\$89.83	0.03
286	THE WILTON BANK	WILTON	CT	\$88.85	0.03
287	GEORGETOWN SAVINGS BANK	GEORGETOWN	MA	\$88.20	0.03
288	SOUTH SHORE MUTUAL HOLDING COMPANY	WEYMOUTH	MA	\$86.36	0.03
289	South Shore Co-operative SECURITY FEDERAL SAVINGS BANK	Weymouth BROCKTON	ма ма	\$86.36 \$86.15	0.03
290	IRON BANCSHARES, INC.	SALISBURY	CT	\$86.07	0.03
	The National Iron Bank	Salisbury	CT	\$86.07	
291	U.S.B. HOLDING CO., INC. Union State Bank	ORANGEBURG Nanuet	NY NY	\$81.78	0.03
292	WRENTHAM CO-OPERATIVE BANK			\$81.78	0.03
292	WRENTHAM CO-OPERATIVE BANK	WRENTHAM	MA	\$81.56	0.03
293	COLLINSVILLE SAVINGS SOCIETY	CANTON	CT	\$81.38	0.03
294	PEPPERELL BANCSHARES FINANCIAL GROUP, IN	BIDDEFORD	ME	\$77.86	0.02
	Pepperell Bank & Trust	Biddeford	ME	\$77.86	
295	FIRST BRANDON NATIONAL BANK	BRANDON	VT	\$76.02	0.02
296	CANAAN NATIONAL BANCORP, INC. The Canaan National Bank	CANAAN Canaan	CT	\$75.06	0.02
297	ONEUNITED BANK	BOSTON	MA.	\$75.06 \$74.26	0.02
298	NORTH CAMBRIDGE CO-OPERATIVE BANK	CAMBRIDGE	MA	\$72.96	0.02
299	BANK OF EASTON, A CO-OPERATIVE BANK	NORTH EASTON	MA	\$70.84	0.02
300	VILLAGE FINANCIAL CORPORATION	GILFORD	NH	\$70.20	0.02
	Village Bank & Trust Com	Gilford	NH	\$70.20	
301	THE BANK OF NEW CANAAN	NEW CANAAN	CT	\$69.23	0.02
302	STOUGHTON CO-OPERATIVE BANK	STOUGHTON	MA	\$69.02	0.02
303	HOLBROOK CO-OPERATIVE BANK	HOLBROOK	MA	\$68.83	0.02
304	MARLBOROUGH BANCORP	MARLBOROUGH	MA	\$68.14	0.02
	Marlborough Co-operative	Marlborough	MA	\$68.14	
305	METHUEN CO-OPERATIVE BANK	METHUEN	MA	\$67.44	0.02
306	NEW BEDFORD COMMUNITY BANCORP	NEW BEDFORD	MA	\$66.93	0.02
	Luzo Community Bank	New Bedford	MA	\$66.93	
307	NORTH ABINGTON CO-OPERATIVE BANK	ABINGTON	MA	\$65.65	0.02
308	CANTON CO-OPERATIVE BANK	CANTON	MA	\$65.15	0.02
309	FAMILY FEDERAL SAVINGS AND LOAN ASSOCIAT	FITCHBURG	MA	\$64.61	0.02
310	COLONIAL CO-OPERATIVE BANK	GARDNER	MA	\$64.43	0.02
311	ATHOL-CLINTON CO-OPERATIVE BANK	ATHOL 45	MA	\$62.45	0.02

45

Rank	<u>Institution</u>	City	State	Deposits	Percent
312	EQUITABLE CO-OPERATIVE BANK	LYNN	MA	\$62.23	0.02
313	COMMUNITY GUARANTY CORPORATION	PLYMOUTH	NH	\$61.18	0.02
314	Community Guaranty Savin SHARON CO-OPERATIVE BANK	Plymouth SHARON	NН МА	\$61.18 \$59.99	0.02
315	AROOSTOOK COUNTY FEDERAL SAVINGS AND LOA	CARIBOU	ME	\$59.40	0.02
316	MILLBURY NATIONAL BANK	MILLBURY	MA	\$57.32	0.02
317	BORDER BANCSHARES, INC.	SOUTH CHINA	ME	\$57.18	0.02
	Border Trust Company	South China	ME	\$57.18	
318	FIRST EASTERN BANKSHARES	ANDOVER	MA	\$55.61	0.02
319	First Federal Savings Ba ROCKLAND SAVINGS AND LOAN	Boston ROCKLAND	MA ME	\$55.61 \$54.61	0.02
313	ASSOCIATION	ROCKLIAND	M	ψ34.01	0.02
320	BROOKLINE CO-OPERATIVE BANK	BROOKLINE	MA	\$54.20	0.02
321	DEDHAM CO-OPERATIVE BANK	DEDHAM	MA	\$54.17	0.02
322	FIRST COMMUNITY BANK	WOODSTOCK	VT	\$53.36	0.02
323	SOUTHERN CONNECTICUT BANCORP, INC	NEW HAVEN	CT	\$52.95	0.02
	The Bank of Southern Con	New Haven	CT	\$52.95	
324	WESTERLY SAVINGS BANK	WESTERLY	RI	\$52.54	0.02
325	AVON CO-OPERATIVE BANK	AVON	MA	\$51.48	0.02
326	WARE CO-OPERATIVE BANK	WARE	MA	\$49.77	0.02
327	BANKERS' BANK, NORTHEAST	GLASTONBURY	CT	\$47.02	0.01
328	GRANITE SAVINGS BANK	ROCKPORT	MA	\$44.08	0.01
329	COMMONWEALTH CO-OPERATIVE BANK	BOSTON	MA	\$43.15	0.01
330	URBAN FINANCIAL GROUP, INC.	BRIDGEPORT	CT	\$41.91	0.01
	The Community's Bank	Bridgeport	CT	\$41.91	
331	THE LENOX NATIONAL BANK	LENOX	MA	\$41.48	0.01
332	CASTLE BANK & TRUST COMPANY	MERIDEN	CT	\$41.32	0.01
333	AUBURN SAVINGS AND LOAN ASSOCIATION	AUBURN	ME	\$39.40	0.01
334	CONNECTICUT RIVER COMMUNITY BANK	WETHERSFIELD	CT	\$37.35	0.01
335	CHELSEA-PROVIDENT CO-OPERATIVE BANK	CHELSEA	MA	\$36.81	0.01
336	THE APPLE VALLEY BANK & TRUST COMPA	CHESHIRE	CT	\$36.76	0.01
337	MEETINGHOUSE CO-OPERATIVE BANK	BOSTON	MA	\$35.96	0.01
338	PEYTON STREET FINANCIAL SERVICES CORP.	FARMINGTON	CT	\$35.38	0.01
	InsurBanc	Farmington	CT	\$35.38	
339	INDEPENDENCE BANK	EAST GREENWICH	RI	\$34.59	0.01
340	RIVERGREEN BANK	KENNEBUNK	ME	\$34.57	0.01
341	KENNEBEC FEDERAL SAVINGS AND LOAN ASSOCI	WATERVILLE	ME	\$34.42	0.01
342	MONADNOCK COMMUNITY BANK	PETERBOROUGH	NH	\$34.32	0.01

Rank	Institution	<u>City</u>	State	Deposits	Percent
343	MERRIMAC SAVINGS BANK	MERRIMAC	MA	\$34.14	0.01
344	PRIME BANK	ORANGE	CT	\$33.58	0.01
345	BANKMALDEN, A CO-OPERATIVE BANK	MALDEN	MA	\$33.02	0.01
346	CALAIS FEDERAL SAVINGS AND LOAN ASSOCIAT	CALAIS	МЕ	\$30.84	0.01
347	UNION FEDERAL SAVINGS BANK	NORTH PROVIDENCE	RI	\$30.43	0.01
348	NATIONAL BANK OF GREECE S.A.	ATHENS		\$25.29	0.01
	Atlantic Bank of New Yor	New York	NY	\$25.29	
349	ROXBURY-HIGHLAND CO-OPERATIVE BANK	BOSTON	MA	\$23.89	0.01
350	BANCO COMERCIAL PORTUGUES, S.A.	OPORTO		\$23.72	0.01
	BCPBank, National Associ	Newark	NJ	\$23.72	
351	ECONOMY CO-OPERATIVE BANK	MERRIMAC	MA	\$23.69	0.01
352	THE FIRST NATIONAL BANK OF ORWELL	ORWELL	VT	\$22.50	0.01
353	NORTHERN TRUST CORPORATION	CHICAGO	IL	\$19.04	0.01
	Northern Trust Bank, Fe	Bloomfield Hills	MI	\$19.04	
354	BEACON FEDERAL	EAST SYRACUSE	NY	\$18.54	0.01
355	BAR HARBOR SAVINGS AND LOAN ASSOCIATION	BAR HARBOR	МЕ	\$18.29	0.01
356	CATHAY GENERAL BANCORP	LOS ANGELES	CA	\$17.86	0.01
	Cathay Bank	Los Angeles	CA	\$17.86	
357	BRIDGEWATER CO-OPERATIVE BANK	BRIDGEWATER	MA	\$16.51	0.01
358	THE CONNECTICUT BANK AND TRUST COMP	HARTFORD	CT	\$8.77	0.00
359	TRUSTCO BANK CORP.	GLENVILLE	NY	\$6.78	0.00
	TrustCo Bank	Glenville	NY	\$6.78	
360	TALBOTS CLASSICS NATIONAL BANK	LINCOLN	RI	\$5.99	0.00
361	FMR CORP.	BOSTON	MA	\$0.52	0.00
	Fidelity Management Trus	Boston	MA	\$0.52	
362	BANK OF MONTREAL	MONTREAL		\$0.50	0.00
	Harris Bank (NH), Nation	Nashua	NH	\$0.50	
363	MARSH MCLENNAN INC.	NEW YORK	NY	\$0.50	0.00
	Putnam Fiduciary Trust C	Boston	MA	\$0.50	
AL	L COMMERCIAL BANKING AND THRIFT ORGA	ANIZATIONS:		\$321,527.34	100.00%

Note: State deposit data are in millions of dollars. Thrift deposits are weighted at 100 percent. The table is based on 6/30/04 deposit data. It reflects mergers and acquisitions completed by 6/30/04.

Sources: FDIC and OTS Reports of Condition.

STATE BANKING TABLES

CONNECTICUT

Rank	<u>Institution</u>	<u>City</u>	<u>State</u>	<u>Deposits</u>	Percent
1	BANK OF AMERICA CORPORATION Fleet National Bank	CHARLOTTE Providence	NC RI	\$16,971.36 \$16,971.36	22.98
2	WEBSTER FINANCIAL CORPORATION	WATERBURY	CT	\$9,119.92	12.35
	Webster Bank, National A	Waterbury	CT	\$9,119.92	
3	PEOPLE'S MUTUAL HOLDINGS	BRIDGEPORT	CT	\$8,955.71	12.13
	People's Bank	Bridgeport	CT	\$8,955.71	
4	WACHOVIA CORPORATION	CHARLOTTE	NC	\$5,758.23	7.80
	Wachovia Bank, National	Charlotte	NC	\$5,758.23	
5	NEWALLIANCE BANCSHARES, INC.	NEW HAVEN	CT	\$4,124.80	5.59
	NewAlliance Bank	New Haven	CT	\$4,124.80	
6	ROYAL BANK OF SCOTLAND GROUP PLC, THE	EDINBURGH		\$2,955.89	4.00
	Citizens Bank of Connect	New London	CT	\$2,955.89	
7	J.P. MORGAN CHASE & CO.	NEW YORK	NY	\$2,630.09	3.56
	JPMorgan Chase Bank	New York City	NY	\$2,630.09	
8	BANKNORTH GROUP, INC.	PORTLAND	ME	\$2,460.41	3.33
	BankNorth, National Asso	Portland	ME	\$2,460.41	
9	LIBERTY BANK	MIDDLETOWN	CT	\$1,794.21	2.43
10	HUDSON UNITED BANCORP	МАНЖАН	NJ	\$1,615.58	2.19
	Hudson United Bank	Mahwah	NJ	\$1,615.58	
11	SOVEREIGN BANCORP, INC.	WYOMISSING	PA	\$1,564.42	2.12
	Sovereign Bank	Wyomissing	PA	\$1,564.42	
12	CITIGROUP INC.	NEW YORK	NY	\$1,009.88	1.37
	Citibank, Federal Saving	Reston	VA	\$1,009.88	
13	UNION SAVINGS BANK	DANBURY	CT	\$932.20	1.26
14	FAIRFIELD COUNTY BANK CORP.	RIDGEFIELD	CT	\$890.18	1.21
15	FIRST COUNTY BANK	STAMFORD	CT	\$731.81	0.99
16	CHARTER OAK COMMUNITY BANK CORP.	ROCKVILLE	CT	\$631.93	0.86
	Rockville Bank	Vernon Rockville	CT	\$631.93	
17	FARMINGTON SAVINGS BANK	FARMINGTON	CT	\$626.45	0.85
18	BANK OF NEW YORK COMPANY, INC., THE	NEW YORK	NY	\$602.14	0.82
	The Bank of New York	New York City	NY	\$602.14	
19	NEWMIL BANCORP, INC.	NEW MILFORD	CT	\$586.92	0.79
	NewMil Bank	New Milford	CT	\$586.92	
20	THE CHELSEA GROTON SAVINGS BANK	NORWICH	CT	\$540.77	0.73
21	THE TORRINGTON SAVINGS BANK	TORRINGTON	CT	\$530.63	0.72
22	NAUGATUCK SAVINGS BANK	NAUGATUCK	CT	\$496.27	0.67
23	NEWTOWN SAVINGS BANK	NEWTOWN	CT	\$472.13	0.64
24	SI BANCORP, INC.	WILLIMANTIC	CT	\$444.65	0.60
	Savings Institute	Willimantic	CT	\$444.65	
25	SAVINGS BANK OF DANBURY	DANBURY	CT	\$372.42	0.50
26	NORTH FORK BANCORPORATION, INC.	MELVILLE	NY	\$368.05	0.50
	Superior Savings of New	Branford	CT	\$368.05	
27	THOMASTON SAVINGS BANK	THOMASTON	CT	\$352.89	0.48
28	CONNECTICUT MUTUAL HOLDING COMPANY	Winsted	CT	\$331.12	0.45
	Northwest Community Bank Litchfield Bancorp	Winsted Litchfield	CT CT	\$201.56 \$129.57	

<u>Rank</u>	<u>Institution</u>	City	<u>State</u>	Deposits	Percent
29	THE GUILFORD SAVINGS BANK	GUILFORD	CT	\$327.70	0.44
30	THE DIME SAVINGS BANK OF NORWICH	NORWICH	CT	\$326.25	0.44
31	FIRST LITCHFIELD FINANCIAL CORPORATION	LITCHFIELD	CT	\$316.02	0.43
	The First National Bank	Litchfield	CT	\$316.02	
32	PATRIOT NATIONAL BANCORP, INC.	STAMFORD	CT	\$305.81	0.41
	Patriot National Bank	Stamford	CT	\$305.81	
33	THE MILFORD BANK	MILFORD	CT	\$256.63	0.35
34	CHARLES SCHWAB CORPORATION, THE	SAN FRANCISCO	CA	\$238.53	0.32
	U.S. Trust Company, Nati	Greenwich	CT	\$238.53	
35	SALISBURY BANCORP, INC.	LAKEVILLE	CT	\$219.77	0.30
	Salisbury Bank and Trust	Lakeville	CT	\$219.77	
36	ASSOCIATED COMMUNITY BANCORP, INC.	GREENWICH	CT	\$213.85	0.29
	Connecticut Community Ba	Westport	CT	\$213.85	
37	PUTNAM BANCORP MHC, INC.	PUTNAM	CT	\$204.30	0.28
	Putnam Savings Bank	Putnam	CT	\$204.30	
38	NAUGATUCK VALLEY SAVINGS AND LOAN, S.B.	NAUGATUCK	CT	\$202.42	0.27
39	CORNERSTONE BANCORP, INC.	STAMFORD	CT	\$196.54	0.27
	Cornerstone Bank	Stamford	CT	\$196.54	
40	WINDSOR FEDERAL, MHC	WINDSOR	CT	\$193.08	0.26
	Windsor Federal Savings	Windsor	CT	\$193.08	
41	JEWETT CITY SAVINGS BANK	JEWETT CITY	CT	\$180.31	0.24
42	THE SIMSBURY BANK & TRUST COMPANY	SIMSBURY	CT	\$179.68	0.24
43	NEW ENGLAND BANCSHARES	ENFIELD	CT	\$172.24	0.23
	Enfield Federal Savings	Enfield	CT	\$172.24	
44	PRUDENTIAL FINANCIAL	NEWARK	NJ	\$172.08	0.23
	Prudential Bank & Trust,	Hartford	CT	\$172.08	
45	ESSEX SAVINGS BANK	ESSEX	CT	\$169.65	0.23
46	FIRST CITY BANK	NEW BRITAIN	CT	\$168.28	0.23
47	CITIZENS NATIONAL BANCORP, INC.	PUTNAM	CT	\$153.45	0.21
	The Citizens National Ba	Putnam	CT	\$153.45	
48	THE FIRST NATIONAL BANK OF SUFFIELD	SUFFIELD	CT	\$150.51	0.20
49	STAFFORD SAVINGS BANK	STAFFORD SPRINGS	CT	\$146.45	0.20
50	WESTBANK CORPORATION	WEST SPRINGFIELD	MA	\$144.20	0.20
	Westbank	West Springfield	MA	\$144.20	
51	EASTERN FEDERAL BANK	NORWICH	CT	\$142.24	0.19
52	SOUND FEDERAL BANCORP	WHITE PLAINS	NY	\$122.15	0.17
	Sound Federal Savings	White Plains	NY	\$122.15	
53	CHARTER ONE FINANCIAL, INC.	CLEVELAND	ОН	\$97.82	0.13
	Charter One Bank, Nation	Cleveland	ОН	\$97.82	
54	VALLEY BANK	BRISTOL	CT	\$97.59	0.13
55	THE WILTON BANK	WILTON	CT	\$88.85	0.12
56	IRON BANCSHARES, INC.	SALISBURY	CT	\$86.07	0.12
	The National Iron Bank	Salisbury 51	CT	\$86.07	0,11

Rank	<u>Institution</u>	City	State	Deposits	Percent
57	U.S.B. HOLDING CO., INC.	ORANGEBURG	NY	\$81.78	0.11
	Union State Bank	Nanuet	NY	\$81.78	
58	COLLINSVILLE SAVINGS SOCIETY	CANTON	CT	\$81.38	0.11
59	THE BANK OF NEW CANAAN	NEW CANAAN	CT	\$69.23	0.09
60	WASHINGTON TRUST BANCORP, INC.	WESTERLY	RI	\$55.81	0.08
	The Washington Trust Com	Westerly	RI	\$55.81	
61	CANAAN NATIONAL BANCORP, INC.	CANAAN	CT	\$55.58	0.08
	The Canaan National Bank	Canaan	CT	\$55.58	
62	SOUTHERN CONNECTICUT BANCORP, INC	NEW HAVEN	CT	\$52.95	0.07
	The Bank of Southern Con	New Haven	CT	\$52.95	
63	BANKERS' BANK, NORTHEAST	GLASTONBURY	CT	\$47.02	0.06
64	URBAN FINANCIAL GROUP, INC.	BRIDGEPORT	CT	\$41.91	0.06
	The Community's Bank	Bridgeport	CT	\$41.91	
65	CASTLE BANK & TRUST COMPANY	MERIDEN	CT	\$41.32	0.06
66	CONNECTICUT RIVER COMMUNITY BANK	WETHERSFIELD	CT	\$37.35	0.05
67	THE APPLE VALLEY BANK & TRUST COMPA	CHESHIRE	CT	\$36.76	0.05
68	PEYTON STREET FINANCIAL SERVICES CORP.	FARMINGTON	CT	\$35.38	0.05
	InsurBanc	Farmington	CT	\$35.38	
69	PRIME BANK	ORANGE	CT	\$33.58	0.05
70	NORTHERN TRUST CORPORATION	CHICAGO	IL	\$19.04	0.03
	Northern Trust Bank, Fe	Bloomfield Hills	MI	\$19.04	
71	THE CONNECTICUT BANK AND TRUST COMP	HARTFORD	CT	\$8.77	0.01
	ALL COMMERCIAL BANKING AND THRIFT ORG	SANIZATIONS:	Ξ	\$73,841.39	100.00%

Note: State deposit data are in millions of dollars. Thrift deposits are weighted at 100 percent.

The table is based on 6/30/04 deposit data. It reflects mergers and acquisitions completed by 6/30/04.

Sources: FDIC and OTS Reports of Condition.

MAINE

Rank	Institution	<u>City</u>	State	Deposits	Percent
1	BANKNORTH GROUP, INC.	PORTLAND	ME	\$3,179.68	19.03
	BankNorth, National Asso	Portland	ME	\$3,179.68	
2	KEYCORP	CLEVELAND	ОН	\$1,952.67	11.69
	Keybank National Associa	Cleveland	ОН	\$1,952.67	
3	BANK OF AMERICA CORPORATION	CHARLOTTE	NC	\$1,374.39	8.23
	Fleet National Bank	Providence	RI	\$1,373.34	
	Fleet Maine, National As	South Portland	ME	\$1.05	
4	BANGOR SAVINGS BANK	BANGOR	ME	\$1,273.14	7.62
5	CAMDEN NATIONAL CORPORATION	CAMDEN	ME	\$970.73	5.81
	The Camden National Bank UnitedKingfield Bank	Camden Bangor	ME ME	\$683.95 \$286.78	
6	KENNEBUNK SAVINGS BANK	KENNEBUNK	ME	\$533.20	3.19
7	NORWAY BANCORP, MHC	NORWAY	ME	\$515.09	3.08
	Norway Savings Bank	Norway	ME	\$515.09	
8	CHITTENDEN CORPORATION	BURLINGTON	VT	\$491.47	2.94
	Ocean National Bank	Kennebunk	ME	\$232.42	
	Maine Bank & Trust Compa	Portland	ME	\$259.05	
9	GARDINER SAVINGS INSTITUTION, FSB	GARDINER	ME	\$462.48	2.77
10	FIRST NATIONAL LINCOLN CORPORATION	DAMARISCOTTA	ME	\$387.73	2.32
	The First National Bank	Damariscotta	ME	\$387.73	
11	NORTHEAST BANCORP	AUBURN	ME	\$385.42	2.31
	Northeast Bank, F.S.B.	Auburn	ME	\$385.42	
12	SACO & BIDDEFORD SAVINGS INSTITUTION	SACO	ME	\$385.24	2.31
13	BAR HARBOR BANKSHARES	BAR HARBOR	ME	\$376.88	2.26
	Bar Harbor Banking and T	Bar Harbor	ME	\$376.88	
14	KENNEBEC SAVINGS BANK	AUGUSTA	ME	\$352.92	2.11
15	MACHIAS BANCORP, MHC	MACHIAS	ME	\$338.51	2.03
	Machias Savings Bank	Machias	ME	\$338.51	
16	GORHAM SAVINGS BANK	GORHAM	ME	\$338.23	2.02
17	ANDROSCOGGIN BANCORP, MHC	LEWISTON	ME	\$315.03	1.89
	Androscoggin Savings Ban	Lewiston	ME	\$315.03	
18	SKOWHEGAN SAVINGS BANK	SKOWHEGAN	ME	\$300.68	1.80
19	MERRILL MERCHANTS BANCSHARES, INC.	BANGOR	ME	\$287.66	1.72
	Merrill Merchants Bank	Bangor	ME	\$287.66	
20	UNION BANKSHARES COMPANY	ELLSWORTH	ME	\$284.67	1.70
	Union Trust Company	Ellsworth	ME	\$284.67	
21	BATH SAVINGS INSTITUTION	BATH	ME	\$274.75	1.64
22	KATAHDIN BANKSHARES CORPORATION	PATTEN	ME	\$231.27	1.38
	Katahdin Trust Company	Patten	ME	\$231.27	
23	FSB BANCORP, MHC	FARMINGTON	ME	\$216.82	1.30
	Franklin Savings Bank	Farmington	ME	\$216.82	
24	SANFORD INSTITUTION FOR SAVINGS	SANFORD	ME	\$202.66	1.21
25	FNB BANKSHARES	BAR HARBOR	ME	\$185.93	1.11
	The First National Bank	Bar Harbor	ME	\$185.93	
26	MECHANICS' SAVINGS BANK	AUBURN	ME	\$176.45	1.06
27	BIDDEFORD SAVINGS BANK	BIDDEFORD	ME	\$169.45	1.01
		EΛ			
28	FIRST CITIZENS BANK	PRESQUE 54 SLE	ME	\$124.11	0.74

Rank	<u>Institution</u>	<u>City</u>	State	Deposits	<u>Percent</u>
29	DAMARISCOTTA BANKSHARES, INC.	DAMARISCOTTA	ME	\$111.95	0.67
	Damariscotta Bank & Trus	Damariscotta	ME	\$111.95	
30	FIRST FEDERAL SAVINGS AND LOAN ASSOCIATI	BATH	ME	\$99.20	0.59
31	PEPPERELL BANCSHARES FINANCIAL GROUP, IN	BIDDEFORD	ME	\$77.86	0.47
	Pepperell Bank & Trust	Biddeford	ME	\$77.86	
32	AROOSTOOK COUNTY FEDERAL SAVINGS AND LOA	CARIBOU	ME	\$59.40	0.36
33	BORDER BANCSHARES, INC.	SOUTH CHINA	ME	\$57.18	0.34
	Border Trust Company	South China	ME	\$57.18	
34	ROCKLAND SAVINGS AND LOAN ASSOCIATION	ROCKLAND	ME	\$54.61	0.33
35	AUBURN SAVINGS AND LOAN ASSOCIATION	AUBURN	ME	\$39.40	0.24
36	RIVERGREEN BANK	KENNEBUNK	ME	\$34.57	0.21
37	KENNEBEC FEDERAL SAVINGS AND LOAN ASSOCI	WATERVILLE	ME	\$34.42	0.21
38	CALAIS FEDERAL SAVINGS AND LOAN ASSOCIAT	CALAIS	ME	\$30.84	0.18
39	BAR HARBOR SAVINGS AND LOAN ASSOCIATION	BAR HARBOR	ME	\$18.29	0.11
	ALL COMMERCIAL BANKING AND THRIFT ORG.	ANIZATIONS:	=	\$16,704.96	100.00%

Note: State deposit data are in millions of dollars. Thrift deposits are weighted at 100 percent.

The table is based on 6/30/04 deposit data. It reflects mergers and acquisitions completed by 6/30/04.

Sources: FDIC and OTS Reports of Condition.

Massachusetts

Rank	<u>Institution</u>	City	<u>State</u>	<u>Deposits</u>	Percent
1	BANK OF AMERICA CORPORATION	CHARLOTTE	NC	\$38,336.30	22.20
	Fleet National Bank	Providence	RI	\$38,336.30	
2	ROYAL BANK OF SCOTLAND GROUP PLC, THE	EDINBURGH		\$22,878.11	13.25
	Citizens Bank of Massach	Boston	MA	\$22,224.16	
	Cambridge Trust Company Boston Trust & Investmen	Cambridge Boston	MA MA	\$652.45 \$1.50	
3	STATE STREET CORPORATION	BOSTON	MA	\$14,881.96	8.62
	State Street Bank and Tr	Boston	MA	\$14,881.96	0.02
4	SOVEREIGN BANCORP, INC.	WYOMISSING	PA	\$9,640.17	5.58
*	Sovereign Bank	Wyomissing	PA	\$9,640.17	3.30
5	BANKNORTH GROUP, INC.	PORTLAND	ME	\$7,063.58	4.09
5	BankNorth, National Asso	Portland	ME ME	\$7,063.58	4.09
					2 05
6	MELLON FINANCIAL CORPORATION Mellon Trust of New Engl	PITTSBURGH Boston	PA MA	\$6,658.04 \$6,658.04	3.85
-					0.01
7	INVESTORS FINANCIAL SERVICES CORP. Investors Bank & Trust C	BOSTON	MA	\$5,017.92	2.91
		Boston	MA	\$5,017.92	
8	EASTERN BANK CORPORATION	BOSTON	MA	\$3,781.07	2.19
	Eastern Bank	Boston	MA	\$3,781.07	
9	SEACOAST FINANCIAL SERVICES CORPORATION	NEW BEDFORD	MA	\$3,673.90	2.13
	Compass Bank for Savings Nantucket Bank	New Bedford Nantucket	MA MA	\$3,326.71 \$347.18	
10	MIDDLESEX SAVINGS BANK	NATICK	MA	\$2,732.52	1.58
11	INDEPENDENT BANK CORP.	ROCKLAND	MA	\$1,999.57	1.16
	Rockland Trust Company	Rockland	MA	\$1,999.57	
12	CAMBRIDGE FINANCIAL GROUP, INC.	CAMBRIDGE	MA	\$1,644.55	0.95
	Cambridge Savings Bank	Cambridge	MA	\$1,644.55	
13	BOSTON PRIVATE FINANCIAL HOLDINGS, INC.	BOSTON	MA	\$1,371.20	0.79
	Boston Private Bank & Tr	Boston	MA	\$1,371.20	
14	CENTURY BANCORP, INC.	MEDFORD	MA	\$1,268.16	0.73
	Century Bank and Trust C	Somerville	MA	\$1,268.16	
15	WEBSTER FINANCIAL CORPORATION	WATERBURY	CT	\$1,255.80	0.73
	Webster Bank, National A	Waterbury	CT	\$1,255.80	
16	SALEM FIVE CENTS SAVINGS BANK	SALEM	MA	\$1,219.42	0.71
17	BOSTONFED BANCORP, INC.	BURLINGTON	MA	\$1,212.77	0.70
	Boston Federal Savings B	Burlington	MA	\$1,212.77	
18	THE CAPE COD FIVE CENTS SAVINGS BANK	HARWICH PORT	MA	\$1,150.95	0.67
19	PLYMOUTH BANCORP, INC.	WAREHAM	MA	\$1,054.86	0.61
	Plymouth Savings Bank	Wareham	MA	\$1,054.86	
20	CHITTENDEN CORPORATION	BURLINGTON	VT	\$942.95	0.55
	The Bank of Western Mass	Springfield	MA	\$496.30	
	Flagship Bank and Trust	Worcester	MA	\$446.64	
21	WATERTOWN SAVINGS BANK	WATERTOWN	MA	\$934.28	0.54
22	MASSBANK CORP.	READING	MA	\$865.65	0.50
	MassBank	Reading	MA	\$865.65	
23	BERKSHIRE HILLS BANCORP	PITTSFIELD	MA	\$854.90	0.49
	Berkshire Bank	Pittsfield	MA	\$854.90	
24	CAPITAL CROSSING BANK	BOSTON	MA	\$798.58	0.46
25	DEDHAM INSTITUTION FOR SAVINGS	dedham 57	MA	\$762.31	0.44

<u>Rank</u>	Institution	<u>City</u>	State	<u>Deposits</u>	Percent
26	DANVERS BANCORP, INC.	DANVERS	MA	\$755.71	0.44
	Danvers Savings Bank	Danvers	MA	\$755.71	
27	ENTERPRISE BANCORP, INC.	LOWELL	MA	\$736.01	0.43
	Enterprise Bank and Trus	Lowell	MA	\$736.01	
28	BROOKLINE BANCORP, MHC	BROOKLINE	MA	\$732.88	0.42
	Brookline Bank	Brookline	MA	\$732.88	
29	COUNTRY BANK FOR SAVINGS	WARE	MA	\$673.96	0.39
30	MERIDIAN FINANCIAL SERVICES, INC	EAST BOSTON	MA	\$649.31	0.38
	East Boston Savings Bank	Boston	MA	\$649.31	
31	HYDE PARK SAVINGS BANK	BOSTON	MA	\$647.96	0.38
32	BEACON BANCORP	TAUNTON	MA	\$640.95	0.37
	Bristol County Savings B	Taunton	MA	\$640.95	
33	SOUTH SHORE BANCORP MHC	SOUTH WEYMOUTH	MA	\$629.11	0.36
	South Shore Savings Bank	Weymouth	MA	\$629.11	
34	WESTFIELD MUTUAL HOLDING COMPANY	WESTFIELD	MA	\$620.97	0.36
	Westfield Bank	Westfield	MA	\$620.97	
35	UNITED BANK	WEST SPRINGFIELD	MA	\$604.12	0.35
36	FLORENCE SAVINGS BANK	FLORENCE	MA	\$594.37	0.34
37	PEOPLESBANCORP, MHC	HOLYOKE	MA	\$584.50	0.34
	PeoplesBank	Holyoke	MA	\$584.50	
38	THE LOWELL FIVE CENT SAVINGS BANK	LOWELL	MA	\$583.52	0.34
39	UFS BANCORP	WHITINSVILLE	MA	\$582.37	0.34
	UniBank for Savings	Whitinsville	MA	\$582.37	
40	COMMERCE BANCSHARES CORP.	WORCESTER	MA	\$578.76	0.34
	Commerce Bank & Trust Co	Worcester	MA	\$578.76	
41	EAST CAMBRIDGE SAVINGS BANK	CAMBRIDGE	MA	\$543.16	0.31
42	EASTHAMPTON SAVINGS BANK	EASTHAMPTON	MA	\$490.27	0.28
43	WAINWRIGHT BANK & TRUST COMPANY	BOSTON	MA	\$464.97	0.27
44	WORONOCO BANCORP, INC.	WESTFIELD	MA	\$456.09	0.26
	Woronoco Savings Bank	Westfield	MA	\$456.09	
45	PONKAPOAG BANCORP, MHC	CANTON	MA	\$453.48	0.26
	The Bank of Canton	Canton	MA	\$453.48	
46	WESTBANK CORPORATION	WEST SPRINGFIELD	MA	\$440.34	0.25
	Westbank	West Springfield	MA	\$440.34	
47	MUTUAL BANCORP OF THE BERKSHIRES, INC.	PITTSFIELD	MA	\$439.48	0.25
	Legacy Banks	Pittsfield	MA	\$439.48	
48	THE VILLAGE BANK	AUBURNDALE	MA	\$430.83	0.25
49	CHARTER ONE FINANCIAL, INC.	CLEVELAND	ОН	\$419.21	0.24
	Charter One Bank, Nation	Cleveland	OH	\$419.21	
50	NARRAGANSETT FINANCIAL CORP	FALL RIVER	MA	\$416.72	0.24
	Citizens-Union Savings B	Fall River	MA	\$416.72	
51	SLADE'S FERRY BANCORP	SOMERSET	MA	\$413.22	0.24
	Slade's Ferry Trust Comp	Somerset	MA	\$413.22	
52	BENJAMIN FRANKLIN BANCORP, MHC	FRANKLIN	MA	\$412.72	0.24
	Benjamin Franklin Saving	Franklin	MA	\$412.72	
53	ASSABET VALLEY BANCORP	HUDSON 58	MA	\$402.07	0.23

	<u>.</u>	0		6	
<u>Rank</u>	<u>Institution</u>	<u>City</u>	State	Deposits	Percent
	Hudson Savings Bank	Hudson	MA	\$402.07	
54	FALL RIVER FIVE CENTS SAVINGS BANK	FALL RIVER	MA	\$393.98	0.23
55	EAGLE BANK	EVERETT	MA	\$378.99	0.22
56	GREENFIELD SAVINGS BANK	GREENFIELD	MA	\$377.91	0.22
57	WINCHESTER SAVINGS BANK	WINCHESTER	MA	\$370.79	0.21
58	NORTH EASTON SAVINGS BANK	NORTH EASTON	MA	\$360.88	0.21
59	MYSTIC FINANCIAL, INC.	MEDFORD	MA	\$352.56	0.20
	Medford Co-operative Ban	Medford	MA	\$352.56	
60	INSTITUTION FOR SAVINGS IN NEWBURYPORT A	NEWBURYPORT	MA	\$342.19	0.20
61	THE SAVINGS BANK	WAKEFIELD	MA	\$340.56	0.20
62	PENTUCKET BANK	HAVERHILL	MA	\$336.64	0.19
63	HINGHAM INSTITUTION FOR SAVINGS	HINGHAM	MA	\$332.44	0.19
64	NEWBURYPORT FIVE CENTS SAVINGS BANK	NEWBURYPORT	MA	\$330.33	0.19
65	WEBSTER FIVE CENTS SAVINGS BANK	WEBSTER	MA	\$320.27	0.19
66	HAMPDEN BANCORP, MHC	SPRINGFIELD	MA	\$317.34	0.18
	Hampden Bank	Springfield	MA	\$317.34	
67	CENTRAL BANCORP, INC.	SOMERVILLE	MA	\$315.66	0.18
	Central Co-operative Ban	Somerville	MA	\$315.66	
68	CAPE COD CO-OPERATIVE BANK	YARMOUTH PORT	MA	\$314.22	0.18
69	BEVERLY NATIONAL CORPORATION	BEVERLY	MA	\$312.94	0.18
	The Beverly National Ban	Beverly	MA	\$312.94	
70	MOUNTAINONE FINANCIAL PARTNERS, MHC	NORTH ADAMS	MA	\$312.52	0.18
	Hoosac Bank	North Adams	MA	\$191.23	
	Williamstown Savings Ban	Williamstown	MA	\$121.28	
71	WINCHESTER CO-OPERATIVE BANK	WINCHESTER	MA	\$308.61	0.18
72	NORTH SHORE BANCORP	PEABODY	MA	\$302.73	0.18
	North Shore Bank, a Co-o	Peabody	MA	\$302.73	
73	RANDOLPH BANCORP	STOUGHTON	MA	\$300.47	0.17
	Randolph Savings Bank	Randolph	MA	\$300.47	
74	BELMONT SAVINGS BANK	BELMONT	MA	\$297.54	0.17
75	LSB CORPORATION	NORTH ANDOVER	MA	\$290.57	0.17
	Lawrence Savings Bank	North Andover	MA	\$290.57	
76	CHICOPEE SAVINGS BANK	CHICOPEE	MA	\$284.91	0.16
77	NORWOOD CO-OPERATIVE BANK	NORWOOD	MA	\$284.24	0.16
78	MIDDLESEX FEDERAL SAVINGS AND LOAN ASSOC	SOMERVILLE	MA	\$279.64	0.16
79	MASSACHUSETTS STATE CARPENTERS	BOSTON	MA	\$277.09	0.16
	First Trade Union Bank	Boston	MA	\$277.09	
80	THE NEEDHAM CO-OPERATIVE BANK	NEEDHAM	MA	\$274.48	0.16
81	CLINTON FINANCIAL SERVICES, MHC	CLINTON	MA	\$274.24	0.16
	Clinton Savings Bank	Clinton	MA	\$274.24	
82	SOUTHBRIDGE SAVINGS BANK	SOUTHBRIDGE	MA	\$269.02	0.16

Rank	<u>Institution</u>	<u>City</u>	State	Deposits	Percent
83	NORTHERN BANCORP, INC.	WOBURN	MA	\$267.19	0.15
	Northern Bank & Trust Co	Woburn	MA	\$267.19	
84	CAPE ANN SAVINGS BANK	GLOUCESTER	MA	\$262.68	0.15
85	MT. WASHINGTON CO-OPERATIVE BANK	SOUTH BOSTON	MA	\$261.99	0.15
86	MILFORD FEDERAL SAVINGS AND LOAN ASSOCIA	MILFORD	MA	\$261.50	0.15
87	STONEHAMBANK, A CO-OPERATIVE BANK	STONEHAM	MA	\$251.60	0.15
88	MNB BANCORP	MILFORD	MA	\$245.73	0.14
	The Milford National Ban	Milford	MA	\$245.73	
89	STONEHAM SAVINGS BANK	STONEHAM	MA	\$244.20	0.14
90	SERVICE BANCORP, MHC	MEDWAY	MA	\$243.04	0.14
	Strata Bank	Medway	MA	\$243.04	
91	FITCHBURG SAVINGS BANK, FSB	FITCHBURG	MA	\$237.38	0.14
92	SAVERS CO-OPERATIVE BANK	SOUTHBRIDGE	MA	\$236.69	0.14
93	NORTH MIDDLESEX SAVINGS BANK	AYER	MA	\$234.22	0.14
94	MARLBOROUGH SAVINGS BANK	MARLBOROUGH	MA	\$233.46	0.14
95	FRAMINGHAM CO-OPERATIVE BANK	FRAMINGHAM	MA	\$232.13	0.13
96	WALPOLE CO-OPERATIVE BANK	WALPOLE	MA	\$231.64	0.13
97	PEOPLES FEDERAL SAVINGS BANK	BOSTON	MA	\$226.78	0.13
98	FIDELITY CO-OPERATIVE BANK	FITCHBURG	MA	\$226.41	0.13
99	ATHOL SAVINGS BANK	ATHOL	MA	\$224.36	0.13
100	CAMPELLO BANCORP	BROCKTON	MA	\$224.16	0.13
	The Community Bank, A Ma	Brockton	MA	\$224.16	
101	FIRST IPSWICH BANCORP	IPSWICH	MA	\$223.89	0.13
	The First National Bank	Ipswich	MA	\$223.89	
102	DUKES COUNTY SAVINGS BANK	EDGARTOWN	MA	\$221.28	0.13
103	HERITAGE CO-OPERATIVE BANK	SALEM	MA	\$221.03	0.13
104	SPENCER SAVINGS BANK	SPENCER	MA	\$217.59	0.13
105	WESTBOROUGH BANCORP, M.H.C.	WESTBOROUGH	MA	\$215.02	0.12
	Westborough Savings Bank	Westborough	MA	\$215.02	
106	BAY STATE SAVINGS BANK	WORCESTER	MA	\$214.78	0.12
107	NORTHMARK BANK	NORTH ANDOVER	MA	\$214.72	0.12
108	BRIDGEWATER FINANCIAL, MHC	RAYNHAM	MA	\$213.37	0.12
	Bridgewater Savings Bank	Raynham	MA	\$213.37	
109	THE COOPERATIVE BANK	BOSTON	MA	\$209.35	0.12
110	PROVIDENT BANCORP	AMESBURY	MA	\$205.55	0.12
	The Provident Bank	Amesbury	MA	\$205.55	
111	SEAMEN'S BANK	PROVINCETOWN	MA	\$201.04	0.12
112	CHART BANK, A COOPERATIVE BANK	WALTHAM	MA	\$200.36	0.12
113	MANSFIELD CO-OPERATIVE BANK	MANSFIELD	MA	\$199.94	0.12

Rank	Institution	<u>City</u>	State	Deposits	Percent
114	COLONIAL FEDERAL SAVINGS BANK	QUINCY	MA	\$192.80	0.11
115	WINTER HILL FEDERAL SAVINGS BANK	SOMERVILLE	MA	\$189.02	0.11
116	GRAND BANK CORPORATION	MARBLEHEAD	MA	\$185.86	0.11
	The National Grand Bank	Marblehead	MA	\$185.86	
117	READING CO-OPERATIVE BANK	READING	MA	\$183.75	0.11
118	EVERETT CO-OPERATIVE BANK	EVERETT	MA	\$183.19	0.11
119	GREENFIELD CO-OPERATIVE BANK	GREENFIELD	MA	\$178.10	0.10
120	MAYFLOWER CO-OPERATIVE BANK	MIDDLEBORO	MA	\$175.90	0.10
121	SOUTH COASTAL HOLDINGS MHC, INC	ROCKLAND	MA	\$174.85	0.10
	South Coastal Bank	Rockland	MA	\$174.85	
122	SCITUATE FEDERAL SAVINGS BANK	SCITUATE	MA	\$171.58	0.10
123	THE PITTSFIELD CO-OPERATIVE BANK	PITTSFIELD	MA	\$171.51	0.10
124	THE BRAINTREE CO-OPERATIVE BANK	BRAINTREE	MA	\$168.63	0.10
125	BERKSHIRE FINANCIAL SERVICES, INC.	LEE	MA	\$159.02	0.09
	Lee Bank	Lee	MA	\$159.02	
126	NATICK FEDERAL SAVINGS BANK	NATICK	MA	\$157.36	0.09
127	SOUTH ADAMS SAVINGS BANK	ADAMS	MA	\$155.96	0.09
128	DEAN CO-OPERATIVE BANK	FRANKLIN	MA	\$142.22	0.08
129	COMMONWEALTH NATIONAL BANK	WORCESTER	MA	\$140.24	0.08
130	NORTH BROOKFIELD SAVINGS BANK	NORTH BROOKFIELD	MA	\$138.13	0.08
131	HAVERHILL CO-OPERATIVE BANK	HAVERHILL	MA	\$137.24	0.08
132	FALMOUTH BANCORP, INC.	FALMOUTH	MA	\$135.74	0.08
	Falmouth Co-operative Ba	Falmouth	MA	\$135.74	
133	MONSON SAVINGS BANK	MONSON	MA	\$135.30	0.08
134	WEYMOUTH BANK	EAST WEYMOUTH	MA	\$133.60	0.08
135	SAUGUSBANK, A CO-OPERATIVE BANK	SAUGUS	MA	\$131.53	0.08
136	MILLBURY SAVINGS BANK	MILLBURY	MA	\$130.84	0.08
137	IPSWICH CO-OPERATIVE BANK	IPSWICH	MA	\$128.84	0.07
138	BEVERLY FINANCIAL, MHC	BEVERLY	MA	\$122.46	0.07
	Beverly Co-operative Ban	Beverly	MA	\$122.46	
139	THE NORTHAMPTON CO-OPERATIVE BANK	NORTHAMPTON	MA	\$122.29	0.07
140	WELLESLEY CO-OPERATIVE BANK	WELLESLEY	MA	\$121.15	0.07
141	ADAMS CO-OPERATIVE BANK	ADAMS	MA	\$120.91	0.07
142	WASHINGTON SAVINGS BANK	LOWELL	MA	\$120.90	0.07
143	BANK OF FALL RIVER, A CO-OPERATIVE BANK	FALL RIVER	MA	\$119.24	0.07
144	HOMETOWN BANK, A COOPERATIVE BANK	WEBSTER	MA	\$115.57	0.07
145	CHARLES SCHWAB CORPORATION, THE	san francisco 61	CA	\$114.40	0.07

Rank	<u>Institution</u>	City	State	Deposits	Percent
	U.S. Trust Company, Nati	Greenwich	CT	\$114.40	
146	PILGRIM CO-OPERATIVE BANK	COHASSET	MA	\$109.48	0.06
147	MARBLEHEAD SAVINGS BANK	MARBLEHEAD	MA	\$108.97	0.06
148	BARRE SAVINGS BANK	BARRE	MA	\$106.47	0.06
149	MECHANICS' CO-OPERATIVE BANK	TAUNTON	MA	\$106.44	0.06
150	ASIAN AMERICAN BANK AND TRUST COMPA	BOSTON	MA	\$105.23	0.06
151	MELROSE CO-OPERATIVE BANK	MELROSE	MA	\$103.98	0.06
152	THE MARTHA'S VINEYARD CO-OPERATIVE BANK	VINEYARD HAVEN	MA	\$99.52	0.06
153	BUTLER BANKA CO-OPERATIVE BANK	LOWELL	MA	\$99.34	0.06
154	MEDWAY CO-OPERATIVE BANK	MEDWAY	MA	\$99.13	0.06
155	FOXBORO FEDERAL SAVINGS	FOXBORO	MA	\$98.23	0.06
156	LOWELL CO-OPERATIVE BANK	LOWELL	MA	\$97.15	0.06
157	WAKEFIELD CO-OPERATIVE BANK	WAKEFIELD	MA	\$97.14	0.06
158	GLOUCESTER CO-OPERATIVE BANK	GLOUCESTER	MA	\$95.13	0.06
159	ISLAND BANCORP, INC.	EDGARTOWN	MA	\$95.05	0.06
	The Edgartown National B	Edgartown	MA	\$95.05	
160	MUTUAL FEDERAL SAVINGS BANK OF PLYMOUTH	WHITMAN	MA	\$92.74	0.05
161	MERCANTILE CAPITAL CORP	BOSTON	MA	\$92.73	0.05
	Mercantile Bank and Trus	Boston	MA	\$92.73	
162	ROCKPORT NATIONAL BANCORP, INC.	ROCKPORT	MA	\$92.52	0.05
	The Rockport National Ba	Rockport	MA	\$92.52	
163	EAST BRIDGEWATER SAVINGS BANK	EAST BRIDGEWATER	MA	\$92.23	0.05
164	LAFAYETTE FEDERAL SAVINGS BANK	FALL RIVER	MA	\$91.97	0.05
165	HYDE PARK CO-OPERATIVE BANK	HYDE PARK	MA	\$90.47	0.05
166	LEADER BANK, NATIONAL ASSOCIATION	ARLINGTON	MA	\$89.83	0.05
167	GEORGETOWN SAVINGS BANK	GEORGETOWN	MA	\$88.20	0.05
168	SOUTH SHORE MUTUAL HOLDING COMPANY	WEYMOUTH	MA	\$86.36	0.05
	South Shore Co-operative	Weymouth	MA	\$86.36	
169	SECURITY FEDERAL SAVINGS BANK	BROCKTON	MA	\$86.15	0.05
170	WRENTHAM CO-OPERATIVE BANK	WRENTHAM	MA	\$81.56	0.05
171	ONEUNITED BANK	BOSTON	MA	\$74.26	0.04
172	NORTH CAMBRIDGE CO-OPERATIVE BANK	CAMBRIDGE	MA	\$72.96	0.04
173	BANK OF EASTON, A CO-OPERATIVE BANK	NORTH EASTON	MA	\$70.84	0.04
174	STOUGHTON CO-OPERATIVE BANK	STOUGHTON	MA	\$69.02	0.04
175	HOLBROOK CO-OPERATIVE BANK	HOLBROOK	MA	\$68.83	0.04
176	MARLBOROUGH BANCORP	MARLBOR Ø ØGH	MA	\$68.14	0.04

	Deposit Data as of 6/20/01				
Rank	<u>Institution</u>	<u>City</u>	<u>State</u>	<u>Deposits</u>	Percent
	Marlborough Co-operative	Marlborough	MA	\$68.14	
177	METHUEN CO-OPERATIVE BANK	METHUEN	MA	\$67.44	0.04
178	NEW BEDFORD COMMUNITY BANCORP	NEW BEDFORD	MA	\$66.93	0.04
	Luzo Community Bank	New Bedford	MA	\$66.93	
179	NORTH ABINGTON CO-OPERATIVE BANK	ABINGTON	MA	\$65.65	0.04
180	CANTON CO-OPERATIVE BANK	CANTON	MA	\$65.15	0.04
181	FAMILY FEDERAL SAVINGS AND LOAN ASSOCIAT	FITCHBURG	MA	\$64.61	0.04
182	COLONIAL CO-OPERATIVE BANK	GARDNER	MA	\$64.43	0.04
183	ATHOL-CLINTON CO-OPERATIVE BANK	ATHOL	MA	\$62.45	0.04
184	EQUITABLE CO-OPERATIVE BANK	LYNN	MA	\$62.23	0.04
185	SHARON CO-OPERATIVE BANK	SHARON	MA	\$59.99	0.03
186	MILLBURY NATIONAL BANK	MILLBURY	MA	\$57.32	0.03
187	FIRST EASTERN BANKSHARES	ANDOVER	MA	\$55.61	0.03
	First Federal Savings Ba	Boston	MA	\$55.61	
188	BROOKLINE CO-OPERATIVE BANK	BROOKLINE	MA	\$54.20	0.03
189	DEDHAM CO-OPERATIVE BANK	DEDHAM	MA	\$54.17	0.03
190	AVON CO-OPERATIVE BANK	AVON	MA	\$51.48	0.03
191	WARE CO-OPERATIVE BANK	WARE	MA	\$49.77	0.03
192	GRANITE SAVINGS BANK	ROCKPORT	MA	\$44.08	0.03
193	COMMONWEALTH CO-OPERATIVE BANK	BOSTON	MA	\$43.15	0.02
194	THE LENOX NATIONAL BANK	LENOX	MA	\$41.48	0.02
195	SOUTHERN NEW HAMPSHIRE BANK AND TRU	SALEM	ИН	\$38.20	0.02
196	CHELSEA-PROVIDENT CO-OPERATIVE BANK	CHELSEA	MA	\$36.81	0.02
197	MEETINGHOUSE CO-OPERATIVE BANK	BOSTON	MA	\$35.96	0.02
198	MERRIMAC SAVINGS BANK	MERRIMAC	MA	\$34.14	0.02
199	BANKMALDEN, A CO-OPERATIVE BANK	MALDEN	MA	\$33.02	0.02
200	NATIONAL BANK OF GREECE S.A.	ATHENS		\$25.29	0.01
	Atlantic Bank of New Yor	New York	NY	\$25.29	
201	ROXBURY-HIGHLAND CO-OPERATIVE BANK	BOSTON	MA	\$23.89	0.01
202	BANCO COMERCIAL PORTUGUES, S.A.	OPORTO		\$23.72	0.01
	BCPBank, National Associ	Newark	NJ	\$23.72	
203	ECONOMY CO-OPERATIVE BANK	MERRIMAC	MA	\$23.69	0.01
204	CANAAN NATIONAL BANCORP, INC.	CANAAN	CT	\$19.48	0.01
	The Canaan National Bank	Canaan	CT	\$19.48	
205	BEACON FEDERAL	EAST SYRACUSE	NY	\$18.54	0.01
206	CATHAY GENERAL BANCORP	LOS ANGELES	CA	\$17.86	0.01
	Cathay Bank	Los Angeles	CA	\$17.86	
207	BRIDGEWATER CO-OPERATIVE BANK	BRIDGEWATER	MA	\$16.51	0.01
		00			

Rank	<u>Institution</u>	<u>City</u>	State	Deposits	Percent
208	SARGENT INVESTORS INC.	CRANSTON	RI	\$1.55	0.00
	Domestic Bank	Cranston	RI	\$1.55	
209	FMR CORP.	BOSTON	MA	\$0.52	0.00
	Fidelity Management Trus	Boston	MA	\$0.52	
210	MARSH MCLENNAN INC.	NEW YORK	NY	\$0.50	0.00
	Putnam Fiduciary Trust C	Boston	MA	\$0.50	
211	J.P. MORGAN CHASE & CO.	NEW YORK	NY	\$0.00	0.00
	J. P. Morgan Trust Compa	Los Angeles	CA	\$0.00	
ALI	L COMMERCIAL BANKING AND THRIF	Γ ORGANIZATIONS:	=	\$172,721.39	100.00%

Note:

State deposit data are in millions of dollars. Thrift deposits are weighted at 100 percent. The table is based on 6/30/04 deposit data. It reflects mergers and acquisitions completed by 6/30/04.

Sources: FDIC and OTS Reports of Condition.

New Hampshire

Rank	<u>Institution</u>	<u>City</u>	<u>State</u>	<u>Deposits</u>	Percent
1	PROVIDIAN NATIONAL BANK	TILTON	NH	\$9,117.57	31.05
2	ROYAL BANK OF SCOTLAND GROUP PLC, THE	EDINBURGH		\$5,942.81	20.24
	Cambridge Trust Company	Cambridge	MA	\$0.00	
	Citizens Bank New Hampsh	Manchester	NH	\$5,942.81	
3	BANKNORTH GROUP, INC.	PORTLAND	ME	\$4,121.31	14.03
	BankNorth, National Asso	Portland	ME	\$4,121.31	
4	BANK OF AMERICA CORPORATION	CHARLOTTE	NC	\$2,053.94	6.99
	Fleet National Bank	Providence	RI	\$2,053.94	
5	CHITTENDEN CORPORATION	BURLINGTON	VT	\$1,010.74	3.44
	Ocean National Bank	Kennebunk	ME	\$1,010.74	
6	SOVEREIGN BANCORP, INC.	WYOMISSING	PA	\$950.40	3.24
· ·	Sovereign Bank	Wyomissing	PA	\$950.40	3.24
_					
7	LSB FINANCIAL	LACONIA	NH	\$607.65	2.07
	Laconia Savings Bank	Laconia	NH	\$607.65	
8	NORTHWAY FINANCIAL, INC.	BERLIN	NH	\$479.25	1.63
	The Berlin City Bank	Berlin	NH	\$297.32	
	The Pemigewasset Nationa	Plymouth	NH	\$181.93	
9	NEW HAMPSHIRE THRIFT BANCSHARES	NEWPORT	NH	\$458.18	1.56
	Lake Sunapee Bank, FSB	Newport	NH	\$458.18	
10	MANULIFE FINANCIAL CORPORATION	TORONTO		\$382.02	1.30
	First Signature Bank and	Portsmouth	NH	\$382.02	
11	COMMUNITY BANK AND TRUST COMPANY	WOLFEBORO	NH	\$369.17	1.26
12	MASCOMA MUTUAL HOLDING COMPANY	LEBANON	NH	\$363.86	1.24
	Mascoma Savings Bank	Lebanon	NH	\$363.86	
13	MEREDITH VILLAGE SAVINGS BANK	MEREDITH	NH	\$337.89	1.15
14	SOUTHERN NEW HAMPSHIRE BANK AND TRU	SALEM	ИН	\$274.10	0.93
15	MERRIMACK COUNTY SAVINGS BANK	CONCORD	NH	\$253.54	0.86
16	CLAREMONT SAVINGS BANK	CLAREMONT	NH	\$237.25	0.81
17	GUARANTY BANCORP, INC.	WOODSVILLE	NH	\$213.04	0.73
	Woodsville Guaranty Savi	Woodsville	NH	\$213.04	
18	SAVINGS BANK OF WALPOLE	WALPOLE	NH	\$206.69	0.70
19	FEDERAL SAVINGS BANK	DOVER	NH	\$186.66	0.64
20	FRANKLIN SAVINGS BANK	FRANKLIN	NH	\$186.34	0.63
21	LEDYARD NATIONAL BANK	NORWICH	VT	\$183.84	0.63
22	CONNECTICUT RIVER BANCORP, INC.	CHARLESTOWN	NH	\$173.52	0.59
	Connecticut River Bank,	Springfield	VT	\$173.52	
23	CENTRIX BANK & TRUST	BEDFORD	NH	\$160.87	0.55
24	SUGAR RIVER SAVINGS BANK	NEWPORT	NH	\$158.02	0.54
25	PISCATAQUA SAVINGS BANK	PORTSMOUTH	NH	\$143.38	0.49
26	SALEM CO-OPERATIVE BANK	SALEM	NH	\$141.16	0.48
27	SIWOOGANOCK HOLDING COMPANY, INC., THE	LANCASTER	NH	\$117.46	0.40
	The Lancaster National B	Lancaster	NH	\$51.02	
	The Siwooganock Bank	Lancaster	NH	\$66.44	
28	FIRST COLEBROOK BANCORP, INC.	colebrook 66	NH	\$113.88	0.39

Rank	<u>Institution</u>	<u>City</u>	State	Deposits	Percent
	The First Colebrook Bank	Colebrook	NH	\$113.88	
29	BOW MILLS BANK AND TRUST	BOW	NH	\$110.60	0.38
30	PROFILE BANK, FSB	ROCHESTER	NH	\$99.48	0.34
31	VILLAGE FINANCIAL CORPORATION	GILFORD	NH	\$70.20	0.24
	Village Bank & Trust Com	Gilford	NH	\$70.20	
32	COMMUNITY GUARANTY CORPORATION	PLYMOUTH	NH	\$61.18	0.21
	Community Guaranty Savin	Plymouth	NH	\$61.18	
33	MONADNOCK COMMUNITY BANK	PETERBOROUGH	NH	\$34.32	0.12
34	FIRST IPSWICH BANCORP	IPSWICH	MA	\$24.66	0.08
	The First National Bank	Ipswich	MA	\$24.66	
35	PASSUMPSIC BANCORP	SAINT JOHNSBURY	VT	\$18.58	0.06
	Passumpsic Savings Bank	St. Johnsbury	VT	\$18.58	
36	LSB CORPORATION	NORTH ANDOVER	MA	\$0.67	0.00
	Lawrence Savings Bank	North Andover	MA	\$0.67	
37	BANK OF MONTREAL	MONTREAL		\$0.50	0.00
	Harris Bank (NH), Nation	Nashua	NH	\$0.50	
AL	ALL COMMERCIAL BANKING AND THRIFT ORGANIZATIONS:			\$29,364.72	100.00%

State deposit data are in millions of dollars. Thrift deposits are weighted at 100 percent. The table is based on 6/30/04 deposit data. It reflects mergers and acquisitions completed by 6/30/04. Note:

Sources: FDIC and OTS Reports of Condition.

RHODE ISLAND

Rank	<u>Institution</u>	<u>City</u>	State	Deposits	<u>Percent</u>
1	ROYAL BANK OF SCOTLAND GROUP PLC, THE	EDINBURGH		\$8,246.05	41.48
	Citizens Bank of Rhode I	Providence	RI	\$8,246.05	
2	BANK OF AMERICA CORPORATION	CHARLOTTE	NC	\$4,423.95	22.25
	Fleet National Bank Fleet Bank (RI), Nationa	Providence Providence	RI RI	\$4,343.52 \$80.44	
3	SOVEREIGN BANCORP, INC.	WYOMISSING	PA	\$1,873.20	9.42
	Sovereign Bank	Wyomissing	PA	\$1,873.20	
4	WASHINGTON TRUST BANCORP, INC.	WESTERLY	RI	\$1,287.76	6.48
	The Washington Trust Com	Westerly	RI	\$1,287.76	
5	METLIFE, INC.	NEW YORK	NY	\$1,022.04	5.14
	Metlife Bank, National A	Bridgewater	NJ	\$1,022.04	
6	BANCORP RHODE ISLAND, INC.	PROVIDENCE	RI	\$888.24	4.47
	Bank Rhode Island	Providence	RI	\$888.24	
7	BANK OF NEWPORT	NEWPORT	RI	\$676.23	3.40
8	CENTREVILLE SAVINGS BANK	WEST WARWICK	RI	\$546.95	2.75
9	WEBSTER FINANCIAL CORPORATION	WATERBURY	CT	\$212.97	1.07
	Webster Bank, National A	Waterbury	CT	\$212.97	
10	HOME LOAN FINANCIAL CORP.	WARWICK	RI	\$194.57	0.98
	Home Loan and Investment	Warwick	RI	\$194.57	
11	SARGENT INVESTORS INC.	CRANSTON	RI	\$150.28	0.76
	Domestic Bank	Cranston	RI	\$150.28	
12	NEWPORT FEDERAL SAVINGS BANK	NEWPORT	RI	\$121.21	0.61
13	WESTERLY SAVINGS BANK	WESTERLY	RI	\$52.54	0.26
14	MILFORD FEDERAL SAVINGS AND LOAN ASSOCIA	MILFORD	MA	\$43.41	0.22
15	BERKSHIRE FINANCIAL SERVICES, INC.	LEE	MA	\$38.08	0.19
	Freedom National Bank	Greenville	RI	\$38.08	
16	INDEPENDENCE BANK	EAST GREENWICH	RI	\$34.59	0.17
17	UNION FEDERAL SAVINGS BANK	NORTH PROVIDENCE	RI	\$30.43	0.15
18	BEACON BANCORP	TAUNTON	MA	\$18.22	0.09
	Bristol County Savings B	Taunton	MA	\$18.22	
19	MASSACHUSETTS STATE CARPENTERS	BOSTON	MA	\$10.44	0.05
	First Trade Union Bank	Boston	MA	\$10.44	
20	TALBOTS CLASSICS NATIONAL BANK	LINCOLN	RI	\$5.99	0.03
21	THE DIME SAVINGS BANK OF NORWICH	NORWICH	CT	\$4.08	0.02
22	J.P. MORGAN CHASE & CO.	NEW YORK	NY	\$0.00	0.00
	J. P. Morgan Trust Compa	Los Angeles	CA	\$0.00	
1	ALL COMMERCIAL BANKING AND THRIFT ORG	ANIZATIONS:		\$19,881.22	100.00%

Note: State deposit data are in millions of dollars. Thrift deposits are weighted at 100 percent.

The table is based on 6/30/04 deposit data. It reflects mergers and acquisitions completed by 6/30/04.

Sources: FDIC and OTS Reports of Condition.

VERMONT

Rank	<u>Institution</u>	City	State	<u>Deposits</u>	<u>Percent</u>
1	CHITTENDEN CORPORATION	BURLINGTON	VT	\$2,551.16	28.30
	Chittenden Trust Company	Burlington	VT	\$2,551.16	
2	BANKNORTH GROUP, INC.	PORTLAND	ME	\$1,607.61	17.84
	BankNorth, National Asso	Portland	ME	\$1,607.61	
3	CHARTER ONE FINANCIAL, INC.	CLEVELAND	ОН	\$867.81	9.63
	Charter One Bank, Nation	Cleveland	OH	\$867.81	
4	MERCHANTS BANCSHARES INC.	BURLINGTON	VT	\$818.04	9.08
	The Merchants Bank	Burlington	VT	\$818.04	
5	KEYCORP	CLEVELAND	OH	\$449.57	4.99
	Keybank National Associa	Cleveland	OH	\$449.57	
6	NORTHFIELD MHC	NORTHFIELD	VT	\$378.07	4.19
	Northfield Savings Bank	Northfield	VT	\$378.07	
7	UNION BANKSHARES, INC.	MORRISVILLE	VT	\$288.28	3.20
	Union Bank	Morrisville	VT	\$288.28	
8	PASSUMPSIC BANCORP	SAINT JOHNSBURY	VT	\$269.04	2.98
	Passumpsic Savings Bank	St. Johnsbury	VT	\$269.04	
9	FACTORY POINT BANCORP, INC.	MANCHESTER CENTER	VT	\$255.89	2.84
	The Factory Point Nation	Manchester Cente	VT	\$255.89	
10	COMMUNITY BANCORP.	DERBY	VT	\$253.05	2.81
	Community National Bank	Derby	VT	\$253.05	
11	MASCOMA MUTUAL HOLDING COMPANY	LEBANON	NH	\$177.55	1.97
	Mascoma Savings Bank	Lebanon	NH	\$177.55	
12	PEOPLES TRUST COMPANY OF ST. ALBANS	SAINT ALBANS	VT	\$174.74	1.94
13	MIDDLEBURY NATIONAL CORPORATION	MIDDLEBURY	VT	\$152.18	1.69
	The National Bank of Mid	Middlebury	VT	\$152.18	
14	LYNDONVILLE SAVINGS BANK AND TRUST	LYNDONVILLE	VT	\$120.80	1.34
15	COMMUNITY FINANCIAL, MHC	BENNINGTON	VT	\$119.29	1.32
	The Bank of Bennington	Bennington	VT	\$119.29	
16	THE BRATTLEBORO SLA, F.A.	BRATTLEBORO	VT	\$116.30	1.29
17	CENTRAL FINANCIAL CORPORATION	RANDOLPH	VT	\$107.08	1.19
	The Randolph National Ba	Randolph	VT	\$107.08	
18	WELLS RIVER SAVINGS BANK	WELLS RIVER	VT	\$94.90	1.05
19	FIRST BRANDON NATIONAL BANK	BRANDON	VT	\$76.02	0.84
20	FIRST COMMUNITY BANK	WOODSTOCK	VT	\$53.36	0.59
21	LEDYARD NATIONAL BANK	NORWICH	VT	\$35.38	0.39
22	THE FIRST NATIONAL BANK OF ORWELL	ORWELL	VT	\$22.50	0.25
23	CONNECTICUT RIVER BANCORP, INC.	CHARLESTOWN	NH	\$18.27	0.20
	Connecticut River Bank,	Springfield	VT	\$18.27	
24	TRUSTCO BANK CORP.	GLENVILLE	NY	\$6.78	0.08
	TrustCo Bank	Glenville	NY	\$6.78	
A	ALL COMMERCIAL BANKING AND THRIFT ORGA		\$9,013.66	100.00%	

Note: State deposit data are in millions of dollars. Thrift deposits are weighted at 100 percent.

The table is based on 6/30/04 deposit data. It reflects mergers and acquisitions completed by 6/30/04.

Sources: FDIC and OTS Reports of Condition.

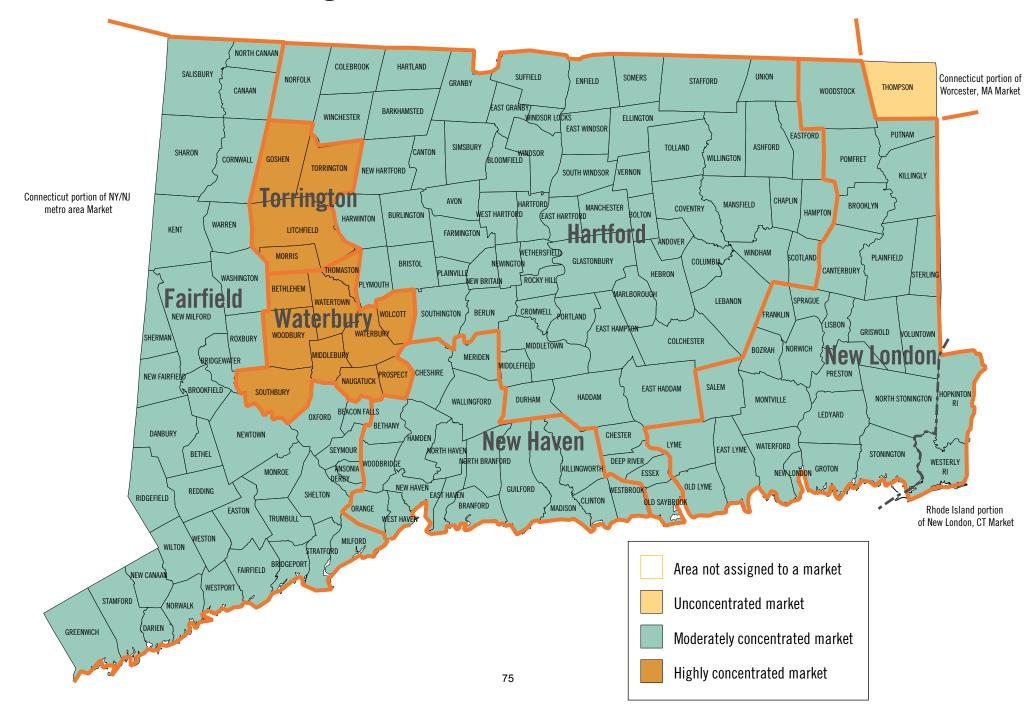
IV. New England Banking Market Maps And Definitions

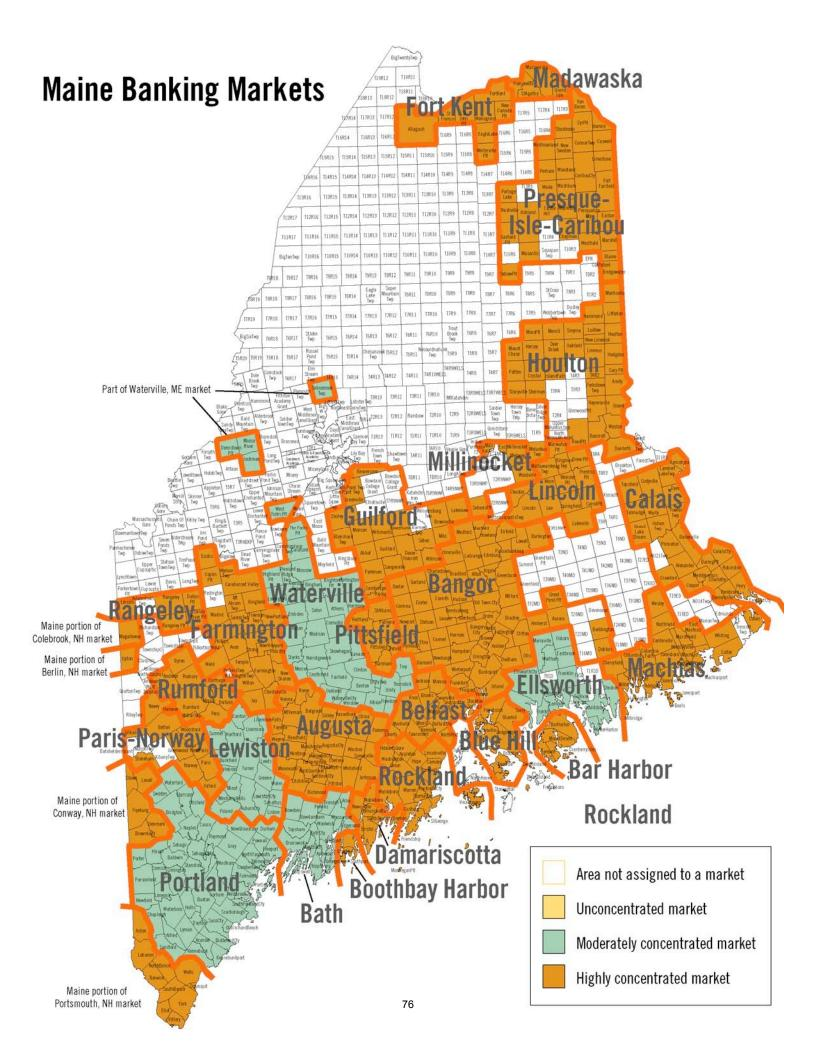
MARKET CONCENTRATION INFORMATION

The New England banking market maps have been shaded according to their level of concentration under the assumption of 100 percent thrift weight inclusion. Market concentration is measured by the Herfindahl-Hirschman Index (HHI), which is computed as the sum of each institution's squared market share of deposits. The Department of Justice defines market concentration level as follows: an unconcentrated market is one with an HHI below 1,000 points; a moderately concentrated market has an HHI between 1,000 and 1,800 points; and a highly concentrated market has an HHI of more than 1,800 points.

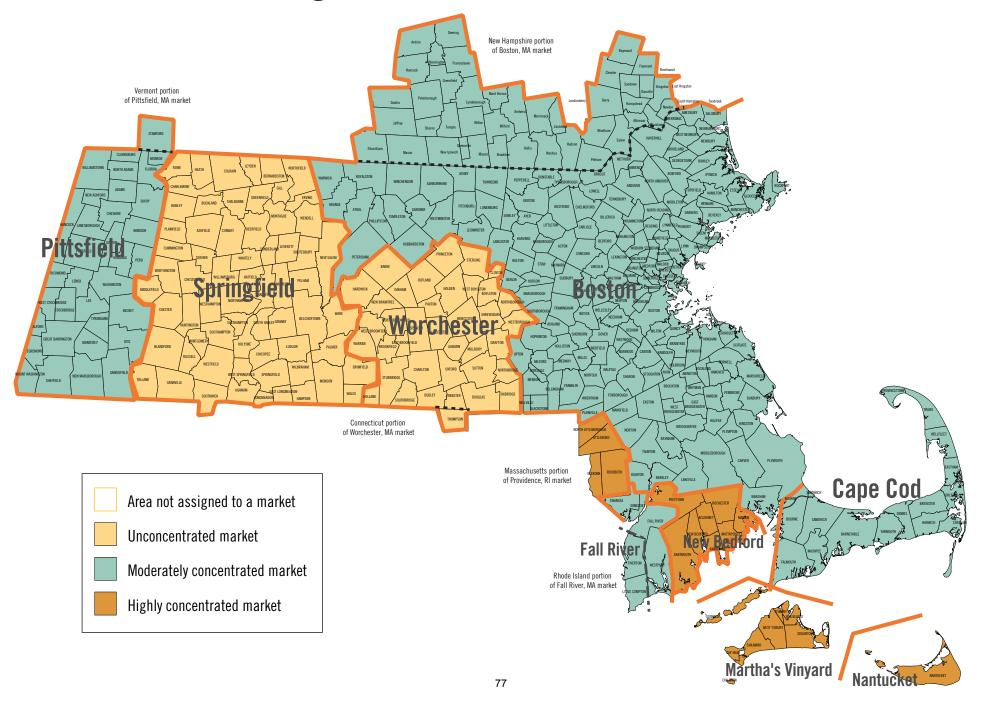
BANKING MARKET MAPS

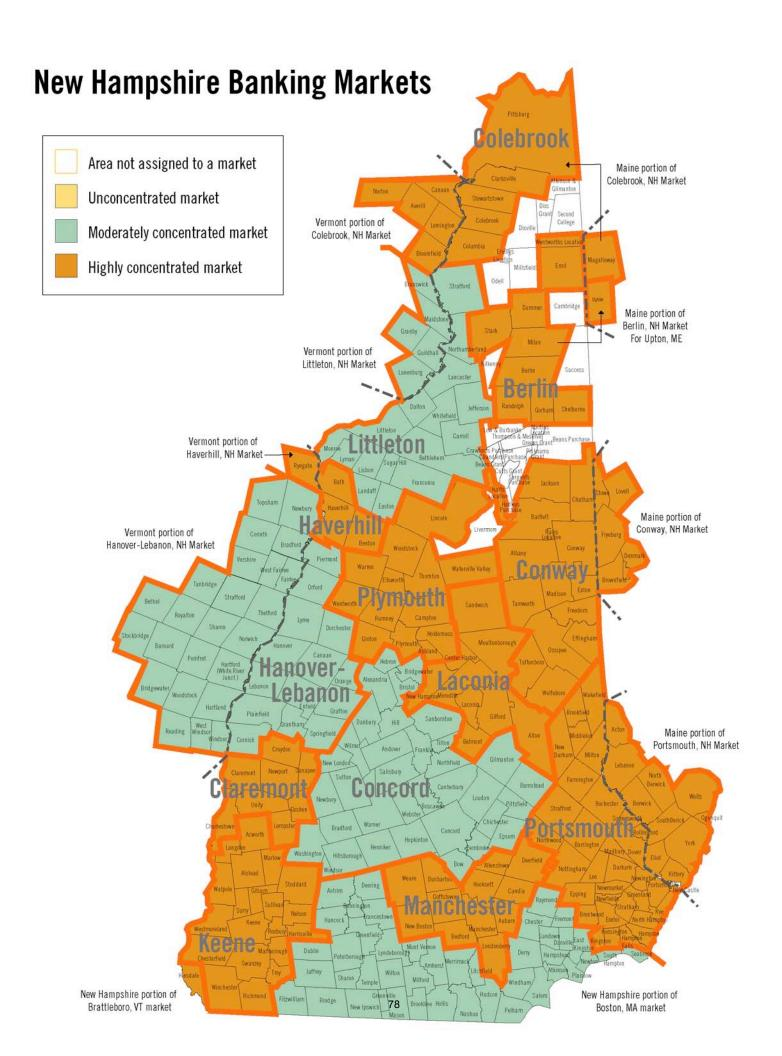
Connecticut Banking Markets



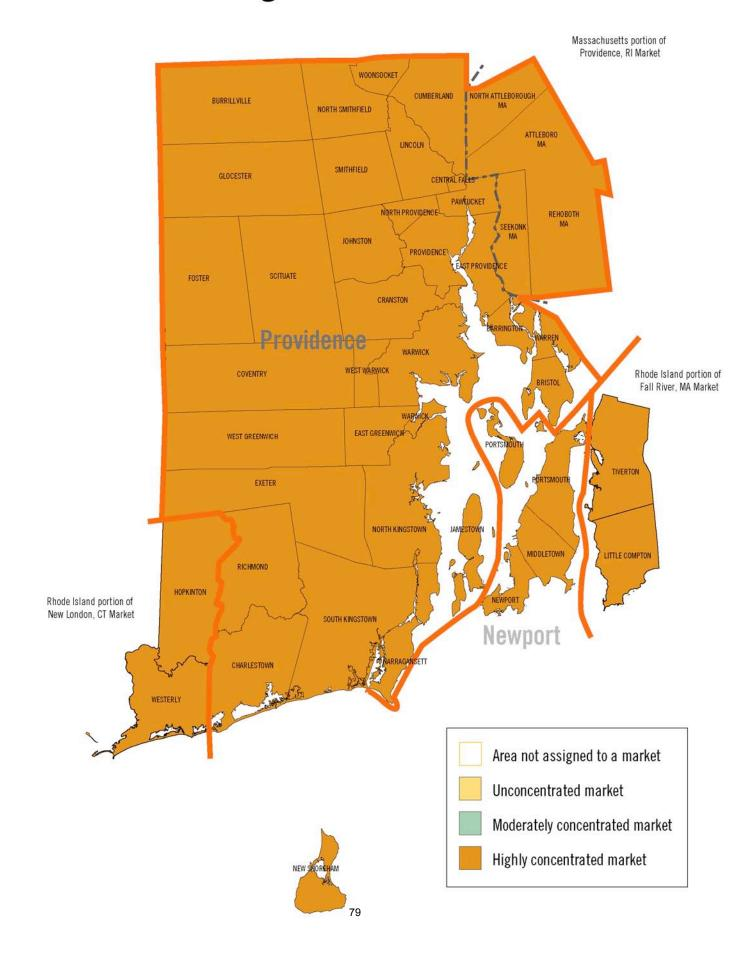


Massachusetts Banking Markets

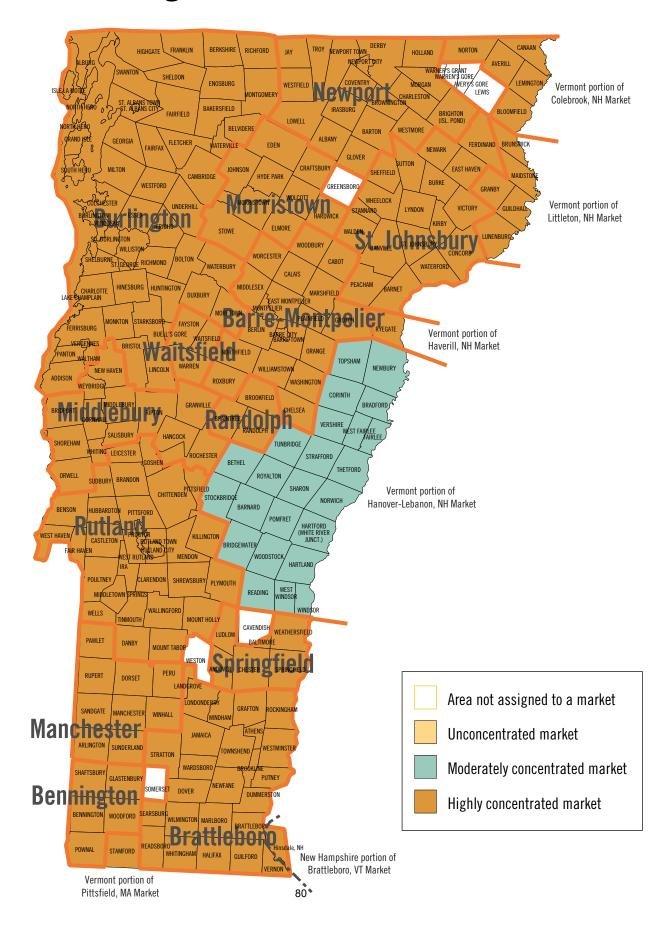




Rhode Island Banking Markets



Vermont Banking Markets



BANKING MARKET DEFINITIONS

CONNECTICUT BANKING MARKET DEFINITIONS:

Fairfield Area	This portion of Connecticut is included in the Second District's NY-NJ Metro Area banking Market.
Hartford	This definition is based on the Hartford RMA.
	Andover, Ashford, Avon, Barkhamsled, Berlin, Bloomfield, Bolton, Bristol City, Broad Brook, Burlington, Canton, Centerbrook, Chaplin, Chester, Colchester, Colebrook, Collinsville, Columbia, Coventry, Cromwell, Deep River, Durham, East Granby, East Haddam, East Hampton, East Hartford, East Windsor, Eastford, Ellington, Enfield, Essex, Farmington, Forestville, Glastonbury, Granby, Haddam, Hampton, Hartford City, Hartland, Hebron, Higganum, Kensington, Lebanon, Manchester, Mansfield, Marlborough, Middlefield, Middletown City, Moodus, New Britain City, New Hartford, Newington, North Windham, Old Saybrook, Plainville, Plantsville, Plymouth, Poquonock, Portland, Rockville City, Rocky Hill, Scotland, Simsbury, Somers, South Glastonbury, South Windsor, Southington, Southingtonboro, Stafford, Stafford Springs, Storrs, Storrs Mansfield, Suffield, Terryville, Thompsonville, Tolland, Union, Unionville, Vernon, Vernon-Rockville, Warehouse Point, Weatogue, West Hartford, West Suffield, West Willington, Wethersfield, Willimantic City, Willington, Winchester, Windham, Windsor, Windsor Locks, Winsted City
New Haven	New Haven RMA, in addition the town of Westbrook.
New London	This definition is based on the New London-Norwich RMA.
	CONNECTICUT PORTION: Baltic, Bozrah, Brooklyn, Canterbury, Central Village, Danielson, Dayville, East Lyme, Franklin, Gales Ferry, Griswold, Groton, Jewett City, Killingly, Ledyard, Lisbon, Lyme, Montville, Moosup, Mystic, New London City, Niantic, North Stonington, Norwich, Old Lyme, Old Mystic, Pawcatuck, Plainfield, Pomfret, Preston, Putnam, Salem, Sprague, Sterling, Stonington, Uncasville, Voluntown, Waterford, Woodstock RHODE ISLAND PORTION: Hopkinton and Westerly
Torrington	This definition is based on the Torrington RMA.
	Goshen, Harwinton, Litchfield, Morris, Torrington City
Waterbury	Waterbury RMA.

MAINE BANKING MARKET DEFINITIONS:

Augusta	This definition is based on the Augusta RMA.				
	Augusta City, Belgrade, Chelsea, China, Farmingdale, Fayette, Gardiner City, Hallowell, Hibberts Gore, Jefferson, Litchfield, Manchester, Monmouth, Mount Vernon, Palermo, Pittston, Randolph, Readfield, Richmond, Rome, Sidney, Somerville, Vassalboro, Vienna, Wayne, West Gardiner, Whitefield, Windsor, Winthrop				
Bangor	This definition is based on the Bangor RMA.				
	Alton, Amherst, Argyle, Aurora, Bangor City, Beddington, Bradford, Bradley, Brewer City, Bucksport, Burlington, Carmel, Charleston, Clifton, Corinna, Corinth/East Corinth, Deblois, Dedham, Dexter, Dixmont, East Central Penobscot UT, Eddington, Edinburg, Enfield, Etna, Exeter, Frankfort, Garland, Glenburn, Great Pond, Greenbush, Hampden, Hermon, Holden, Howland, Hudson, Kenduskeag, LaGrange, Levant, Lowell, Maxfield, Medford, Milford, Newburgh, Newport, Old Town, Orland, Orono, Orrington, Otis, Passadumkeag, Penobscot Indian Island Reservation, Plymouth, Prospect, Stetson, Veazie, Verona, Winterport				
Bar Harbor	The Hancock County townships of Bar Harbor, Cranberry Isles, Mount Desert, Northeast Harbor, Southwest Harbor, and Tremont				
Bath	This definition is based on the Brunswick-Bath RMA.				
	Alna, Arrowsic, Bath City, Bowdoin, Bowdoinham, Brunswick, Dresden, Edgecomb, Georgetown, Harpswell, Phippsburg, Topsham, West Bath, Westport, Wiscasset, and Woolwich				
Belfast	The city of Belfast and the Waldo County townships of Belmont, Brooks, Jackson, Knox, Liberty, Monroe, Montville, Morrill, Northport, Searsmont, Searsport, Stockton Springs, Swanville, and Waldo				
Blue Hill	Hancock County townships of Blue Hill, Brooklin, Brooksville, Castine, Deer Isle, Penobscot, Sedgwick, and Stonington				
Boothbay Harbor	The Lincoln County townships of Boothbay, Boothbay Harbor, and Southport				
Calais	The Washington County cities of Calais and Eastport, and the townships of Alexander, Baileyville, Baring, Charlotte, Codyville Pl., Cooper, Crawford, Dennysville, Grand Lake Stream Pl., Meddybemps, North Washington UT, Passamaquoddy Indian Township Reservation, Passamaquoddy Pleasant Point Reservation, Pembroke, Perry, Princeton, Robbinston, Talmadge, Topsfield, Vanceboro, Waite				
Damariscotta	Lincoln County townships of Bremen, Bristol, So. Bristol, Damariscotta, Newcastle, Nobleboro				

Ellsworth	Central Hancock UT, East Hancock UT, Ellsworth City, plus the Hancock County townships of Eastbrook, Franklin, Gouldsboro, Hancock, Lamoine, Mariaville, Osborn, Sorrento, Sullivan, Surry, Trenton, Waltham, and Winter Harbor; and the Washington County town of Steuben
Farmington	Franklin County townships of Avon, Cararabassett Valley, Chesterville, Coplin, East Central Franklin UT, Eutis, Farmington, Industry, Jay, Kingfield, Madrid, New Sharon, New Vineyard, Phillips, South Franklin UT, Strong, Temple, Weld, Wilton, and Wyman; the Somerset County township of New Portland
Fort Kent	Aroostook County townships of Allagash, Eagle Lake, Fort Kent, New Canada, St. Francis, St. John Pl., Wallagrass, and Winterville Pl.
Guilford	Piscataquis County townships of Abbot, Atkinson, Beaver Cove, Blanchard, Bowerbank, Brownville, Dover-Foxcroft, Greenville, Guilford, Lake ViewPl., Milo, Monson, Northeast Piscataquis UT, Northwest Piscataquis UT, Parkman, Sangerville, Sebec, Shirley, Southeast Piscataquis UT, and Willimantic; Somerset township of Cambridge and Ripley
Houlton	The Aroostook County townships of Amity, Bancroft, Cary Pl., Crystal, Dyer Brook, Hammond Pl., Haynesville, Hersey, Hodgdon, Houlton, Island Falls, Linneus, Littleton, Ludlow, Merrill, Monticello, Moro Pl., NewLimerick, Oakfield, Orient, Reed, Sherman, Smyrna, and Weston; the Washington County township of Danforth; and the Penobscot County townships of Mount Chase, Patten, and Stacyville
Lewiston	This definition is based on the Lewiston-Auburn RMA.
	Auburn City, Buckfield, Canton, Greene, Hartford, Hebron, Leeds, Lewiston City, Lisbon, Livermore, Livermore Falls, Mechanic Falls, Minot, Poland, Sabattus, Sumner, Turner, and Wales
Lincoln	The Penobscot County townships of Carroll Pl., Chester, Drew Pl., Kingman UT, Lakeville Pl., Lee, Lincoln, Mattamiscontis, Prentiss UT, Springfield, Webster, and Winn; Aroostook County township of Macwahoc Pl.
Machias	The Washington County townships of Addison, Beals, Centerville, Cherryfield Columbia, Columbia Falls, Cutler, East Central Washington UT, East Machias, Harrington, Jonesboro, Jonesport, Lupec, Machias, Machiasport, Marshfield, Milbridge, Northfield, Rogue Bluffs, Wesley, Whiting, and Whitneyville
Madawaska	Aroostook County townships of Frenchville, Grand Isle, Madawaska, and St. Agatha
Millinocket	Penobscot County townships of East Millinocket, Medway, Millinocket, North Penobscot UT, Seboeis Pl., South Aroostook UT, Woodville
Paris-Norway	Oxford County townships of Bethel, Gilead, Greenwood, Newry, Norway, Oxford, Paris, South Oxford UT, Stoneham, West Paris, and Woodstock

Pittsfield (ME)	The Waldo County township of Burnham; the Somerset County townships of Detroit, Hartland, Palmyra, Pittsfield, and St. Albans					
Portland	This definition is based on the Portland RMA.					
	Alfred, Arundel, Baldwin, Biddeford, Bridgton, Buxton, Cape Elizabeth, Casco, Cornish, Cumberland, Dayton, Durham, Falmouth, Freeport, Gorham, Gray, Harrison, Hiram, Hollis, Kennebunk, Kennebunkport, Limerick, Limington, Long Island, Lyman, Naples, New Gloucester, Newfield, North Yarmouth, Old Orchard Beach, Otisfield, Parsonsfield, Porter, Portland City, Pownal, Raymond, Saco, Sanford, Scarborough, Sebago, Shapleigh, South Portland City, Standish, Sweden, Waterboro, Waterford, Westbrook City, Windham, and Yarmouth					
Presque-Isle- Caribou	The Aroostook County townships of Ashland, Blaine, Bridgewater, Caribou, Castle Hill, Caswell Pl., Central Aroostook UT, Chapman, Connor, Cyr Pl., Easton, Fort Fairfield, Garfield Pl., Hamlin, Limestone, Mapleton, Mars Hill, Masardis, Nashville Pl., New Sweden, Northwest Aroostook UT, Oxbow Pl., Perham, Portage Lake, Presque Isle, Square Lake UT, Stockholm, Van Buren, Wade, Washburn, Westfield, Westmanland Pl., and Woodland					
Rangeley	Franklin County townships of Dallas Pl., North Franklin UT, Rangeley, Rangeley Pl., Sandy River Pl.; the Oxford County townships of Lincoln Pl. and North Oxford UT					
Rockland	The city of Rockland and the Knox County townships of Appleton, Camden, Cushing, Friendship, Hope, Owls Head, Rockport, St. George, Thomaston, South Thomaston, Union, Vinalhaven, Warren, and Washington; the Lincoln County township of Waldoboro					
Rumford	Oxford County townships of Andover, Dixfield, Hanover, Mexico, Milton, Peru, Roxbury, and Rumford, and the Franklin County townships of Byron and Carthage					
Waterville	This definition is based on the Waterville RMA.					
	Albion, Anson, Athens, Benton, Bingham, Brighton, Canaan, Caratunk, Central Somerset UT, Clinton, Cornville, Dennistown, Embden, Fairfield, Freedom, Harmony, Highland, Jackman, Madison, Mercer, Moose River, Moscow, Norridgewock, Northeast Somerset UT, Northwest Somerset UT, Oakland, Pleasant Ridge Pl., Seboomook Lake UT, Skowhegan, Smithfield, Solon, Starks, The Forks Pl., Thorndike, Troy, Unity UT, Unity, Waterville City, Wellington, West Forks Pl., and Winslow					

MASSACHUSETTS MARKET DEFINITIONS:

\Box	1_	
н	osto	n

This definition is based on the Boston RMA. MASSACHUSETTS PORTION: Abington, Acton, Allston, Amesbury, Andover, Arlington, Ashburnham, Ashby, Ashland, Athol, Auburndale, Avon, Ayer, Bedford, Bellingham, Belmont, Berkley, Berlin, Beverly City, Billerica, Blackstone, Bolton, Boston City, Boxboro, Boxford, Braintree, Bridgewater, Brighton, Brockton City, Brookline, Burlington, Cambridge, Canton, Carlisle, Carver, Charlestown, Chelmsford, Chelsea, Chester, Chestnut Hill, Cochituate, Cohasset, Concord, Danvers, Dedham, Dighton, Dorceshter, Dover, Dracut, Dunstable, Duxbury, East Bridgewater, Easton, Essex, Everett, Fitchburg City, Foxboro, Framingham, Franklin, Fremont, Gardner City, Georgetown, Glouchester City, Groton, Grove Hall, Groveland, Halifax, Hamilton, Hanover, Hanson, Harvard, Haverhill City, Hingham, Holbrook, Holliston, Hopedale, Hopkinton, Hubbardston, Hudson, Hull, Hyde Park, Ipswich, Jamaica Plain, Kingston, Lakeville, Lancaster, Lawrence City, Leominster City, Lexington, Lincoln, Littleton, Lowell City, Lunenburg, Lynn, Lynnfield, Malden, Manchester, Manomet, Mansfield, Marblehead, Marlborough City, Marshfield, Mattapan, Maynard, Medfield, Medford, Medway, Melrose, Mendon, Merrimac, Methuen, Middleboro, Middleton, Milford, Millis, Millville, Milton, Nahant, Natick, Needham, Newbury, Newburyport City, Newton City, Newtonville, Norfolk, North Abington, North Andover, North Reading, Norton, Norwell, Norwood, Orange, Peabody City, Pembroke, Pepperell, Petersham, Phillipston, Plainville, Plymouth, Plympton, Quincy, Randolph, Raynham, Reading, Readville, Revere, Rockland, Rockport, Rowley, Roxbury, Royalston, Salem City, Salisbury, Saugus, Scituate, Sharon, Sherborn, Shirely, Somerville, Southborough, Stoneham, Stoughton, Stow, Sudbury, Swampscott, Taunton City, Templeton, Tewksbury, Topsfield, Townsend, Tyngsboro, Upton, Waban, Wakefield, Walpole, Waltham City, Wareham, Warwick, Watertown, Wayland, Wellesley, Wentham, West Bridgewater, West Newbury, Westford, Westminster, Weston, Westwood, Weymouth, Whitman, Wilmington, Winchendon, Winchester, Winthrop, Woburn, Wollaston, Wrenthan; NEW HAMPSHIRE PORTION: Amherst, Antrim, Atkinson, Bennington, Brookline, Chester, Danville, Deering, Derry, Dublin, East Hamstead, Fitzwilliam, Francestown, Fremont, Greenfield, Greenville, Hampstead, Hancock, Hollis, Hudson, Jaffrey, Kingston, Litchfield, Lyndeboro, Mason, Merrimac, Milford, Mont Vernon, Nashua City, New Ipswich, Newton, Pelham, Peterborough, Plaistow, Raymond, Rindge, Salem, Sandown, Seabrook, Sharon, South Hampton, South Nashua, Temple, Wilton, Windham

Cape Cod	Barnstable County
Fall River	Fall River RMA (composed of towns in Massachusetts and Rhode Island).
Martha's Vineyard	Dukes County
Nantucket	Nantucket County
New Bedford	New Bedford RMA
Pittsfield (MA)	This definition is based on the Pittsfield RMA. MASSACHUSETTS PORTION: Adams, Alford, Becket, Cheshire, Clarksburg, Dalton, Egremont, Florida, Great Barrington, Hancock, Hinsdale, Lanesboro, Lee, Lenox, Monroe, Monterey, Mount Washington, New Ashford, New Marlborough, North Adams, Otis, Peru, Pittsfield City, Richmond, Sandisfield, Savoy, Sheffield, South

Egremont, Stockbridge, Tyringham, Washington, West Stockbridge, Williamstown, Windsor.

VERMONT PORTION: Stamford

Springfield (MA)

This definition is based on the Springfield RMA.

Agawam, Amherst, Ashfield, Belchertown, Bernardston, Blanford, Brimfield, Buckland, Charlemont, Chester, Chesterfield, Chicopee City, Colrain, Conway, Cummington, Deerfield, Easthampton, East Longmeadow, East Springfield, Erving, Florence, Gill, Granby, Greenfield, Feeding Hills, Goshen, Granville, Hadley, Hampden, Hatfield, Hawley, Haydenville, Heath, Holland, Holyoke City, Huntington, Indian Orchard, Leverett, Leyden, Longmeadow, Ludlow, Middlefield, Monson, Montgomery, New Salem, Northampton City, Northfield, Palmer, Pelham, Plainfield, Rowe, Russell, Shelburne, Shelburne Falls, Shutesbury, Springfield City, South Deerfield, South Hadley, Southampton, Southwick, Sunderland, Three Rivers, Tolland, Turner Falls, Wales, Ware, Wendell, Westfield City, Westhampton, West Springfield, Whately, Wilbraham, Williamsburg, Worthington

Worcester

This definition is based on the Worcester RMA. MASSACHUSETTS PORTION: Auburn, Barre, Boylston, Brookfield, Charlton, Clinton, Douglas, Dudley, East Brookfield, East Douglas, Grafton, Hardwick, Holden, Leicester, Millbury, New Braintree, Northboro, North Brookfield, North Grafton, Northbridge, Oakham, Oxford, Paxton, Princeton, Rochdale, Rutland, Shrewsbury, Southbridge, Spencer, Sterling, Sturbridge, Sutton, Uxbridge, Warren, Webster, Westboro, West Brookfield, West Boylston, Whitinsville, Worcester City.

CONNECTICUT PORTION: Thompson

NEW HAMPSHIRE MARKET DEFINITIONS:

Berlin	The City of Berlin and the towns of Dummer, Gorham, Milan, Randolph, and Shelburne in Coos County MAINE PORTION: The town of Upton
Claremont	Sullivan County townships of Claremont, Charlestown, Croydon, Goshen, Lempster, Newport, Sunapee, and Unity
Colebrook	Coos County townships of Clarksville, Colebrook, Columbia, Pittsburg, Stewartston, and West Stewartston MAINE PORTION: Magalloway PI. in Oxford County VERMONT PORTION: The towns of Averill, Bloomfield, Canaan, Lemington, and Norton
Concord	This definition is based on the Concord RMA.
	Alexandria, Andover, Barnstead, Boscawen, Bow, Bradford, Bridgewater, Bristol, Canterbury, Chichester, Contoocook, Concord City, Danbury, Epsom, Franklin, Gilmanton, Hebron, Henniker, Hill, Hillsborough, Hopkinton, Loudon, New London, Newbury, Northfield, Pembroke, Penacook, Pittsfield, Salisbury, Sanbornton, Suncook, Sutton, Tilton, Warner, Washington, Webster, Windsor, and Wilmot
Conway	Carroll County townships of Albany, Bartlett, Center Conway, Chatham, Conway, Eaton, Effingham, Freedom, Glen, Hale's Location, Hart's Location, Jackson, Madison, Melvin Village, North Conway, Ossipee, Tamworth, Tuftonboro, Wolfeboro, and Wolfeboro Falls MAINE PORTION: The towns of Brownfield, Denmark, Fryeburg, Lovell, and Stow
Hanover-Lebanon	Grafton County towns of Canaan, Dorchester, Enfield, Grafton, Hanover, Lebanon, Lyme, Orange, Orford, Piermont, and West Lebanon; the Sullivan County towns of Cornish, Cornish Flat, Grantham, Plainfield, and Springfield VERMONT PORTION: The Orange County towns of Bradford, Corinth, East Thetford, Fairlee, Newbury, South Strafford, Strafford, Thetford, Topsham, Tunbridge, Vershire, Wells River, and West Fairlee; and the Windsor County towns of Barnard, Bethel, Bridgewater, Hartford, Hartland, Norwich, Pomfret, Quechee, Reading, Royalton, Sharon, South Royalton, Stockbridge, West Windsor, White River Junction, Windsor, and Woodstock
Haverhill	NEW HAMPSHIRE PORTION: The Grafton County towns of Bath, Benton, Haverhill, and Woodsville VERMONT PORTION: The town of Ryegate
Keene	The Cheshire County towns of Alstead, Chesterfield, Gilsum, Harrisville, Keene City, Marlborough, Marlow, Nelson, North Swanzey, Richmond, Roxbury, Stoddard, Sullivan, Surry, Swanzey, Troy, Walpole, West Chesterfield, Westmoreland, and Winchester; the Sullivan County towns of Acworth and Langdon
Laconia	The Belknap County towns of Alton, Belmont, Center Harbor, Gilford, Laconia, Meredith, New Hampton; the Carroll County towns of Moultonborough and Sandwich

Littleton	NEW HAMPSHIRE PORTION: The towns of Bethlehem, Easton, Franconia, Landaff, Lisbon, Littleton, Lyman, Monroe, and Sugar Hill in Grafton County, and the towns of Carroll, Dalton, Groveton, Jefferson, Lancaster, Northumberland, Stratford, and Whitefield in Coos County VERMONT PORTION: The Essex County towns of Brunswick, Granby, Guildhall, Lunenburg, and Maidstone
Manchester	This definition is based on the Manchester RMA. Allenstown, Auburn, Bedford, Candia, Deerfield, Dunbarton, Goffstown, Hooksett, Londonderry, Manchester City, New Boston, and Weare
Plymouth	The Grafton County towns of Ashland, Campton, Ellsworth, Groton, Holderness, Lincoln, North Woodstock, Plymouth, Rumney, Thornton, Warren, Waterville Valley, Wentworth, and Woodstock
Portsmouth	This definition is based on the Portsmouth-Dover-Rochester RMA. NEW HAMPSHIRE PORTION: Barrington, Brentwood, Brookfield, Dover City, Durham, East Kingston, Epping, Exeter, Farmington, Greenland, Hampton, Hampton Falls, Kensington, Lee, Madbury, Middleton, Milton, New Castle, New Durham, Newington, Newmarket, Newfields, North Hampton, Northwood, Nottingham, Porstmouth City, Rochester City, Rollinsford, Rye, Sanbornville, Seabrook, Somersworth City, Strafford, Stratham, and Wakefield MAINE PORTION: Acton, Berwick, Eliot, Kennebunk. Kittery, Lebanon, North Berwick, Ogunquit, South Berwick, Wells, and York

RHODE ISLAND MARKET DEFINITIONS:

Newport	Newport RMA
Providence	Providence – Warwick RMA (composed of towns in Rhode Island and Massachusetts

VERMONT MARKET DEFINITIONS:

Barre-Montpelier	The town of Groton in Caledonia County; the towns of Chelsea, Orange, and Williamstown in Orange County; and the towns of Barre, Berlin, Cabot, Calais, East Montpelier, Marshfield, Middlesex, Montpelier, Northfield, Plainfield, Roxbury, South Barre, Washington, Woodbury, and Worcester in Washington County
Bennington	The Bennington County towns of Bennington, Glastenbury, North Bennington, Pownal, Shaftsbury, and Woodford
Brattleboro	VERMONT PORTION: The towns of Bellows Falls, Brattleboro, Brookline, Dummerston, Guilford, Halifax, Londonderry, Marlboro, Newfane, Putney, Rockingham, Townsend, Vernon and Wilmington in Windham County NEW HAMPSHIRE PORTION: The town of Hinsdale
Burlington	This definition is based on the Burlington RMA. Franklin County and Addison, Alburg, Belvidere, Bolton, Bristol, Buel's Gore, Burlington City, Cambridge, Charlotte, Colchester, Duxbury, Essex, Essex Junction, Ferrisburg, Grand Isle, Hinesburg, Huntington, Isle La Motte, Jeffersonville, Jericho, Lincoln, Milton, Monkton, Moretown, North Hero, Panton, Richmond, St. George, Shelburne, South Burlington, South Hero, Starksboro, Underhill, Vergennes, Waltham, Waterbury, Waterville, Westford, Williston, and Winooski City
Manchester (VT)	The Bennington County towns of Arlington, Bondville, Dorset, Manchester, Manchester Center, Peru, Rupert, Sandgate, Sunderland, and Winhall, plus the towns of Pawlet and West Pawlet of Rutland County
Middlebury	The Addison County townships of Bridport, Cornwall, Granville, Hancock, Middlebury, New Haven, Orwell, Ripton, Salisbury, Shoreham, Weybridge, and Whiting; the Windsor County township of Rochester
Morristown	The Caledonia County town of Hardwick; the Orleans County town of Craftsbury; and the Lamoille County towns of Eden, Elmore, Hyde Park, Johnson, Morristown, Morrisville, Stowe, and Wolcott
Newport	The Orleans County towns of Albany, Barton, Brighton, Brownington, Charleston, Coventry, Derby, Derby Line, Glover, Holland, Irasburg, Island Pond, Jay, Lowell, Morgan, Newport, Troy, Westfield, and Westmore
Randolph	The Orange County towns of Braintree, Brookfield, and Randolph
Rutland	The towns of Goshen and Leicester in Addison County; the towns of Benson, Brandon, Castleton, Chittenden, Clarendon, Danby, Fairhaven, Hubbardton, Ira, Killington, Mendon, Middletown Springs, Mount Holly, Mount Tabor, Pittsfield, Pittsford, Poultney, Proctor, Rutland, Shrewsbury, Sudbury, Tinmouth, Wallingford, Wells, West Haven, and West Rutland in Rutland County; and the town of Plymouth in Windsor County
St. Johnsbury	The Caledonia County towns of Barnet, Burke, Danville, Kirby, Lyndon, Lyndonville, Newark, Peacham, Sheffield, St. Johnsburry, Stannard, Sutton, Walden, Waterford, Wheelock, plus the Essex County towns of Concord, East Haven, Ferdinand, and Victory

Springfield (VT)	The towns of Andover, Baltimore, Chester, Ludlow, Springfield, and Wethersfield in Windsor County
Waitsfield	The towns of Fayston, Waitsfield, and Warren in Washington County

V. New England Banking Market Tables

CONNECTICUT

Hartford, CT Banking Market (For Commercial Bank And Thrift Organizations- 6/30/04)

			_		100 % Thrift Weight		50 % Thrift Weight		
Rank Name	City	State	Market Deposits	Market Share	Rank	Market Deposits	Market Share		
1 BANK OF AMERICA CORPORATION	CHARLOTTE	NC	\$9,661.12	36.10	1	\$9,661.12	41.56		
FLEET NATIONAL BANK	PROVIDENCE	RI	\$9,661.12						
2 WEBSTER FINANCIAL CORPORATION	WATERBURY	CT	\$4,243.90	15.86	2	\$4,243.90	18.25		
WEBSTER BANK, NATIONAL ASSOCIATION	WATERBURY	CT	\$4,243.90						
3 NEWALLIANCE BANCSHARES, INC.	NEW HAVEN	CT	\$2,080.74	7.78	3	\$2,080.74	8.95		
NEWALLIANCE BANK	NEW HAVEN	CT	\$2,080.74						
4 BANKNORTH GROUP, INC.	PORTLAND	ME	\$1,784.06	6.67	4	\$1,784.06	7.67		
BANKNORTH, NATIONAL ASSOCIATION	PORTLAND	ME	\$1,784.06						
5 PEOPLE'S MUTUAL HOLDINGS	BRIDGEPORT	CT	\$1,697.23	6.34	5	\$848.62	3.65		
PEOPLE'S BANK	BRIDGEPORT	CT	\$1,697.23						
6 SOVEREIGN BANCORP, INC.	WYOMISSING	PA	\$1,311.60	4.90	7	\$655.80	2.82		
SOVEREIGN BANK	WYOMISSING	PA	\$1,311.60						
7 LIBERTY BANK	MIDDLETOWN	CT	\$1,216.94	4.55	8	\$608.47	2.62		
8 ROYAL BANK OF SCOTLAND GROUP PLC, THE	EDINBURGH		\$768.30	2.87	6	\$768.30	3.30		
CITIZENS BANK OF CONNECTICUT	NEW LONDON	CT	\$768.30						
9 CHARTER OAK COMMUNITY BANK CORP.	ROCKVILLE	CT	\$631.93	2.36	9	\$315.97	1.36		
ROCKVILLE BANK	VERNON ROCKVILLE	CT	\$631.93						
10 FARMINGTON SAVINGS BANK	FARMINGTON	CT	\$626.45	2.34	10	\$313.22	1.35		
11 WACHOVIA CORPORATION	CHARLOTTE	NC	\$292.55	1.09	11	\$292.55	1.26		
WACHOVIA BANK, NATIONAL ASSOCIATION	CHARLOTTE	NC	\$292.55						
12 SI BANCORP, INC.	WILLIMANTIC	CT	\$257.43	0.96	16	\$128.72	0.55		
SAVINGS INSTITUTE	WILLIMANTIC	CT	\$257.43						
13 WINDSOR FEDERAL, MHC	WINDSOR	CT	\$193.08	0.72	18	\$96.54	0.42		
WINDSOR FEDERAL SAVINGS AND LOAN ASSOCIA	WINDSOR	CT	\$193.08						
14 THE SIMSBURY BANK & TRUST COMPANY	SIMSBURY	CT	\$179.68	0.67	12	\$179.68	0.77		
15 CONNECTICUT MUTUAL HOLDING COMPANY	WINSTED	СТ	\$179.01	0.67	19	\$89.51	0.39		
NORTHWEST COMMUNITY BANK	WINSTED	CT	\$179.01						
16 NEW ENGLAND BANCSHARES	ENFIELD	CT	\$172.24	0.64	20	\$86.12	0.37		
ENFIELD FEDERAL SAVINGS AND LOAN ASSOCIA	ENFIELD	CT	\$172.24						
17 PRUDENTIAL FINANCIAL	NEWARK	NJ	\$172.08	0.64	21	\$86.04	0.37		
PRUDENTIAL BANK & TRUST, FSB	HARTFORD	CT	\$172.08						
18 FIRST CITY BANK	NEW BRITAIN	CT	\$168.28	0.63	13	\$168.28	0.72		
19 THE FIRST NATIONAL BANK OF SUFFIELD	SUFFIELD	СТ	\$150.51	0.56	14	\$150.51	0.65		

Hartford, CT Banking Market

(For Commercial Bank And Thrift Organizations- 6/30/04)

					100 % Thri	ft Weight	50 % Thrift Weig		<u>ght</u>
Rank Name	City	State	Market Deposits	Market Share	Rank	Market Deposits	Market Share		
20 STAFFORD SAVINGS BANK	STAFFORD SPRINGS	СТ	\$146.45	0.55	23	\$73.22	0.31		
21 HUDSON UNITED BANCORP	MAHWAH	NJ	\$138.84	0.52	15	\$138.84	0.60		
HUDSON UNITED BANK	MAHWAH	NJ	\$138.84						
22 ESSEX SAVINGS BANK	ESSEX	CT	\$125.70	0.47	24	\$62.85	0.27		
23 THOMASTON SAVINGS BANK	THOMASTON	CT	\$101.25	0.38	25	\$50.63	0.22		
24 VALLEY BANK	BRISTOL	CT	\$97.59	0.36	17	\$97.59	0.42		
25 COLLINSVILLE SAVINGS SOCIETY	CANTON	CT	\$81.38	0.30	26	\$40.69	0.18		
26 CHARTER ONE FINANCIAL, INC.	CLEVELAND	ОН	\$74.73	0.28	22	\$74.73	0.32		
CHARTER ONE BANK, NATIONAL ASSOCIAT	CLEVELAND	ОН	\$74.73						
27 THE TORRINGTON SAVINGS BANK	TORRINGTON	CT	\$54.70	0.20	28	\$27.35	0.12		
28 CONNECTICUT RIVER COMMUNITY BANK	WETHERSFIELD	CT	\$37.35	0.14	27	\$37.35	0.16		
29 PEYTON STREET FINANCIAL SERVICES CORP.	FARMINGTON	CT	\$35.38	0.13	31	\$17.69	0.08		
INSURBANC	FARMINGTON	CT	\$35.38						
30 URBAN FINANCIAL GROUP, INC.	BRIDGEPORT	CT	\$25.29	0.09	29	\$25.29	0.11		
THE COMMUNITY'S BANK	BRIDGEPORT	CT	\$25.29						
31 EASTERN FEDERAL BANK	NORWICH	CT	\$21.95	0.08	32	\$10.98	0.05		
32 IRON BANCSHARES, INC.	SALISBURY	CT	\$21.12	0.08	30	\$21.12	0.09		
THE NATIONAL IRON BANK	SALISBURY	CT	\$21.12						
33 THE CONNECTICUT BANK AND TRUST COMP	HARTFORD	CT	\$8.77	0.03	33	\$8.77	0.04		
34 CHARLES SCHWAB CORPORATION, THE	SAN FRANCISCO	CA	\$3.24	0.01	34	\$3.24	0.01		
U.S. TRUST COMPANY, NATIONAL ASSOCI	GREENWICH	CT	\$3.24						
35 BANKERS' BANK, NORTHEAST	GLASTONBURY	CT	\$0.00	0.00	35	\$0.00	0.00		
_			\$26,760.88	100.00%	;	\$23,248.48	100.00%		
			. ,			. ,			
HERFINDAHL-HIRS	SCHMAN INDEX:		1,	,770		2,247			

Note: The table is based on 6/30/04 FDIC and OTS Summary of Deposits data (dollars in millions). It reflects all mergers and bank holding company acquisitions completed by 6/30/04. Holding companies with at least one commercial bank subsidiary are always considered commercial banking organizations, even in markets where only their thrift(s) operate.

New Haven, CT Banking Market (For Commercial Bank And Thrift Organizations- 6/30/04)

		_	100 % Thri	ft Weight	50 % Thrift Weight		
ank Name	City	State	Market Deposits	Market Share	Rank	Market Deposits	Marke Share
1 NEWALLIANCE BANCSHARES, INC.	NEW HAVEN	СТ	\$1,925.42	18.64	1	\$1,925.42	20.33
NEWALLIANCE BANK	NEW HAVEN	CT	\$1,925.42				
2 WACHOVIA CORPORATION	CHARLOTTE	NC	\$1,726.75	16.71	2	\$1,726.75	18.23
WACHOVIA BANK, NATIONAL ASSOCIATION	CHARLOTTE	NC	\$1,726.75				
3 BANK OF AMERICA CORPORATION	CHARLOTTE	NC	\$1,546.12	14.96	3	\$1,546.12	16.32
FLEET NATIONAL BANK	PROVIDENCE	RI	\$1,546.12				
4 WEBSTER FINANCIAL CORPORATION	WATERBURY	CT	\$1,036.45	10.03	4	\$1,036.45	10.94
WEBSTER BANK, NATIONAL ASSOCIATION	WATERBURY	CT	\$1,036.45				
5 PEOPLE'S MUTUAL HOLDINGS	BRIDGEPORT	CT	\$1,022.48	9.90	7	\$511.24	5.40
PEOPLE'S BANK	BRIDGEPORT	CT	\$1,022.48				
6 ROYAL BANK OF SCOTLAND GROUP PLC, THE	EDINBURGH		\$944.12	9.14	5	\$944.12	9.97
CITIZENS BANK OF CONNECTICUT	NEW LONDON	CT	\$944.12				
7 HUDSON UNITED BANCORP	MAHWAH	NJ	\$719.81	6.97	6	\$719.81	7.60
HUDSON UNITED BANK	MAHWAH	NJ	\$719.81				
8 NORTH FORK BANCORPORATION, INC.	MELVILLE	NY	\$368.05	3.56	8	\$368.05	3.89
SUPERIOR SAVINGS OF NEW ENGLAND, NA	BRANFORD	CT	\$368.05				
9 THE GUILFORD SAVINGS BANK	GUILFORD	CT	\$327.70	3.17	9	\$163.85	1.73
10 LIBERTY BANK	MIDDLETOWN	CT	\$268.10	2.59	10	\$134.05	1.42
11 J.P. MORGAN CHASE & CO.	NEW YORK	NY	\$104.73	1.01	11	\$104.73	1.11
JPMORGAN CHASE BANK	NEW YORK CITY	NY	\$104.73				
12 BANKNORTH GROUP, INC.	PORTLAND	ME	\$76.77	0.74	12	\$76.77	0.81
BANKNORTH, NATIONAL ASSOCIATION	PORTLAND	ME	\$76.77				
13 SOVEREIGN BANCORP, INC.	WYOMISSING	PA	\$67.25	0.65	16	\$33.63	0.30
SOVEREIGN BANK	WYOMISSING	PA	\$67.25				
14 SOUTHERN CONNECTICUT BANCORP, INC	NEW HAVEN	CT	\$52.95	0.51	13	\$52.95	0.50
THE BANK OF SOUTHERN CONNECTICUT	NEW HAVEN	CT	\$52.95				
15 CASTLE BANK & TRUST COMPANY	MERIDEN	CT	\$41.32	0.40	14	\$41.32	0.44
16 THE APPLE VALLEY BANK & TRUST COMPA	CHESHIRE	CT	\$36.76	0.36	15	\$36.76	0.39
17 PRIME BANK	ORANGE	CT	\$33.58	0.33	17	\$33.58	0.3
18 NAUGATUCK SAVINGS BANK	NAUGATUCK	CT	\$33.44	0.32	18	\$16.72	0.1
			\$10,331.80	100.00%	 :	\$9,472.31	100.0

New Haven, CT Banking Market

(For Commercial Bank And Thrift Organizations- 6/30/04)

				100 % Thr	ift Weight	50		ight	
Rank	Name	City	State	Market Deposits	Market Share	Rank		Market Share	
	HERFINDAHL-HIR	RSCHMAN INDEX:			1,213		1 3/1		

Note: The table is based on 6/30/04 FDIC and OTS Summary of Deposits data (dollars in millions). It reflects all mergers and bank holding company acquisitions completed by 6/30/04. Holding companies with at least one commercial bank subsidiary are always considered commercial banking organizations, even in markets where only their thrift(s) operate.

New London, CT Banking Market (For Commercial Bank And Thrift Organizations- 6/30/04)

			100 % Thri	ft Weight	50 % Thrift Weight		
tank Name	City	State	Market Deposits	Market Share	Rank	Market Deposits	Marke Share
1 ROYAL BANK OF SCOTLAND GROUP PLC, THE	EDINBURGH		\$1,272.60	23.25	1	\$1,272.60	30.47
CITIZENS BANK OF CONNECTICUT	NEW LONDON	CT	\$1,156.11				
CITIZENS BANK OF RHODE ISLAND	PROVIDENCE	RI	\$116.49				
2 BANK OF AMERICA CORPORATION	CHARLOTTE	NC	\$651.37	11.90	2	\$651.37	15.6
FLEET NATIONAL BANK	PROVIDENCE	RI	\$651.37				
3 WASHINGTON TRUST BANCORP, INC.	WESTERLY	RI	\$628.70	11.48	3	\$628.70	15.0
THE WASHINGTON TRUST COMPANY OF WES	WESTERLY	RI	\$628.70				
4 PEOPLE'S MUTUAL HOLDINGS	BRIDGEPORT	CT	\$626.59	11.45	4	\$313.30	7.5
PEOPLE'S BANK	BRIDGEPORT	CT	\$626.59				
5 THE CHELSEA GROTON SAVINGS BANK	NORWICH	CT	\$540.77	9.88	5	\$270.39	6.4
6 THE DIME SAVINGS BANK OF NORWICH	NORWICH	СТ	\$330.33	6.03	6	\$165.16	3.9
7 LIBERTY BANK	MIDDLETOWN	CT	\$309.18	5.65	7	\$154.59	3.7
8 PUTNAM BANCORP MHC, INC.	PUTNAM	CT	\$204.30	3.73	10	\$102.15	2.4
PUTNAM SAVINGS BANK	PUTNAM	CT	\$204.30				
9 SI BANCORP, INC.	WILLIMANTIC	CT	\$187.22	3.42	11	\$93.61	2.2
SAVINGS INSTITUTE	WILLIMANTIC	CT	\$187.22				
10 JEWETT CITY SAVINGS BANK	JEWETT CITY	CT	\$180.31	3.29	12	\$90.16	2.1
11 WESTBANK CORPORATION	WEST SPRINGFIELD	MA	\$144.20	2.63	8	\$144.20	3.4
WESTBANK	WEST SPRINGFIELD	MA	\$144.20				
12 CITIZENS NATIONAL BANCORP, INC.	PUTNAM	CT	\$131.47	2.40	9	\$131.47	3.
THE CITIZENS NATIONAL BANK	PUTNAM	CT	\$131.47				
13 EASTERN FEDERAL BANK	NORWICH	CT	\$120.29	2.20	13	\$60.15	1.4
14 WESTERLY SAVINGS BANK	WESTERLY	RI	\$52.54	0.96	15	\$26.27	0.0
15 ESSEX SAVINGS BANK	ESSEX	CT	\$43.95	0.80	17	\$21.97	0.5
16 WEBSTER FINANCIAL CORPORATION	WATERBURY	CT	\$28.26	0.52	14	\$28.26	0.0
WEBSTER BANK, NATIONAL ASSOCIATION	WATERBURY	CT	\$28.26				
17 NEWALLIANCE BANCSHARES, INC.	NEW HAVEN	CT	\$22.36	0.41	16	\$22.36	0.:
NEWALLIANCE BANK	NEW HAVEN	CT	\$22.36				
			\$5,474.44	100.00%	:	\$4,176.70	100.0

HERFINDAHL-HIRSCHMAN INDEX:

1,167

1,567

New London, CT Banking Market

(For Commercial Bank And Thrift Organizations- 6/30/04)

			100 % Thrift Weight		50	% Thrift We	eight
Rank Name	City	State	Market Deposits	Market Share	Rank	Market Deposits	Market Share

Note: The table is based on 6/30/04 FDIC and OTS Summary of Deposits data (dollars in millions). It reflects all mergers and bank holding company acquisitions completed by 6/30/04. Holding companies with at least one commercial bank subsidiary are always considered commercial banking organizations, even in markets where only their thrift(s) operate.

Torrington, CT Banking Market (For Commercial Bank And Thrift Organizations- 6/30/04)

		_	100 % Thri	ft Weight	50 % Thrift Weight		ght
ank Name	City	State	Market Deposits	Market Share	Rank	Market Deposits	Market Share
1 THE TORRINGTON SAVINGS BANK	TORRINGTON	CT	\$447.30	36.01	1	\$223.65	25.47
2 FIRST LITCHFIELD FINANCIAL CORPORATION	LITCHFIELD	CT	\$220.73	17.77	2	\$220.73	25.14
THE FIRST NATIONAL BANK OF LITCHFIE	LITCHFIELD	CT	\$220.73				
3 WEBSTER FINANCIAL CORPORATION	WATERBURY	CT	\$160.21	12.90	3	\$160.21	18.25
WEBSTER BANK, NATIONAL ASSOCIATION	WATERBURY	CT	\$160.21				
4 PEOPLE'S MUTUAL HOLDINGS	BRIDGEPORT	CT	\$111.24	8.96	5	\$55.62	6.33
PEOPLE'S BANK	BRIDGEPORT	CT	\$111.24				
5 CONNECTICUT MUTUAL HOLDING COMPANY	WINSTED	CT	\$104.87	8.44	6	\$52.44	5.97
LITCHFIELD BANCORP	LITCHFIELD	CT	\$82.33				
NORTHWEST COMMUNITY BANK	WINSTED	CT	\$22.54				
6 BANK OF AMERICA CORPORATION	CHARLOTTE	NC	\$95.57	7.69	4	\$95.57	10.88
FLEET NATIONAL BANK	PROVIDENCE	RI	\$95.57				
7 SOVEREIGN BANCORP, INC.	WYOMISSING	PA	\$50.97	4.10	8	\$25.49	2.90
SOVEREIGN BANK	WYOMISSING	PA	\$50.97				
8 BANKNORTH GROUP, INC.	PORTLAND	ME	\$37.41	3.01	7	\$37.41	4.26
BANKNORTH, NATIONAL ASSOCIATION	PORTLAND	ME	\$37.41				
9 NEWMIL BANCORP, INC.	NEW MILFORD	CT	\$13.85	1.11	9	\$6.92	0.79
NEWMIL BANK	NEW MILFORD	CT	\$13.85				
			\$1,242.14	100.00%		\$878.03	100.00

Note: The table is based on 6/30/04 FDIC and OTS Summary of Deposits data (dollars in millions). It reflects all mergers and bank holding company acquisitions completed by 6/30/04. Holding companies with at least one commercial bank subsidiary are always considered commercial banking organizations, even in markets where only their thrift(s) operate.

2,017

1,835

HERFINDAHL-HIRSCHMAN INDEX:

Waterbury, CT Banking Market (For Commercial Bank And Thrift Organizations- 6/30/04)

	100 % Thrift Weight 50 % Thrift V	% Thrift Wei	/eight				
Rank Name	City	State	Market Deposits	Market Share	Rank	Market Deposits	Marke Share
1 WEBSTER FINANCIAL CORPORATION	WATERBURY	CT	\$2,053.73	43.48	1	\$2,053.73	50.45
WEBSTER BANK, NATIONAL ASSOCIATION	WATERBURY	CT	\$2,053.73				
2 WACHOVIA CORPORATION	CHARLOTTE	NC	\$539.51	11.42	2	\$539.51	13.2
WACHOVIA BANK, NATIONAL ASSOCIATION	CHARLOTTE	NC	\$539.51				
3 BANKNORTH GROUP, INC.	PORTLAND	ME	\$522.74	11.07	3	\$522.74	12.8
BANKNORTH, NATIONAL ASSOCIATION	PORTLAND	ME	\$522.74				
4 NAUGATUCK SAVINGS BANK	NAUGATUCK	CT	\$367.35	7.78	5	\$183.68	4.5
5 BANK OF AMERICA CORPORATION	CHARLOTTE	NC	\$279.68	5.92	4	\$279.68	6.8
FLEET NATIONAL BANK	PROVIDENCE	RI	\$279.68				
6 THOMASTON SAVINGS BANK	THOMASTON	CT	\$251.64	5.33	6	\$125.82	3.0
7 PEOPLE'S MUTUAL HOLDINGS	BRIDGEPORT	CT	\$226.37	4.79	7	\$113.19	2.7
PEOPLE'S BANK	BRIDGEPORT	CT	\$226.37				
8 NAUGATUCK VALLEY SAVINGS AND LOAN, S.B.	NAUGATUCK	CT	\$153.34	3.25	8	\$76.67	1.8
9 SOVEREIGN BANCORP, INC.	WYOMISSING	PA	\$134.60	2.85	9	\$67.30	1.6
SOVEREIGN BANK	WYOMISSING	PA	\$134.60				
10 NEWTOWN SAVINGS BANK	NEWTOWN	CT	\$117.98	2.50	10	\$58.99	1.4
11 NEWMIL BANCORP, INC.	NEW MILFORD	CT	\$32.44	0.69	12	\$16.22	0.4
NEWMIL BANK	NEW MILFORD	CT	\$32.44				
12 CHARTER ONE FINANCIAL, INC.	CLEVELAND	ОН	\$23.09	0.49	11	\$23.09	0.5
CHARTER ONE BANK, NATIONAL ASSOCIAT	CLEVELAND	ОН	\$23.09				
13 CONNECTICUT MUTUAL HOLDING COMPANY	WINSTED	CT	\$20.56	0.44	13	\$10.28	0.2
LITCHFIELD BANCORP	LITCHFIELD	CT	\$20.56				
			\$4,723.03	100.00%		\$4,070.89	100.0

Note: The table is based on 6/30/04 FDIC and OTS Summary of Deposits data (dollars in millions). It reflects all mergers and bank holding company acquisitions completed by 6/30/04. Holding companies with at least one commercial bank subsidiary are always considered commercial banking organizations, even in markets where only their thrift(s) operate.

2,316

2,979

HERFINDAHL-HIRSCHMAN INDEX:

MAINE

Augusta, ME Banking Market (For Commercial Bank And Thrift Organizations- 6/30/04)

		100 % Thri	ft Weight	50 % Thrift Weight			
Rank Name	City	State	Market Deposits	Market Share	Rank	Market Deposits	Market Share
1 GARDINER SAVINGS INSTITUTION, FSB	GARDINER	ME	\$300.51	30.46	1	\$150.25	22.72
2 KENNEBEC SAVINGS BANK	AUGUSTA	ME	\$286.97	29.09	2	\$143.49	21.70
3 BANKNORTH GROUP, INC.	PORTLAND	ME	\$118.54	12.02	3	\$118.54	17.93
BANKNORTH, NATIONAL ASSOCIATION	PORTLAND	ME	\$118.54				
4 KEYCORP	CLEVELAND	ОН	\$102.93	10.43	4	\$102.93	15.57
KEYBANK NATIONAL ASSOCIATION	CLEVELAND	ОН	\$102.93				
5 BANK OF AMERICA CORPORATION	CHARLOTTE	NC	\$82.97	8.41	5	\$82.97	12.55
FLEET NATIONAL BANK	PROVIDENCE	RI	\$82.97				
6 NORTHEAST BANCORP	AUBURN	ME	\$34.63	3.51	7	\$17.32	2.62
NORTHEAST BANK, F.S.B.	AUBURN	ME	\$34.63				
7 BORDER BANCSHARES, INC.	SOUTH CHINA	ME	\$31.52	3.20	6	\$31.52	4.77
BORDER TRUST COMPANY	SOUTH CHINA	ME	\$31.52				
8 BANGOR SAVINGS BANK	BANGOR	ME	\$14.45	1.46	8	\$7.23	1.09
9 SKOWHEGAN SAVINGS BANK	SKOWHEGAN	ME	\$11.52	1.17	9	\$5.76	0.87
10 NORWAY BANCORP, MHC	NORWAY	ME	\$2.52	0.25	10	\$1.26	0.19
NORWAY SAVINGS BANK	NORWAY	ME	\$2.52				
			\$986.56	100.00%		\$661.26	100.00
HERFINDAHL-HI	RSCHMAN INDEX:		2	,124		1,740	

Note: The table is based on 6/30/04 FDIC and OTS Summary of Deposits data (dollars in millions). It reflects all mergers and bank holding company acquisitions completed by 6/30/04. Holding companies with at least one commercial bank subsidiary are always considered commercial banking organizations, even in markets where only their thrift(s) operate.

Bangor, ME Banking Market (For Commercial Bank And Thrift Organizations- 6/30/04)

			100 % Thri	ft Weight	50 % Thrift Weigh		ght
ank Name	City	State	Market Deposits	Market Share	Rank	Market Deposits	Market Share
1 BANGOR SAVINGS BANK	BANGOR	ME	\$593.18	42.04	1	\$296.59	26.70
2 MERRILL MERCHANTS BANCSHARES, INC.	BANGOR	ME	\$263.06	18.65	2	\$263.06	23.68
MERRILL MERCHANTS BANK	BANGOR	ME	\$263.06				
3 BANKNORTH GROUP, INC.	PORTLAND	ME	\$163.85	11.61	3	\$163.85	14.75
BANKNORTH, NATIONAL ASSOCIATION	PORTLAND	ME	\$163.85				
4 BANK OF AMERICA CORPORATION	CHARLOTTE	NC	\$138.72	9.83	4	\$138.72	12.49
FLEET NATIONAL BANK	PROVIDENCE	RI	\$138.72				
5 KEYCORP	CLEVELAND	ОН	\$125.88	8.92	5	\$125.88	11.33
KEYBANK NATIONAL ASSOCIATION	CLEVELAND	ОН	\$125.88				
6 CAMDEN NATIONAL CORPORATION	CAMDEN	ME	\$119.46	8.47	6	\$119.46	10.75
UNITEDKINGFIELD BANK	BANGOR	ME	\$95.53				
THE CAMDEN NATIONAL BANK	CAMDEN	ME	\$23.93				
7 SKOWHEGAN SAVINGS BANK	SKOWHEGAN	ME	\$6.72	0.48	7	\$3.36	0.30
		· ——	\$1,410.87	100.00%		\$1,110.92	100.00
HERFINDAHL-HIRS	SCHMAN INDEX:		2	2,498		1,891	

Note: The table is based on 6/30/04 FDIC and OTS Summary of Deposits data (dollars in millions). It reflects all mergers and bank holding company acquisitions completed by 6/30/04. Holding companies with at least one commercial bank subsidiary are always considered commercial banking organizations, even in markets where only their thrift(s) operate.

Bar Harbor, ME Banking Market (For Commercial Bank And Thrift Organizations- 6/30/04)

	_	100 % Thrift Weight		50 % Thrift Weight			
ank Name	City	State	Market Deposits	Market Share	Rank	Market Deposits	Market Share
1 BAR HARBOR BANKSHARES	BAR HARBOR	ME	\$164.06	51.96	1	\$164.06	55.06
BAR HARBOR BANKING AND TRUST COMPAN	BAR HARBOR	ME	\$164.06				
2 FNB BANKSHARES	BAR HARBOR	ME	\$97.47	30.87	2	\$97.47	32.71
THE FIRST NATIONAL BANK OF BAR HARB	BAR HARBOR	ME	\$97.47				
3 UNION BANKSHARES COMPANY	ELLSWORTH	ME	\$18.72	5.93	3	\$18.72	6.28
UNION TRUST COMPANY	ELLSWORTH	ME	\$18.72				
4 BAR HARBOR SAVINGS AND LOAN ASSOCIATION	BAR HARBOR	ME	\$18.29	5.79	4	\$9.15	3.07
5 MACHIAS BANCORP, MHC	MACHIAS	ME	\$17.17	5.44	5	\$8.59	2.88
MACHIAS SAVINGS BANK	MACHIAS	ME	\$17.17				
		·	\$315.72	100.00%	:	\$297.99	100.00
HERFINDAHL-HI	RSCHMAN INDEX:		3	,752		4,158	

Note: The table is based on 6/30/04 FDIC and OTS Summary of Deposits data (dollars in millions). It reflects all mergers and bank holding company acquisitions completed by 6/30/04. Holding companies with at least one commercial bank subsidiary are always considered commercial banking organizations, even in markets where only their thrift(s) operate.

Bath, ME Banking Market (For Commercial Bank And Thrift Organizations- 6/30/04)

			100 % Thri	ft Weight	50	% Thrift Weig	ght
Rank Name	City	State	Market Deposits	Market Share	Rank	Market Deposits	Market Share
1 BATH SAVINGS INSTITUTION	ВАТН	ME	\$146.88	20.21	2	\$73.44	14.98
2 GARDINER SAVINGS INSTITUTION, FSB	GARDINER	ME	\$108.97	14.99	3	\$54.48	11.11
3 KEYCORP	CLEVELAND	ОН	\$104.22	14.34	1	\$104.22	21.26
KEYBANK NATIONAL ASSOCIATION	CLEVELAND	ОН	\$104.22				
4 NORWAY BANCORP, MHC	NORWAY	ME	\$68.07	9.36	6	\$34.03	6.94
NORWAY SAVINGS BANK	NORWAY	ME	\$68.07				
5 NORTHEAST BANCORP	AUBURN	ME	\$56.70	7.80	8	\$28.35	5.78
NORTHEAST BANK, F.S.B.	AUBURN	ME	\$56.70				
6 FIRST FEDERAL SAVINGS AND LOAN ASSOCIATI	ВАТН	ME	\$52.74	7.26	10	\$26.37	5.38
7 BANK OF AMERICA CORPORATION	CHARLOTTE	NC	\$50.82	6.99	4	\$50.82	10.37
FLEET NATIONAL BANK	PROVIDENCE	RI	\$50.82				
8 ANDROSCOGGIN BANCORP, MHC	LEWISTON	ME	\$39.96	5.50	11	\$19.98	4.08
ANDROSCOGGIN SAVINGS BANK	LEWISTON	ME	\$39.96				
9 BANKNORTH GROUP, INC.	PORTLAND	ME	\$37.06	5.10	5	\$37.06	7.56
BANKNORTH, NATIONAL ASSOCIATION	PORTLAND	ME	\$37.06				
10 CHITTENDEN CORPORATION	BURLINGTON	VT	\$32.62	4.49	7	\$32.62	6.65
MAINE BANK & TRUST COMPANY	PORTLAND	ME	\$32.62				
11 FIRST NATIONAL LINCOLN CORPORATION	DAMARISCOTTA	ME	\$28.08	3.86	9	\$28.08	5.73
THE FIRST NATIONAL BANK OF DAMARISC	DAMARISCOTTA	ME	\$28.08				
12 BORDER BANCSHARES, INC.	SOUTH CHINA	ME	\$0.79	0.11	12	\$0.79	0.16
BORDER TRUST COMPANY	SOUTH CHINA	ME	\$0.79				
			\$726.92	100.00%	:	\$490.25	100.00
HERFINDAHL-HIRS	CHMAN INDEX:		1	,180		1,169	

Note: The table is based on 6/30/04 FDIC and OTS Summary of Deposits data (dollars in millions). It reflects all mergers and bank holding company acquisitions completed by 6/30/04. Holding companies with at least one commercial bank subsidiary are always considered commercial banking organizations, even in markets where only their thrift(s) operate.

Belfast, ME Banking Market (For Commercial Bank And Thrift Organizations- 6/30/04)

ank Name		_	100 % Thri	ft Weight	50	% Thrift Wei	ght
	City	State	Market Deposits	Market Share	Rank	Market Deposits	Market Share
1 BANGOR SAVINGS BANK	BANGOR	ME	\$112.99	45.86	1	\$56.49	29.76
2 CAMDEN NATIONAL CORPORATION	CAMDEN	ME	\$51.76	21.01	2	\$51.76	27.26
THE CAMDEN NATIONAL BANK	CAMDEN	ME	\$51.76				
3 KEYCORP	CLEVELAND	ОН	\$49.65	20.16	3	\$49.65	26.15
KEYBANK NATIONAL ASSOCIATION	CLEVELAND	ОН	\$49.65				
4 BANKNORTH GROUP, INC.	PORTLAND	ME	\$16.96	6.89	4	\$16.96	8.93
BANKNORTH, NATIONAL ASSOCIATION	PORTLAND	ME	\$16.96				
5 DAMARISCOTTA BANKSHARES, INC.	DAMARISCOTTA	ME	\$8.59	3.49	5	\$8.59	4.52
DAMARISCOTTA BANK & TRUST CO.	DAMARISCOTTA	ME	\$8.59				
6 UNION BANKSHARES COMPANY	ELLSWORTH	ME	\$6.40	2.60	6	\$6.40	3.37
UNION TRUST COMPANY	ELLSWORTH	ME	\$6.40				
			\$246.35	100.00%	 :	\$189.86	100.00
HERFINDAHL-H	IIRSCHMAN INDEX:		3	.017		2 424	

2,424

Note: The table is based on 6/30/04 FDIC and OTS Summary of Deposits data (dollars in millions). It reflects all mergers and bank holding company acquisitions completed by 6/30/04. Holding companies with at least one commercial bank subsidiary are always considered commercial banking organizations, even in markets where only their thrift(s) operate.

Blue Hill, ME Banking Market

(For Commercial Bank And Thrift Organizations- 6/30/04)

	_	100 % Thrift Weight		50 % Thrift Weight			
Rank Name	City	State	Market Deposits	Market Share	Rank	Market Deposits	Market Share
1 BAR HARBOR BANKSHARES	BAR HARBOR	ME	\$86.82	51.91	1	\$86.82	53.09
BAR HARBOR BANKING AND TRUST COMPAN	BAR HARBOR	ME	\$86.82				
2 UNION BANKSHARES COMPANY	ELLSWORTH	ME	\$65.93	39.42	2	\$65.93	40.32
UNION TRUST COMPANY	ELLSWORTH	ME	\$65.93				
3 BANGOR SAVINGS BANK	BANGOR	ME	\$7.43	4.44	4	\$3.71	2.27
4 FNB BANKSHARES	BAR HARBOR	ME	\$7.06	4.22	3	\$7.06	4.32
THE FIRST NATIONAL BANK OF BAR HARB	BAR HARBOR	ME	\$7.06				
			\$167.24	100.00%	:	\$163.52	100.009
HERFINDAHL-HI	RSCHMAN INDEX:		4	,287		4.468	

4,468

Boothbay Harbor, ME Banking Market

(For Commercial Bank And Thrift Organizations- 6/30/04)

		_	100 % Thri	ift Weight	ght 50 % Thrift Weight		
Rank Name	City	State	Market Deposits	Market Share	Rank	Market Deposits	Market Share
1 FIRST NATIONAL LINCOLN CORPORATION	DAMARISCOTTA	ME	\$50.58	36.42	1	\$50.58	43.42
THE FIRST NATIONAL BANK OF DAMARISC	DAMARISCOTTA	ME	\$50.58				
2 KEYCORP	CLEVELAND	ОН	\$43.51	31.33	2	\$43.51	37.35
KEYBANK NATIONAL ASSOCIATION	CLEVELAND	ОН	\$43.51				
3 FIRST FEDERAL SAVINGS AND LOAN ASSOCIATI	ВАТН	ME	\$24.08	17.34	3	\$12.04	10.34
4 GARDINER SAVINGS INSTITUTION, FSB	GARDINER	ME	\$11.55	8.32	4	\$5.77	4.96
5 BATH SAVINGS INSTITUTION	ВАТН	ME	\$9.16	6.60	5	\$4.58	3.93
			\$138.88	100.00%	:	\$116.48	100.00%
HERFINDAHL-HIRS	SCHMAN INDEX:		2	2,721		3,427	

Calais, ME Banking Market

(For Commercial Bank And Thrift Organizations- 6/30/04)

		<u>_</u>		ift Weight	50 % Thrift Weight		
Rank Name	City	State	Market Deposits	Market Share	Rank	Market Deposits	Market Share
1 MACHIAS BANCORP, MHC	MACHIAS	ME	\$55.13	32.52	2	\$27.56	25.43
MACHIAS SAVINGS BANK	MACHIAS	ME	\$55.13				
2 FNB BANKSHARES	BAR HARBOR	ME	\$47.27	27.88	1	\$47.27	43.61
THE FIRST NATIONAL BANK OF BAR HARB	BAR HARBOR	ME	\$47.27				
3 BANGOR SAVINGS BANK	BANGOR	ME	\$36.30	21.41	3	\$18.15	16.74
4 CALAIS FEDERAL SAVINGS AND LOAN ASSOCIAT	CALAIS	ME	\$30.84	18.19	4	\$15.42	14.22
			\$169.53	100.00%	;	\$108.40	100.00%
HERFINDAHL-HI	RSCHMAN INDEX:		2	2,624		3,031	

Damariscotta, ME Banking Market (For Commercial Bank And Thrift Organizations- 6/30/04)

				ft Weight	50 % Thrift Weight		
Rank Name	City	State	Market Deposits	Market Share	Rank	Market Deposits	Market Share
1 FIRST NATIONAL LINCOLN CORPORATION	DAMARISCOTTA	ME	\$232.91	59.87	1	\$232.91	64.36
THE FIRST NATIONAL BANK OF DAMARISC	DAMARISCOTTA	ME	\$232.91				
2 DAMARISCOTTA BANKSHARES, INC.	DAMARISCOTTA	ME	\$79.15	20.35	2	\$79.15	21.87
DAMARISCOTTA BANK & TRUST CO.	DAMARISCOTTA	ME	\$79.15				
3 BATH SAVINGS INSTITUTION	BATH	ME	\$27.32	7.02	4	\$13.66	3.77
4 CAMDEN NATIONAL CORPORATION	CAMDEN	ME	\$22.72	5.84	3	\$22.72	6.28
THE CAMDEN NATIONAL BANK	CAMDEN	ME	\$22.72				
5 FIRST FEDERAL SAVINGS AND LOAN ASSOCIATI	ВАТН	ME	\$22.38	5.75	5	\$11.19	3.09
6 GARDINER SAVINGS INSTITUTION, FSB	GARDINER	ME	\$4.55	1.17	6	\$2.28	0.63
			\$389.02	100.00%	 :	\$361.90	100.00
HERFINDAHL-HIRS	SCHMAN INDEX:		4	l,116		1 681	

4,684

ank Name	City	_	100 % Thrift Weight		50 % Thrift Weight		
		State	Market Deposits	Market Share	Rank	Market Deposits	Market Share
1 UNION BANKSHARES COMPANY	ELLSWORTH	ME	\$103.81	27.88	1	\$103.81	32.89
UNION TRUST COMPANY	ELLSWORTH	ME	\$103.81				
2 BANGOR SAVINGS BANK	BANGOR	ME	\$69.82	18.75	4	\$34.91	11.06
3 BAR HARBOR BANKSHARES	BAR HARBOR	ME	\$54.42	14.61	2	\$54.42	17.24
BAR HARBOR BANKING AND TRUST COMPAN	BAR HARBOR	ME	\$54.42				
4 MACHIAS BANCORP, MHC	MACHIAS	ME	\$43.72	11.74	7	\$21.86	6.93
MACHIAS SAVINGS BANK	MACHIAS	ME	\$43.72				
5 BANKNORTH GROUP, INC.	PORTLAND	ME	\$36.29	9.75	3	\$36.29	11.50
BANKNORTH, NATIONAL ASSOCIATION	PORTLAND	ME	\$36.29				
6 FNB BANKSHARES	BAR HARBOR	ME	\$34.13	9.17	5	\$34.13	10.81
THE FIRST NATIONAL BANK OF BAR HARB	BAR HARBOR	ME	\$34.13				
7 KEYCORP	CLEVELAND	ОН	\$30.17	8.10	6	\$30.17	9.56
KEYBANK NATIONAL ASSOCIATION	CLEVELAND	ОН	\$30.17				
			\$372.36	100.00%		\$315.59	100.00

HERFINDAHL-HIRSCHMAN INDEX:

1,725

1,890

			100 % T			50 % Thrift Weight		
Rank Name	City	State	Market Deposits	Market Share	Rank	Market Deposits	Market Share	
1 FSB BANCORP, MHC	FARMINGTON	ME	\$120.79	41.81	1	\$120.79	44.61	
FRANKLIN SAVINGS BANK	FARMINGTON	ME	\$120.79					
2 CAMDEN NATIONAL CORPORATION	CAMDEN	ME	\$58.59	20.28	2	\$58.59	21.64	
UNITEDKINGFIELD BANK	BANGOR	ME	\$58.59					
3 BANKNORTH GROUP, INC.	PORTLAND	ME	\$55.33	19.15	3	\$55.33	20.43	
BANKNORTH, NATIONAL ASSOCIATION	PORTLAND	ME	\$55.33					
4 BANGOR SAVINGS BANK	BANGOR	ME	\$35.01	12.12	5	\$17.50	6.46	
5 KEYCORP	CLEVELAND	ОН	\$17.95	6.21	4	\$17.95	6.63	
KEYBANK NATIONAL ASSOCIATION	CLEVELAND	ОН	\$17.95					
6 ANDROSCOGGIN BANCORP, MHC	LEWISTON	ME	\$1.26	0.44	6	\$0.63	0.23	
ANDROSCOGGIN SAVINGS BANK	LEWISTON	ME	\$1.26					
			\$288.93	100.00%		\$270.79	100.00	
HERFINDAHL-F	HIRSCHMAN INDEX:		2	.711		2 961		

2,961

Fort Kent, ME Banking Market

(For Commercial Bank And Thrift Organizations- 6/30/04)

		<u></u>	100 % Thrift Weight		50 % Thrift Weight		
Rank Name	City	State	Market Deposits	Market Share	Rank	Market Deposits	Market Share
1 KEYCORP	CLEVELAND	ОН	\$34.63	47.17	1	\$34.63	47.17
KEYBANK NATIONAL ASSOCIATION	CLEVELAND	ОН	\$34.63				
2 BANKNORTH GROUP, INC.	PORTLAND	ME	\$20.60	28.07	2	\$20.60	28.07
BANKNORTH, NATIONAL ASSOCIATION	PORTLAND	ME	\$20.60				
3 FIRST CITIZENS BANK	PRESQUE ISLE	ME	\$11.07	15.07	3	\$11.07	15.07
4 KATAHDIN BANKSHARES CORPORATION	PATTEN	ME	\$7.12	9.69	4	\$7.12	9.69
KATAHDIN TRUST COMPANY	PATTEN	ME	\$7.12				
			\$73.41	100.00%		\$73.41	100.00%
HERFINDAHL-HIR	SCHMAN INDEX:		3	,334		3,334	

Guilford, ME Banking Market

(For Commercial Bank And Thrift Organizations- 6/30/04)

					100 % Thrift Weight		50 % Thrift Weight		
Rank Name	City	State	Market Deposits	Market Share	Rank	Market Deposits	Market Share		
1 BANGOR SAVINGS BANK	BANGOR	ME	\$86.80	41.75	2	\$43.40	29.70		
2 CAMDEN NATIONAL CORPORATION	CAMDEN	ME	\$56.31	27.08	1	\$56.31	38.53		
UNITEDKINGFIELD BANK	BANGOR	ME	\$56.31						
3 SKOWHEGAN SAVINGS BANK	SKOWHEGAN	ME	\$36.73	17.67	4	\$18.37	12.57		
4 KEYCORP	CLEVELAND	ОН	\$28.07	13.50	3	\$28.07	19.21		
KEYBANK NATIONAL ASSOCIATION	CLEVELAND	ОН	\$28.07						
			\$207.92	100.00%		\$146.15	100.00		
HERFINDAHL-H	IIRSCHMAN INDEX:		2	,971		2,893			

		_	100 % Thri	ft Weight	50	ght	
ank Name	City	State	Market Deposits	Market Share	Rank	Market Deposits	Market Share
1 KATAHDIN BANKSHARES CORPORATION	PATTEN	ME	\$92.33	35.70	1	\$92.33	40.67
KATAHDIN TRUST COMPANY	PATTEN	ME	\$92.33				
2 KEYCORP	CLEVELAND	ОН	\$43.39	16.78	2	\$43.39	19.11
KEYBANK NATIONAL ASSOCIATION	CLEVELAND	ОН	\$43.39				
3 BANKNORTH GROUP, INC.	PORTLAND	ME	\$42.98	16.62	3	\$42.98	18.93
BANKNORTH, NATIONAL ASSOCIATION	PORTLAND	ME	\$42.98				
4 BANGOR SAVINGS BANK	BANGOR	ME	\$32.08	12.41	5	\$16.04	7.07
5 MACHIAS BANCORP, MHC	MACHIAS	ME	\$31.12	12.03	6	\$15.56	6.85
MACHIAS SAVINGS BANK	MACHIAS	ME	\$31.12				
6 FIRST CITIZENS BANK	PRESQUE ISLE	ME	\$16.72	6.46	4	\$16.72	7.36
			\$258.62	100.00%	 :	\$227.02	100.00
HERFINDAHL-HIR	SCHMAN INDEX:		2	,173		2,529	

			_	100 % Thrift Weight		50 % Thrift Weight		
ank	Name	City	State	Market Deposits	Market Share	Rank	Market Deposits	Market Share
1 B	BANKNORTH GROUP, INC.	PORTLAND	ME	\$294.70	25.76	1	\$294.70	35.72
Е	BANKNORTH, NATIONAL ASSOCIATION	PORTLAND	ME	\$294.70				
2 A	ANDROSCOGGIN BANCORP, MHC	LEWISTON	ME	\$231.52	20.23	2	\$115.76	14.03
A	ANDROSCOGGIN SAVINGS BANK	LEWISTON	ME	\$231.52				
3 N	NORTHEAST BANCORP	AUBURN	ME	\$195.04	17.05	3	\$97.52	11.82
N	NORTHEAST BANK, F.S.B.	AUBURN	ME	\$195.04				
4 N	MECHANICS' SAVINGS BANK	AUBURN	ME	\$155.74	13.61	5	\$77.87	9.44
5 B	BANK OF AMERICA CORPORATION	CHARLOTTE	NC	\$95.78	8.37	4	\$95.78	11.61
F	LEET NATIONAL BANK	PROVIDENCE	RI	\$95.78				
6 K	KEYCORP	CLEVELAND	ОН	\$75.81	6.63	6	\$75.81	9.19
K	EYBANK NATIONAL ASSOCIATION	CLEVELAND	ОН	\$75.81				
	AUBURN SAVINGS AND LOAN ASSOCIATION	AUBURN	ME	\$39.40	3.44	8	\$19.70	2.39
8 (CAMDEN NATIONAL CORPORATION	CAMDEN	ME	\$35.62	3.11	7	\$35.62	4.32
Į	JNITEDKINGFIELD BANK	BANGOR	ME	\$35.62				
9 S	KOWHEGAN SAVINGS BANK	SKOWHEGAN	ME	\$8.36	0.73	9	\$4.18	0.51
10 B	BANGOR SAVINGS BANK	BANGOR	ME	\$8.36	0.73	10	\$4.18	0.51
11 (CHITTENDEN CORPORATION	BURLINGTON	VT	\$3.89	0.34	11	\$3.89	0.47
N	MAINE BANK & TRUST COMPANY	PORTLAND	ME	\$3.89				
				\$1,144.22	100.00%		\$825.00	100.00

 ${\bf HERFINDAHL\hbox{-}HIRSCHMAN\ INDEX:}$

1,685

1,946

		_	100 % Thrif		50 % Thrift Weight		
ank Name	City	State	Market Deposits	Market Share	Rank	Market Deposits	Market Share
1 BANGOR SAVINGS BANK	BANGOR	ME	\$43.85	43.08	2	\$21.93	28.42
2 BANKNORTH GROUP, INC.	PORTLAND	ME	\$26.39	25.93	1	\$26.39	34.21
BANKNORTH, NATIONAL ASSOCIATION	PORTLAND	ME	\$26.39				
3 KEYCORP	CLEVELAND	ОН	\$14.86	14.59	3	\$14.86	19.25
KEYBANK NATIONAL ASSOCIATION	CLEVELAND	ОН	\$14.86				
4 FIRST CITIZENS BANK	PRESQUE ISLE	ME	\$11.26	11.06	4	\$11.26	14.59
5 MACHIAS BANCORP, MHC	MACHIAS	ME	\$5.44	5.34	5	\$2.72	3.52
MACHIAS SAVINGS BANK	MACHIAS	ME	\$5.44				
			\$101.79	100.00%	 :	\$77.15	100.00
HERFINDAHL	-HIRSCHMAN INDEX:		2	.892		2 574	

HERFINDAHL-HIRSCHMAN INDEX:

2,574

			100 % Thrift Weight		50 % Thrift Weight		
Rank Name	City	State	Market Deposits	Market Share	Rank	Market Deposits	Market Share
1 MACHIAS BANCORP, MHC	MACHIAS	ME	\$185.93	61.17	1	\$92.97	46.01
MACHIAS SAVINGS BANK	MACHIAS	ME	\$185.93				
2 BAR HARBOR BANKSHARES	BAR HARBOR	ME	\$51.12	16.82	2	\$51.12	25.30
BAR HARBOR BANKING AND TRUST COMPAN	BAR HARBOR	ME	\$51.12				
3 UNION BANKSHARES COMPANY	ELLSWORTH	ME	\$49.06	16.14	3	\$49.06	24.28
UNION TRUST COMPANY	ELLSWORTH	ME	\$49.06				
4 BANGOR SAVINGS BANK	BANGOR	ME	\$17.84	5.87	4	\$8.92	4.42
			\$303.96	100.00%	:	\$202.07	100.00%
HERFINDAHL-HI	RSCHMAN INDEX:		4	,320		3,366	

ank Name		_	100 % Thrift Weight		50 % Thrift Weight		
	City	State	Market Deposits	Market Share	Rank	Market Deposits	Market Share
1 KEYCORP	CLEVELAND	ОН	\$19.86	100.00	1	\$19.86	100.00
KEYBANK NATIONAL ASSOCIATION	CLEVELAND	ОН	\$19.86				
_			\$19.86	100.00%		\$19.86	100.00%
HERFINI	OAHL-HIRSCHMAN INDEX:		1	0,000		10,000)

Millinocket, ME Banking Market

(For Commercial Bank And Thrift Organizations- 6/30/04)

			100 % Thrift Weight		50 % Thrift Weight		
Rank Name	City	State	Market Deposits	Market Share	Rank	Market Deposits	Market Share
1 BANGOR SAVINGS BANK	BANGOR	ME	\$35.06	75.79	1	\$17.53	61.02
2 KEYCORP	CLEVELAND	ОН	\$11.20	24.21	2	\$11.20	38.98
KEYBANK NATIONAL ASSOCIATION	CLEVELAND	ОН	\$11.20				
			\$46.26	100.00%		\$28.73	100.00%
HERFINDAH	L-HIRSCHMAN INDEX:		6	5,330		5,243	

					100 % Thri	100 % Thrift Weight		50 % Thrift Weight		
tank Name	City	State	Market Deposits	Market Share	Rank	Market Deposits	Market Share			
1 NORWAY BANCORP, MHC	NORWAY	ME	\$143.01	39.69	1	\$71.50	30.63			
NORWAY SAVINGS BANK	NORWAY	ME	\$143.01							
2 NORTHEAST BANCORP	AUBURN	ME	\$78.98	21.92	4	\$39.49	16.92			
NORTHEAST BANK, F.S.B.	AUBURN	ME	\$78.98							
3 BANKNORTH GROUP, INC.	PORTLAND	ME	\$56.74	15.75	2	\$56.74	24.31			
BANKNORTH, NATIONAL ASSOCIATION	PORTLAND	ME	\$56.74							
4 KEYCORP	CLEVELAND	ОН	\$49.79	13.82	3	\$49.79	21.33			
KEYBANK NATIONAL ASSOCIATION	CLEVELAND	ОН	\$49.79							
5 ANDROSCOGGIN BANCORP, MHC	LEWISTON	ME	\$31.83	8.83	5	\$15.92	6.82			
ANDROSCOGGIN SAVINGS BANK	LEWISTON	ME	\$31.83							
_	_		\$360.34	100.00%	:	\$233.43	100.00			

HERFINDAHL-HIRSCHMAN INDEX:

2,572

2,317

Pittsfield, ME Banking Market

(For Commercial Bank And Thrift Organizations- 6/30/04)

	_		100 % Thri	ift Weight	50 % Thrift Weight		
Rank Name	City	City State	Market Deposits	Market Share	Rank	Market Deposits	Market Share
1 BANKNORTH GROUP, INC.	PORTLAND	ME	\$26.92	35.19	1	\$26.92	43.00
BANKNORTH, NATIONAL ASSOCIATION	PORTLAND	ME	\$26.92				
2 MERRILL MERCHANTS BANCSHARES, INC.	BANGOR	ME	\$21.78	28.47	2	\$21.78	34.79
MERRILL MERCHANTS BANK	BANGOR	ME	\$21.78				
3 BANGOR SAVINGS BANK	BANGOR	ME	\$14.75	19.28	3	\$7.38	11.78
4 SKOWHEGAN SAVINGS BANK	SKOWHEGAN	ME	\$13.06	17.06	4	\$6.53	10.43
				100.00%	:	\$62.61	100.00
HERFINDAHL-HIRS	SCHMAN INDEX:		2	2,712		3.307	

Portland, ME Banking Market

(For Commercial Bank And Thrift Organizations- 6/30/04)

		_	100 % Thri	ft Weight	50 % Thrift Weight		
ank Name	City	State	Market Deposits	Market Share	Rank	Market Deposits	Marke Share
1 BANKNORTH GROUP, INC.	PORTLAND	ME	\$1,840.83	32.18	1	\$1,840.83	37.89
BANKNORTH, NATIONAL ASSOCIATION	PORTLAND	ME	\$1,840.83				
2 KEYCORP	CLEVELAND	ОН	\$845.07	14.77	2	\$845.07	17.4
KEYBANK NATIONAL ASSOCIATION	CLEVELAND	ОН	\$845.07				
3 BANK OF AMERICA CORPORATION	CHARLOTTE	NC	\$815.20	14.25	3	\$815.20	16.7
FLEET NATIONAL BANK	PROVIDENCE	RI	\$814.15				
FLEET MAINE, NATIONAL ASSOCIATION	SOUTH PORTLAND	ME	\$1.05				
4 SACO & BIDDEFORD SAVINGS INSTITUTION	SACO	ME	\$385.24	6.74	5	\$192.62	3.9
5 GORHAM SAVINGS BANK	GORHAM	ME	\$338.23	5.91	6	\$169.12	3.48
6 CHITTENDEN CORPORATION	BURLINGTON	VT	\$315.89	5.52	4	\$315.89	6.5
MAINE BANK & TRUST COMPANY	PORTLAND	ME	\$222.54				
OCEAN NATIONAL BANK	KENNEBUNK	ME	\$93.35				
7 NORWAY BANCORP, MHC	NORWAY	ME	\$252.63	4.42	7	\$126.31	2.6
NORWAY SAVINGS BANK	NORWAY	ME	\$252.63				
8 KENNEBUNK SAVINGS BANK	KENNEBUNK	ME	\$209.55	3.66	8	\$104.77	2.1
9 SANFORD INSTITUTION FOR SAVINGS	SANFORD	ME	\$198.27	3.47	9	\$99.14	2.0
10 BIDDEFORD SAVINGS BANK	BIDDEFORD	ME	\$169.45	2.96	10	\$84.72	1.7
11 BATH SAVINGS INSTITUTION	ВАТН	ME	\$91.38	1.60	13	\$45.69	0.9
12 PEPPERELL BANCSHARES FINANCIAL GROUP, INC.	BIDDEFORD	ME	\$77.61	1.36	11	\$77.61	1.6
PEPPERELL BANK & TRUST	BIDDEFORD	ME	\$77.61				
13 CAMDEN NATIONAL CORPORATION	CAMDEN	ME	\$67.03	1.17	12	\$67.03	1.3
THE CAMDEN NATIONAL BANK	CAMDEN	ME	\$67.03				
14 RIVERGREEN BANK	KENNEBUNK	ME	\$34.57	0.60	14	\$34.57	0.7
15 BANGOR SAVINGS BANK	BANGOR	ME	\$27.73	0.48	15	\$13.86	0.2
16 MECHANICS' SAVINGS BANK	AUBURN	ME	\$20.71	0.36	16	\$10.35	0.2
17 NORTHEAST BANCORP	AUBURN	ME	\$20.07	0.35	17	\$10.03	0.2
NORTHEAST BANK, F.S.B.	AUBURN	ME	\$20.07				
18 ANDROSCOGGIN BANCORP, MHC	LEWISTON	ME	\$10.45	0.18	18	\$5.22	0.1
ANDROSCOGGIN SAVINGS BANK	LEWISTON	ME	\$10.45				
			\$5,719.91	100.00%	:	\$4,858.06	100.0

Portland, ME Banking Market

(For Commercial Bank And Thrift Organizations- 6/30/04)

				100 % Thr	100 % Thrift Weight		50 % Thrift Weight		
Rank N	Name	City	State	Market Deposits	Market Share	Rank	Market Deposits	Market Share	
	HERFINI	DAHL-HIRSCHMAN INDEX	:		1,628	· <u></u>	2 115		

Presque-Isle-Caribou, ME Banking Market (For Commercial Bank And Thrift Organizations- 6/30/04)

		_	100 % Thri	ift Weight	50	% Thrift Wei	ght
tank Name	City	State	Market Deposits	Market Share	Rank	Market Deposits	Market Share
1 KATAHDIN BANKSHARES CORPORATION	PATTEN	ME	\$131.83	28.09	1	\$131.83	29.99
KATAHDIN TRUST COMPANY	PATTEN	ME	\$131.83				
2 KEYCORP	CLEVELAND	ОН	\$115.48	24.61	2	\$115.48	26.27
KEYBANK NATIONAL ASSOCIATION	CLEVELAND	ОН	\$115.48				
3 FIRST CITIZENS BANK	PRESQUE ISLE	ME	\$85.07	18.13	3	\$85.07	19.35
4 BANKNORTH GROUP, INC.	PORTLAND	ME	\$77.54	16.52	4	\$77.54	17.64
BANKNORTH, NATIONAL ASSOCIATION	PORTLAND	ME	\$77.54				
5 AROOSTOOK COUNTY FEDERAL SAVINGS AND LOA	CARIBOU	ME	\$59.40	12.66	5	\$29.70	6.76
	_				:		
WEDNING AW WAS			\$469.32	100.00%		\$439.62	100.00
HERFINDAHL-HIR	SCHMAN INDEX:		2	2,156		2,320	

Rangeley Banking Market (For Commercial Bank And Thrift Organizations- 6/30/04)

			_	100 % Thr	ift Weight	50 % Thrift Weight		
Rank Name	City	State	Market Deposits	Market Share	Rank	Market Deposits	Market Share	
1 FSB BANCORP, MHC	FARMINGTON	ME	\$21.07	57.29	1	\$21.07	57.29	
FRANKLIN SAVINGS BANK	FARMINGTON	ME	\$21.07					
2 CAMDEN NATIONAL CORPORATION	CAMDEN	ME	\$15.71	42.71	2	\$15.71	42.71	
UNITEDKINGFIELD BANK	BANGOR	ME	\$15.71					
_	-	·	\$36.78	100.00%		\$36.78	100.00%	
HERFINDAHL	HIRSCHMAN INDEX:		5	5,106		5.106		

Rockland, ME Banking Market

(For Commercial Bank And Thrift Organizations- 6/30/04)

			100 % Th	100 % Thri	00 % Thrift Weight		50 % Thrift Weigl	
Rank Name	City	State	Market Deposits	Market Share	Rank	Market Deposits	Market Share	
1 CAMDEN NATIONAL CORPORATION	CAMDEN	ME	\$518.51	54.54	1	\$518.51	56.52	
THE CAMDEN NATIONAL BANK	CAMDEN	ME	\$518.51					
2 BANKNORTH GROUP, INC.	PORTLAND	ME	\$103.28	10.86	2	\$103.28	11.26	
BANKNORTH, NATIONAL ASSOCIATION	PORTLAND	ME	\$103.28					
3 FIRST NATIONAL LINCOLN CORPORATION	DAMARISCOTTA	ME	\$76.17	8.01	3	\$76.17	8.30	
THE FIRST NATIONAL BANK OF DAMARISC	DAMARISCOTTA	ME	\$76.17					
4 KEYCORP	CLEVELAND	ОН	\$67.45	7.10	4	\$67.45	7.35	
KEYBANK NATIONAL ASSOCIATION	CLEVELAND	ОН	\$67.45					
5 ROCKLAND SAVINGS AND LOAN ASSOCIATION	ROCKLAND	ME	\$54.61	5.74	7	\$27.30	2.98	
6 UNION BANKSHARES COMPANY	ELLSWORTH	ME	\$40.74	4.29	5	\$40.74	4.44	
UNION TRUST COMPANY	ELLSWORTH	ME	\$40.74					
7 BANK OF AMERICA CORPORATION	CHARLOTTE	NC	\$33.40	3.51	6	\$33.40	3.64	
FLEET NATIONAL BANK	PROVIDENCE	RI	\$33.40					
8 DAMARISCOTTA BANKSHARES, INC.	DAMARISCOTTA	ME	\$24.21	2.55	8	\$24.21	2.64	
DAMARISCOTTA BANK & TRUST CO.	DAMARISCOTTA	ME	\$24.21					
9 BAR HARBOR BANKSHARES	BAR HARBOR	ME	\$20.47	2.15	9	\$20.47	2.23	
BAR HARBOR BANKING AND TRUST COMPAN	BAR HARBOR	ME	\$20.47					
10 BANGOR SAVINGS BANK	BANGOR	ME	\$11.87	1.25	10	\$5.93	0.65	
			\$950.70	100.00%	:	\$917.46	100.00%	
HERFINDAHL-HIRS	SCHMAN INDEX:		3	3,284		3,498		

Rumford, ME Banking Market

(For Commercial Bank And Thrift Organizations- 6/30/04)

			100 % Thrift Weight		50 % Thrift Weight		
Rank Name	City	State	Market Deposits	Market Share	Rank	Market Deposits	Market Share
1 FSB BANCORP, MHC	FARMINGTON	ME	\$58.39	51.99	1	\$58.39	60.65
FRANKLIN SAVINGS BANK	FARMINGTON	ME	\$58.39				
2 BANGOR SAVINGS BANK	BANGOR	ME	\$32.08	28.56	3	\$16.04	16.66
3 KEYCORP	CLEVELAND	ОН	\$21.84	19.45	2	\$21.84	22.69
KEYBANK NATIONAL ASSOCIATION	CLEVELAND	ОН	\$21.84				
			\$112.31	100.00%		\$96.27	100.00%
HERFINDAHL	-HIRSCHMAN INDEX:		3	3,897		4,471	

Waterville, ME Banking Market

(For Commercial Bank And Thrift Organizations- 6/30/04)

			100 % Thri	ft Weight	50 % Thrift Weig		ght
Rank Name	City	State	Market Deposits	Market Share	Rank	Market Deposits	Marke Share
1 SKOWHEGAN SAVINGS BANK	SKOWHEGAN	ME	\$224.28	26.94	2	\$112.14	18.5
2 BANKNORTH GROUP, INC.	PORTLAND	ME	\$179.89	21.61	1	\$179.89	29.7
BANKNORTH, NATIONAL ASSOCIATION	PORTLAND	ME	\$179.89				
3 BANGOR SAVINGS BANK	BANGOR	ME	\$93.54	11.24	4	\$46.77	7.7
4 KEYCORP	CLEVELAND	ОН	\$82.82	9.95	3	\$82.82	13.6
KEYBANK NATIONAL ASSOCIATION	CLEVELAND	ОН	\$82.82				
5 KENNEBEC SAVINGS BANK	AUGUSTA	ME	\$65.95	7.92	6	\$32.97	5.4
6 BANK OF AMERICA CORPORATION	CHARLOTTE	NC	\$45.48	5.46	5	\$45.48	7.5
FLEET NATIONAL BANK	PROVIDENCE	RI	\$45.48				
7 GARDINER SAVINGS INSTITUTION, FSB	GARDINER	ME	\$36.90	4.43	9	\$18.45	3.0
8 KENNEBEC FEDERAL SAVINGS AND LOAN ASSOCI	WATERVILLE	ME	\$34.42	4.13	10	\$17.21	2.8
9 CAMDEN NATIONAL CORPORATION	CAMDEN	ME	\$25.04	3.01	7	\$25.04	4. 1
UNITEDKINGFIELD BANK	BANGOR	ME	\$25.04				
10 BORDER BANCSHARES, INC.	SOUTH CHINA	ME	\$24.87	2.99	8	\$24.87	4.1
BORDER TRUST COMPANY	SOUTH CHINA	ME	\$24.87				
11 FSB BANCORP, MHC	FARMINGTON	ME	\$16.57	1.99	11	\$16.57	2.7
FRANKLIN SAVINGS BANK	FARMINGTON	ME	\$16.57				
${\bf 12MERRILLMERCHANTSBANCSHARES,INC.}$	BANGOR	ME	\$2.82	0.34	12	\$2.82	0.4
MERRILL MERCHANTS BANK	BANGOR	ME	\$2.82				
			\$832.58	100.00%		\$605.04	100.0

HERFINDAHL-HIRSCHMAN INDEX:

1,569

1,620

Massachusetts

		_	100 % Thri	100 % Thrift Weight		50 % Thrift Weight		
Rank Name	City	State	Market Deposits	Market Share	Rank	Market Deposits	Market Share	
1 BANK OF AMERICA CORPORATION	CHARLOTTE	NC	\$34,127.65	24.36	1	\$34,127.65	29.31	
FLEET NATIONAL BANK	PROVIDENCE	RI	\$34,127.65					
2 ROYAL BANK OF SCOTLAND GROUP PLC, THE	EDINBURGH		\$22,554.21	16.10	2	\$22,554.21	19.37	
CITIZENS BANK OF MASSACHUSETTS	BOSTON	MA	\$20,608.42					
CITIZENS BANK NEW HAMPSHIRE	MANCHESTER	NH	\$1,291.83					
CAMBRIDGE TRUST COMPANY	CAMBRIDGE	MA	\$652.45					
BOSTON TRUST & INVESTMENT MANAGEMEN	BOSTON	MA	\$1.50					
3 STATE STREET CORPORATION	BOSTON	MA	\$14,881.96	10.62	3	\$14,881.96	12.78	
STATE STREET BANK AND TRUST COMPANY	BOSTON	MA	\$14,881.96					
4 SOVEREIGN BANCORP, INC.	WYOMISSING	PA	\$8,861.48	6.33	6	\$4,430.74	3.81	
SOVEREIGN BANK	WYOMISSING	PA	\$8,861.48					
5 MELLON FINANCIAL CORPORATION	PITTSBURGH	PA	\$6,658.04	4.75	4	\$6,658.04	5.72	
MELLON TRUST OF NEW ENGLAND, NATION	BOSTON	MA	\$6,658.04		-	ψ0,020.01	2.72	
	PORTLAND	ME		3.72	5	\$5 210 20	4.47	
6 BANKNORTH GROUP, INC. BANKNORTH, NATIONAL ASSOCIATION	PORTLAND	ME	\$5,210.20 \$5,210.20	3.12	5	\$5,210.20	4.47	
,					_	** ***		
7 EASTERN BANK CORPORATION	BOSTON	MA	\$3,781.07	2.70	7	\$1,890.53	1.62	
EASTERN BANK	BOSTON	MA	\$3,781.07					
8 MIDDLESEX SAVINGS BANK	NATICK	MA	\$2,732.52	1.95	10	\$1,366.26	1.17	
9 CAMBRIDGE FINANCIAL GROUP, INC.	CAMBRIDGE	MA	\$1,644.55	1.17	12	\$822.28	0.71	
CAMBRIDGE SAVINGS BANK	CAMBRIDGE	MA	\$1,644.55					
10 INDEPENDENT BANK CORP.	ROCKLAND	MA	\$1,530.45	1.09	8	\$1,530.45	1.31	
ROCKLAND TRUST COMPANY	ROCKLAND	MA	\$1,530.45					
11 BOSTON PRIVATE FINANCIAL HOLDINGS, INC.	BOSTON	MA	\$1,371.20	0.98	9	\$1,371.20	1.18	
BOSTON PRIVATE BANK & TRUST COMPANY	BOSTON	MA	\$1,371.20					
12 SEACOAST FINANCIAL SERVICES CORPORATION	NEW BEDFORD	MA	\$1,270.10	0.91	15	\$635.05	0.55	
COMPASS BANK FOR SAVINGS	NEW BEDFORD	MA	\$1,270.10					
13 CENTURY BANCORP, INC.	MEDFORD	MA	\$1,268.16	0.91	11	\$1,268.16	1.09	
CENTURY BANK AND TRUST COMPANY	SOMERVILLE	MA	\$1,268.16					
14 SALEM FIVE CENTS SAVINGS BANK	SALEM	MA	\$1,219.42	0.87	16	\$609.71	0.52	
15 BOSTONFED BANCORP, INC.	BURLINGTON	MA	\$1,212.77	0.87	17	\$606.39	0.52	
BOSTON FEDERAL SAVINGS BANK	BURLINGTON	MA	\$1,212.77					
16 WATERTOWN SAVINGS BANK	WATERTOWN	MA	\$934.28	0.67	18	\$467.14	0.40	
17 MASSBANK CORP.	READING	MA	\$865.65	0.62	21	\$432.83	0.37	
MASSBANK	READING	MA	\$865.65					
18 CAPITAL CROSSING BANK	BOSTON	MA	\$798.58	0.57	13	\$798.58	0.69	

	City	State	100 % Thrift Weight		50 % Thrift Weight		
Rank Name			Market Deposits	Market Share	Rank	Market Deposits	Market Share
19 DEDHAM INSTITUTION FOR SAVINGS	DEDHAM	MA	\$762.31	0.54	22	\$381.15	0.33
20 DANVERS BANCORP, INC.	DANVERS	MA	\$755.71	0.54	23	\$377.85	0.32
DANVERS SAVINGS BANK	DANVERS	MA	\$755.71				
21 ENTERPRISE BANCORP, INC.	LOWELL	MA	\$736.01	0.53	14	\$736.01	0.63
ENTERPRISE BANK AND TRUST COMPANY	LOWELL	MA	\$736.01				
22 BROOKLINE BANCORP, MHC	BROOKLINE	MA	\$732.88	0.52	24	\$366.44	0.31
BROOKLINE BANK	BROOKLINE	MA	\$732.88				
23 MERIDIAN FINANCIAL SERVICES, INC	EAST BOSTON	MA	\$649.31	0.46	25	\$324.66	0.28
EAST BOSTON SAVINGS BANK	BOSTON	MA	\$649.31				
24 HYDE PARK SAVINGS BANK	BOSTON	MA	\$647.96	0.46	27	\$323.98	0.28
25 SOUTH SHORE BANCORP MHC	SOUTH WEYMOUTH	MA	\$629.11	0.45	28	\$314.55	0.27
SOUTH SHORE SAVINGS BANK	WEYMOUTH	MA	\$629.11				
26 THE LOWELL FIVE CENT SAVINGS BANK	LOWELL	MA	\$583.52	0.42	30	\$291.76	0.25
27 PLYMOUTH BANCORP, INC.	WAREHAM	MA	\$583.47	0.42	31	\$291.74	0.25
PLYMOUTH SAVINGS BANK	WAREHAM	MA	\$583.47				
28 EAST CAMBRIDGE SAVINGS BANK	CAMBRIDGE	MA	\$543.16	0.39	32	\$271.58	0.23
29 WAINWRIGHT BANK & TRUST COMPANY	BOSTON	MA	\$464.97	0.33	19	\$464.97	0.40
30 PONKAPOAG BANCORP, MHC	CANTON	MA	\$453.48	0.32	37	\$226.74	0.19
THE BANK OF CANTON	CANTON	MA	\$453.48				
31 CHITTENDEN CORPORATION	BURLINGTON	VT	\$444.46	0.32	20	\$444.46	0.38
OCEAN NATIONAL BANK	KENNEBUNK	ME	\$425.23				
FLAGSHIP BANK AND TRUST COMPANY	WORCESTER	MA	\$19.24				
32 THE VILLAGE BANK	AUBURNDALE	MA	\$430.83	0.31	38	\$215.41	0.19
33 BENJAMIN FRANKLIN BANCORP, MHC	FRANKLIN	MA	\$412.72	0.29	40	\$206.36	0.18
BENJAMIN FRANKLIN SAVINGS BANK	FRANKLIN	MA	\$412.72				
34 BEACON BANCORP	TAUNTON	MA	\$398.25	0.28	41	\$199.12	0.17
BRISTOL COUNTY SAVINGS BANK	TAUNTON	MA	\$398.25				
35 EAGLE BANK	EVERETT	MA	\$378.99	0.27	42	\$189.50	0.16
36 WINCHESTER SAVINGS BANK	WINCHESTER	MA	\$370.79	0.26	44	\$185.40	0.16
37 ASSABET VALLEY BANCORP	HUDSON	MA	\$367.99	0.26	45	\$184.00	0.16
HUDSON SAVINGS BANK	HUDSON	MA	\$367.99				

			100 % Thri	ft Weight	50 % Thrift Weight			
Rank Name	City	State	Market Deposits	Market Share	Rank	Market Deposits	Market Share	
38 NORTH EASTON SAVINGS BANK	NORTH EASTON	MA	\$360.88	0.26	46	\$180.44	0.15	
39 MYSTIC FINANCIAL, INC.	MEDFORD	MA	\$352.56	0.25	47	\$176.28	0.15	
MEDFORD CO-OPERATIVE BANK	MEDFORD	MA	\$352.56					
40 INSTITUTION FOR SAVINGS IN NEWBURYPORT A	NEWBURYPORT	MA	\$342.19	0.24	48	\$171.09	0.15	
41 THE SAVINGS BANK	WAKEFIELD	MA	\$340.56	0.24	49	\$170.28	0.15	
42 PENTUCKET BANK	HAVERHILL	MA	\$336.64	0.24	50	\$168.32	0.14	
43 HINGHAM INSTITUTION FOR SAVINGS	HINGHAM	MA	\$332.44	0.24	51	\$166.22	0.14	
44 NEWBURYPORT FIVE CENTS SAVINGS BANK	NEWBURYPORT	MA	\$330.33	0.24	52	\$165.16	0.14	
45 WEBSTER FINANCIAL CORPORATION	WATERBURY	CT	\$324.65	0.23	26	\$324.65	0.28	
WEBSTER BANK, NATIONAL ASSOCIATION	WATERBURY	СТ	\$324.65	0.23	20	ψ324.03	0.20	
46 CENTRAL BANCORP, INC.	SOMERVILLE	MA	\$315.66	0.23	53	\$157.83	0.14	
CENTRAL BANCOKI, INC.	SOMERVILLE	MA	\$315.66	0.23	33	φ137.03	0.14	
		MA		0.22	20	\$212.04	0.27	
47 BEVERLY NATIONAL CORPORATION THE BEVERLY NATIONAL BANK	BEVERLY BEVERLY	MA MA	\$312.94 \$312.94	0.22	29	\$312.94	0.27	
48 WINCHESTER CO-OPERATIVE BANK	WINCHESTER	MA	\$308.61	0.22	54	\$154.30	0.13	
			,					
49 NORTH SHORE BANCORP	PEABODY	MA	\$302.73	0.22	55	\$151.37	0.13	
NORTH SHORE BANK, A CO-OPERATIVE BANK	PEABODY	MA	\$302.73					
50 RANDOLPH BANCORP	STOUGHTON	MA	\$300.47	0.21	56	\$150.23	0.13	
RANDOLPH SAVINGS BANK	RANDOLPH	MA	\$300.47					
51 BELMONT SAVINGS BANK	BELMONT	MA	\$297.54	0.21	57	\$148.77	0.13	
52 LSB CORPORATION	NORTH ANDOVER	MA	\$291.24	0.21	58	\$145.62	0.13	
LAWRENCE SAVINGS BANK	NORTH ANDOVER	MA	\$291.24					
53 NORWOOD CO-OPERATIVE BANK	NORWOOD	MA	\$284.24	0.20	59	\$142.12	0.12	
54 MIDDLESEX FEDERAL SAVINGS AND LOAN ASSOC	SOMERVILLE	MA	\$279.64	0.20	60	\$139.82	0.12	
55 MASSACHUSETTS STATE CARPENTERS	BOSTON	MA	\$277.09	0.20	61	\$138.54	0.12	
FIRST TRADE UNION BANK	BOSTON	MA	\$277.09					
56 THE NEEDHAM CO-OPERATIVE BANK	NEEDHAM	MA	\$274.48	0.20	62	\$137.24	0.12	
57 NORTHERN BANCORP, INC.	WOBURN	MA	\$267.19	0.19	33	\$267.19	0.23	

			100 % Thri	ft Weight	50 % Thrift Weight			
Rank Name	City	State	Market Deposits	Market Share	Rank	Market Deposits	Market Share	
NORTHERN BANK & TRUST COMPANY	WOBURN	MA	\$267.19					
58 CAPE ANN SAVINGS BANK	GLOUCESTER	MA	\$262.68	0.19	63	\$131.34	0.11	
59 MT. WASHINGTON CO-OPERATIVE BANK	SOUTH BOSTON	MA	\$261.99	0.19	64	\$131.00	0.11	
60 STONEHAMBANK, A CO-OPERATIVE BANK	STONEHAM	MA	\$251.60	0.18	65	\$125.80	0.11	
61 MNB BANCORP	MILFORD	MA	\$245.73	0.18	34	\$245.73	0.21	
THE MILFORD NATIONAL BANK AND TRUST	MILFORD	MA	\$245.73					
62 STONEHAM SAVINGS BANK	STONEHAM	MA	\$244.20	0.17	66	\$122.10	0.10	
63 SERVICE BANCORP, MHC	MEDWAY	MA	\$243.04	0.17	67	\$121.52	0.10	
STRATA BANK	MEDWAY	MA	\$243.04					
64 MILFORD FEDERAL SAVINGS AND LOAN ASSOCIA	MILFORD	MA	\$241.64	0.17	68	\$120.82	0.10	
65 FITCHBURG SAVINGS BANK, FSB	FITCHBURG	MA	\$237.38	0.17	69	\$118.69	0.10	
66 SOUTHERN NEW HAMPSHIRE BANK AND TRU	SALEM	NH	\$235.44	0.17	35	\$235.44	0.20	
67 NORTH MIDDLESEX SAVINGS BANK	AYER	MA	\$234.22	0.17	70	\$117.11	0.10	
68 FRAMINGHAM CO-OPERATIVE BANK	FRAMINGHAM	MA	\$232.13	0.17	71	\$116.06	0.10	
69 WALPOLE CO-OPERATIVE BANK	WALPOLE	MA	\$231.64	0.17	72	\$115.82	0.10	
70 FIRST IPSWICH BANCORP	IPSWICH	MA	\$229.22	0.16	36	\$229.22	0.20	
THE FIRST NATIONAL BANK OF IPSWICH	IPSWICH	MA	\$229.22					
71 PEOPLES FEDERAL SAVINGS BANK	BOSTON	MA	\$226.78	0.16	74	\$113.39	0.10	
72 HERITAGE CO-OPERATIVE BANK	SALEM	MA	\$221.03	0.16	75	\$110.51	0.09	
73 ATHOL SAVINGS BANK	ATHOL	MA	\$217.63	0.16	76	\$108.81	0.09	
74 NORTHMARK BANK	NORTH ANDOVER	MA	\$214.72	0.15	39	\$214.72	0.18	
75 BRIDGEWATER FINANCIAL, MHC	RAYNHAM	MA	\$213.37	0.15	77	\$106.69	0.09	
BRIDGEWATER SAVINGS BANK	RAYNHAM	MA	\$213.37					
76 THE COOPERATIVE BANK	BOSTON	MA	\$209.35	0.15	79	\$104.68	0.09	
77 PROVIDENT BANCORP	AMESBURY	MA	\$205.55	0.15	80	\$102.78	0.09	

			100 % Thrift Weight		50 % Thrift Weight			
Rank Name	City	State	Market Deposits	Market Share	Rank	Market Deposits	Market Share	
THE PROVIDENT BANK	AMESBURY	MA	\$205.55					
78 CAMPELLO BANCORP	BROCKTON	MA	\$203.71	0.15	81	\$101.85	0.09	
THE COMMUNITY BANK, A MASSACHUSETTS COOP	BROCKTON	MA	\$203.71					
79 MARLBOROUGH SAVINGS BANK	MARLBOROUGH	MA	\$203.10	0.14	82	\$101.55	0.09	
80 FIDELITY CO-OPERATIVE BANK	FITCHBURG	MA	\$200.40	0.14	83	\$100.20	0.09	
81 CHART BANK, A COOPERATIVE BANK	WALTHAM	MA	\$200.36	0.14	84	\$100.18	0.09	
82 MANSFIELD CO-OPERATIVE BANK	MANSFIELD	MA	\$199.94	0.14	85	\$99.97	0.09	
83 COLONIAL FEDERAL SAVINGS BANK	QUINCY	MA	\$192.80	0.14	86	\$96.40	0.08	
84 WINTER HILL FEDERAL SAVINGS BANK	SOMERVILLE	MA	\$189.02	0.13	87	\$94.51	0.08	
85 GRAND BANK CORPORATION	MARBLEHEAD	MA	\$185.86	0.13	43	\$185.86	0.16	
THE NATIONAL GRAND BANK OF MARBLEHE	MARBLEHEAD	MA	\$185.86			,		
86 READING CO-OPERATIVE BANK	READING	MA	\$183.75	0.13	90	\$91.87	0.08	
87 EVERETT CO-OPERATIVE BANK	EVERETT	MA	\$183.19	0.13	91	\$91.60	0.08	
88 SOUTH COASTAL HOLDINGS MHC, INC	ROCKLAND	MA	\$174.85	0.12	94	\$87.42	0.08	
SOUTH COASTAL BANK	ROCKLAND	MA	\$174.85					
89 SCITUATE FEDERAL SAVINGS BANK	SCITUATE	MA	\$171.58	0.12	95	\$85.79	0.07	
90 THE BRAINTREE CO-OPERATIVE BANK	BRAINTREE	MA	\$168.63	0.12	96	\$84.32	0.07	
91 NATICK FEDERAL SAVINGS BANK	NATICK	MA	\$157.36	0.11	97	\$78.68	0.07	
92 MAYFLOWER CO-OPERATIVE BANK	MIDDLEBORO	MA	\$154.78	0.11	98	\$77.39	0.07	
93 DEAN CO-OPERATIVE BANK	FRANKLIN	MA	\$142.22	0.10	100	\$71.11	0.06	
94 SALEM CO-OPERATIVE BANK	SALEM	NH	\$141.16	0.10	101	\$70.58	0.06	
95 HAVERHILL CO-OPERATIVE BANK	HAVERHILL	MA	\$137.24	0.10	102	\$68.62	0.06	
96 WEYMOUTH BANK	EAST WEYMOUTH	MA	\$133.60	0.10	103	\$66.80	0.06	
97 SAUGUSBANK, A CO-OPERATIVE BANK	SAUGUS	MA	\$131.53	0.09	104	\$65.77	0.06	

		_	100 % Thrift Weight		50 % Thrift Weight		
Rank Name	City	State	Market Deposits	Market Share	Rank	Market Deposits	Market Share
98 IPSWICH CO-OPERATIVE BANK	IPSWICH	MA	\$128.84	0.09	105	\$64.42	0.06
99 BEVERLY FINANCIAL, MHC	BEVERLY	MA	\$122.46	0.09	106	\$61.23	0.05
BEVERLY CO-OPERATIVE BANK	BEVERLY	MA	\$122.46				
100 WELLESLEY CO-OPERATIVE BANK	WELLESLEY	MA	\$121.15	0.09	107	\$60.57	0.05
101 WASHINGTON SAVINGS BANK	LOWELL	MA	\$120.90	0.09	108	\$60.45	0.05
102 CHARLES SCHWAB CORPORATION, THE	SAN FRANCISCO	CA	\$114.40	0.08	73	\$114.40	0.10
U.S. TRUST COMPANY, NATIONAL ASSOCI	GREENWICH	CT	\$114.40				
103 PILGRIM CO-OPERATIVE BANK	COHASSET	MA	\$109.48	0.08	109	\$54.74	0.05
104 MARBLEHEAD SAVINGS BANK	MARBLEHEAD	MA	\$108.97	0.08	110	\$54.49	0.05
105 MECHANICS' CO-OPERATIVE BANK	TAUNTON	MA	\$106.44	0.08	111	\$53.22	0.05
106 ASIAN AMERICAN BANK AND TRUST COMPA	BOSTON	MA	\$105.23	0.08	78	\$105.23	0.09
107 MELROSE CO-OPERATIVE BANK	MELROSE	MA	\$103.98	0.07	112	\$51.99	0.04
108 BUTLER BANKA CO-OPERATIVE BANK	LOWELL	MA	\$99.34	0.07	113	\$49.67	0.04
109 MEDWAY CO-OPERATIVE BANK	MEDWAY	MA	\$99.13	0.07	114	\$49.56	0.04
110 FOXBORO FEDERAL SAVINGS	FOXBORO	MA	\$98.23	0.07	115	\$49.12	0.04
111 LOWELL CO-OPERATIVE BANK	LOWELL	MA	\$97.15	0.07	116	\$48.57	0.04
112 WAKEFIELD CO-OPERATIVE BANK	WAKEFIELD	MA	\$97.14	0.07	117	\$48.57	0.04
113 GLOUCESTER CO-OPERATIVE BANK	GLOUCESTER	MA	\$95.13	0.07	118	\$47.56	0.04
114 MUTUAL FEDERAL SAVINGS BANK OF PLYMOUTH	WHITMAN	MA	\$92.74	0.07	119	\$46.37	0.04
115 MERCANTILE CAPITAL CORP	BOSTON	MA	\$92.73	0.07	88	\$92.73	0.08
MERCANTILE BANK AND TRUST COMPANY	BOSTON	MA	\$92.73				
116 ROCKPORT NATIONAL BANCORP, INC.	ROCKPORT	MA	\$92.52	0.07	89	\$92.52	0.08
THE ROCKPORT NATIONAL BANK	ROCKPORT	MA	\$92.52				
117 EAST BRIDGEWATER SAVINGS BANK	EAST BRIDGEWATER	MA	\$92.23	0.07	120	\$46.12	0.04

			100 % Thrift Weight		50 % Thrift Weight			
Rank Name	City	State	Market Deposits	Market Share	Rank	Market Deposits	Market Share	
118 HYDE PARK CO-OPERATIVE BANK	HYDE PARK	MA	\$90.47	0.06	121	\$45.23	0.04	
119 LEADER BANK, NATIONAL ASSOCIATION	ARLINGTON	MA	\$89.83	0.06	92	\$89.83	0.08	
120 GEORGETOWN SAVINGS BANK	GEORGETOWN	MA	\$88.20	0.06	122	\$44.10	0.04	
121 COMMUNITY BANK AND TRUST COMPANY	WOLFEBORO	NH	\$87.86	0.06	93	\$87.86	0.08	
122 SOUTH SHORE MUTUAL HOLDING COMPANY	WEYMOUTH	MA	\$86.36	0.06	123	\$43.18	0.04	
SOUTH SHORE CO-OPERATIVE BANK	WEYMOUTH	MA	\$86.36					
123 WRENTHAM CO-OPERATIVE BANK	WRENTHAM	MA	\$81.56	0.06	124	\$40.78	0.04	
124 UFS BANCORP	WHITINSVILLE	MA	\$78.44	0.06	125	\$39.22	0.03	
UNIBANK FOR SAVINGS	WHITINSVILLE	MA	\$78.44					
125 ONEUNITED BANK	BOSTON	MA	\$74.26	0.05	99	\$74.26	0.06	
126 NORTH CAMBRIDGE CO-OPERATIVE BANK	CAMBRIDGE	MA	\$72.96	0.05	126	\$36.48	0.03	
127 BANK OF EASTON, A CO-OPERATIVE BANK	NORTH EASTON	MA	\$70.84	0.05	127	\$35.42	0.03	
128 STOUGHTON CO-OPERATIVE BANK	STOUGHTON	MA	\$69.02	0.05	128	\$34.51	0.03	
129 HOLBROOK CO-OPERATIVE BANK	HOLBROOK	MA	\$68.83	0.05	129	\$34.41	0.03	
130 MARLBOROUGH BANCORP	MARLBOROUGH	MA	\$68.14	0.05	130	\$34.07	0.03	
MARLBOROUGH CO-OPERATIVE BANK	MARLBOROUGH	MA	\$68.14			,		
131 METHUEN CO-OPERATIVE BANK	METHUEN	MA	\$67.44	0.05	131	\$33.72	0.03	
132 SECURITY FEDERAL SAVINGS BANK	BROCKTON	MA	\$65.66	0.05	132	\$32.83	0.03	
133 NORTH ABINGTON CO-OPERATIVE BANK	ABINGTON	MA	\$65.65	0.05	133	\$32.83	0.03	
134 CANTON CO-OPERATIVE BANK	CANTON	MA	\$65.15	0.05	134	\$32.57	0.03	
135 FAMILY FEDERAL SAVINGS AND LOAN ASSOCIAT	FITCHBURG	MA	\$64.61	0.05	135	\$32.31	0.03	
136 COLONIAL CO-OPERATIVE BANK	GARDNER	MA	\$64.43	0.05	136	\$32.21	0.03	

			100 % Thrift Weight		50 % Thrift Weight			
Rank Name	City	State	Market Deposits	Market Share	Rank	Market Deposits	Market Share	
137 ATHOL-CLINTON CO-OPERATIVE BANK	ATHOL	MA	\$62.45	0.04	137	\$31.22	0.03	
138 EQUITABLE CO-OPERATIVE BANK	LYNN	MA	\$62.23	0.04	138	\$31.12	0.03	
139 SHARON CO-OPERATIVE BANK	SHARON	MA	\$59.99	0.04	139	\$29.99	0.03	
140 CLINTON FINANCIAL SERVICES, MHC CLINTON SAVINGS BANK	CLINTON CLINTON	MA MA	\$58.96 \$58.96	0.04	140	\$29.48	0.03	
141 FIRST EASTERN BANKSHARES	ANDOVER	MA	\$55.61	0.04	141	\$27.80	0.02	
FIRST FEDERAL SAVINGS BANK OF BOSTON	BOSTON	MA	\$55.61			,		
142 BROOKLINE CO-OPERATIVE BANK	BROOKLINE	MA	\$54.20	0.04	142	\$27.10	0.02	
143 DEDHAM CO-OPERATIVE BANK	DEDHAM	MA	\$54.17	0.04	143	\$27.09	0.02	
144 AVON CO-OPERATIVE BANK	AVON	MA	\$51.48	0.04	144	\$25.74	0.02	
145 GRANITE SAVINGS BANK	ROCKPORT	MA	\$44.08	0.03	146	\$22.04	0.02	
146 COMMONWEALTH CO-OPERATIVE BANK	BOSTON	MA	\$43.15	0.03	147	\$21.58	0.02	
147 BANK OF FALL RIVER, A CO-OPERATIVE BANK	FALL RIVER	MA	\$38.21	0.03	149	\$19.10	0.02	
148 CHELSEA-PROVIDENT CO-OPERATIVE BANK	CHELSEA	MA	\$36.81	0.03	150	\$18.40	0.02	
149 MEETINGHOUSE CO-OPERATIVE BANK	BOSTON	MA	\$35.96	0.03	151	\$17.98	0.02	
150 MONADNOCK COMMUNITY BANK	PETERBOROUGH	NH	\$34.32	0.02	153	\$17.16	0.01	
151 MERRIMAC SAVINGS BANK	MERRIMAC	MA	\$34.14	0.02	154	\$17.07	0.01	
152 BANKMALDEN, A CO-OPERATIVE BANK	MALDEN	MA	\$33.02	0.02	155	\$16.51	0.01	
153 NATIONAL BANK OF GREECE S.A.	ATHENS		\$25.29	0.02	145	\$25.29	0.02	
ATLANTIC BANK OF NEW YORK	NEW YORK	NY	\$25.29					
154 ROXBURY-HIGHLAND CO-OPERATIVE BANK	BOSTON	MA	\$23.89	0.02	157	\$11.94	0.01	
155 ECONOMY CO-OPERATIVE BANK	MERRIMAC	MA	\$23.69	0.02	158	\$11.84	0.01	
156 COMMERCE BANCSHARES CORP.	WORCESTER	MA	\$20.62	0.01	148	\$20.62	0.02	

Boston, MA Banking Market

(For Commercial Bank And Thrift Organizations- 6/30/04)

			_	100 % Thri	% Thrift Weight		50 % Thrift Weight		
Rank	Name	City	State	Market Deposits	Market Share	Rank	Market Deposits	Market Share	
	COMMERCE BANK & TRUST COMPANY	WORCESTER	MA	\$20.62					
157	BEACON FEDERAL	EAST SYRACUSE	NY	\$18.54	0.01	159	\$9.27	0.01	
158	CATHAY GENERAL BANCORP	LOS ANGELES	CA	\$17.86	0.01	152	\$17.86	0.02	
	CATHAY BANK	LOS ANGELES	CA	\$17.86					
159	MERRIMACK COUNTY SAVINGS BANK	CONCORD	NH	\$17.75	0.01	160	\$8.88	0.01	
160	BRIDGEWATER CO-OPERATIVE BANK	BRIDGEWATER	MA	\$16.51	0.01	161	\$8.25	0.01	
161	CHARTER ONE FINANCIAL, INC.	CLEVELAND	ОН	\$12.46	0.01	156	\$12.46	0.01	
	CHARTER ONE BANK, NATIONAL ASSOCIAT	CLEVELAND	ОН	\$12.46					
162	SARGENT INVESTORS INC.	CRANSTON	RI	\$1.55	0.00	162	\$0.77	0.00	
	DOMESTIC BANK	CRANSTON	RI	\$1.55					
163	FMR CORP.	BOSTON	MA	\$0.52	0.00	163	\$0.52	0.00	
	FIDELITY MANAGEMENT TRUST COMPANY	BOSTON	MA	\$0.52					
164	BANK OF MONTREAL	MONTREAL		\$0.50	0.00	164	\$0.50	0.00	
	HARRIS BANK (NH), NATIONAL ASSOCIAT	NASHUA	NH	\$0.50					
165	MARSH MCLENNAN INC.	NEW YORK	NY	\$1.00	0.00	165	\$0.50	0.00	
	PUTNAM FIDUCIARY TRUST COMPANY	BOSTON	MA	\$0.50					
166	J.P. MORGAN CHASE & CO.	NEW YORK	NY	\$0.00	0.00	166	\$0.00	0.00	
	J. P. MORGAN TRUST COMPANY, NATIONA	LOS ANGELES	CA	\$0.00					
167	INVESTORS FINANCIAL SERVICES CORP.	BOSTON	MA	\$0.00	0.00	167	\$0.00	0.00	
	INVESTORS BANK & TRUST COMPANY	BOSTON	MA	\$0.00					
				\$140,071.01	100.00%		\$116,433.60	100.00	

HERFINDAHL-HIRSCHMAN INDEX:

1,066

1,478

Cape Cod, MA Banking Market

(For Commercial Bank And Thrift Organizations- 6/30/04)

			100 % Thrift Weight		50 % Thrift Weight		
ank Name	City	State	Market Deposits	Market Share	Rank	Market Deposits	Marke Share
1 THE CAPE COD FIVE CENTS SAVINGS BANK	HARWICH PORT	MA	\$1,150.95	20.38	4	\$575.48	13.60
2 BANKNORTH GROUP, INC.	PORTLAND	ME	\$955.95	16.93	1	\$955.95	22.60
BANKNORTH, NATIONAL ASSOCIATION	PORTLAND	ME	\$955.95				
3 ROYAL BANK OF SCOTLAND GROUP PLC, THE	EDINBURGH		\$769.54	13.63	2	\$769.54	18.19
CITIZENS BANK OF MASSACHUSETTS	BOSTON	MA	\$769.54				
4 BANK OF AMERICA CORPORATION	CHARLOTTE	NC	\$673.74	11.93	3	\$673.74	15.9
FLEET NATIONAL BANK	PROVIDENCE	RI	\$673.74				
5 SEACOAST FINANCIAL SERVICES CORPORATION	NEW BEDFORD	MA	\$636.56	11.27	6	\$318.28	7.5
COMPASS BANK FOR SAVINGS	NEW BEDFORD	MA	\$636.56				
6 INDEPENDENT BANK CORP.	ROCKLAND	MA	\$414.19	7.34	5	\$414.19	9.7
ROCKLAND TRUST COMPANY	ROCKLAND	MA	\$414.19				
7 PLYMOUTH BANCORP, INC.	WAREHAM	MA	\$353.53	6.26	7	\$176.76	4.1
PLYMOUTH SAVINGS BANK	WAREHAM	MA	\$353.53				
8 CAPE COD CO-OPERATIVE BANK	YARMOUTH PORT	MA	\$314.22	5.57	8	\$157.11	3.7
9 SEAMEN'S BANK	PROVINCETOWN	MA	\$201.04	3.56	9	\$100.52	2.3
10 FALMOUTH BANCORP, INC.	FALMOUTH	MA	\$135.74	2.40	10	\$67.87	1.6
FALMOUTH CO-OPERATIVE BANK	FALMOUTH	MA	\$135.74				
11 SECURITY FEDERAL SAVINGS BANK	BROCKTON	MA	\$20.50	0.36	11	\$10.25	0.2
12 CAMPELLO BANCORP	BROCKTON	MA	\$20.45	0.36	12	\$10.22	0.2
THE COMMUNITY BANK, A MASSACHUSETTS COOP	BROCKTON	MA	\$20.45				
	_		\$5,646,41	100.00%	:	\$4,229.92	100.0

HERFINDAHL-HIRSCHMAN INDEX:

1,300

1,473

Fall River, MA Banking Market

(For Commercial Bank And Thrift Organizations- 6/30/04)

		_	100 % Thrift Weight		50 % Thrift Weight		
Rank Name	City	State	Market Deposits	Market Share	Rank	Market Deposits \$567.47 \$195.05 \$170.87 \$269.92 \$268.69 \$128.16 \$51.45 \$45.98 \$32.37 \$28.68 \$42.23	Marke Share
1 WEBSTER FINANCIAL CORPORATION	WATERBURY	СТ	\$567.47	23.04	1	\$567.47	31.35
WEBSTER BANK, NATIONAL ASSOCIATION	WATERBURY	CT	\$567.47				
2 NARRAGANSETT FINANCIAL CORP	FALL RIVER	MA	\$390.09	15.84	4	\$195.05	10.78
CITIZENS-UNION SAVINGS BANK	FALL RIVER	MA	\$390.09				
3 FALL RIVER FIVE CENTS SAVINGS BANK	FALL RIVER	MA	\$341.74	13.88	5	\$170.87	9.44
4 SLADE'S FERRY BANCORP	SOMERSET	MA	\$269.92	10.96	2	\$269.92	14.9
SLADE'S FERRY TRUST COMPANY	SOMERSET	MA	\$269.92				
5 BANK OF AMERICA CORPORATION	CHARLOTTE	NC	\$268.69	10.91	3	\$268.69	14.8
FLEET NATIONAL BANK	PROVIDENCE	RI	\$268.69				
6 SEACOAST FINANCIAL SERVICES CORPORATION	NEW BEDFORD	MA	\$256.32	10.41	6	\$128.16	7.0
COMPASS BANK FOR SAVINGS	NEW BEDFORD	MA	\$256.32				
7 BANK OF NEWPORT	NEWPORT	RI	\$102.90	4.18	7	\$51.45	2.8
8 LAFAYETTE FEDERAL SAVINGS BANK	FALL RIVER	MA	\$91.97	3.73	8	\$45.98	2.5
9 BANK OF FALL RIVER, A CO-OPERATIVE BANK	FALL RIVER	MA	\$64.75	2.63	10	\$32.37	1.7
10 SOVEREIGN BANCORP, INC.	WYOMISSING	PA	\$57.36	2.33	11	\$28.68	1.58
SOVEREIGN BANK	WYOMISSING	PA	\$57.36				
11 ROYAL BANK OF SCOTLAND GROUP PLC, THE	EDINBURGH		\$42.23	1.71	9	\$42.23	2.3
CITIZENS BANK OF MASSACHUSETTS	BOSTON	MA	\$42.23				
12 BANCO COMERCIAL PORTUGUES, S.A.	OPORTO		\$9.10	0.37	12	\$9.10	0.5
BCPBANK, NATIONAL ASSOCIATION	NEWARK	NJ	\$9.10				
			\$2,462.52	100.00%		\$1,809.96	100.0

HERFINDAHL-HIRSCHMAN INDEX:

1,369

1,707

Martha's Vineyard, MA Banking Market (For Commercial Bank And Thrift Organizations- 6/30/04)

			100 % Thrift Weight		50 % Thrift Weight		
Rank Name	City	State	Market Deposits	Market Share	Rank	Market Deposits	Market Share
1 DUKES COUNTY SAVINGS BANK	EDGARTOWN	MA	\$221.28	38.14	1	\$110.64	32.77
2 SEACOAST FINANCIAL SERVICES CORPORATION	NEW BEDFORD	MA	\$164.35	28.33	3	\$82.17	24.34
COMPASS BANK FOR SAVINGS	NEW BEDFORD	MA	\$164.35				
3 THE MARTHA'S VINEYARD CO-OPERATIVE BANK	VINEYARD HAVEN	MA	\$99.52	17.15	4	\$49.76	14.74
4 ISLAND BANCORP, INC.	EDGARTOWN	MA	\$95.05	16.38	2	\$95.05	28.15
THE EDGARTOWN NATIONAL BANK	EDGARTOWN	MA	\$95.05				
			\$580.19	100.00%		\$337.62	100.00
HERFINDAHL-HIRS	SCHMAN INDEX:		2	,820		2,676	

Nantucket, MA Banking Market (For Commercial Bank And Thrift Organizations- 6/30/04)

			100 % Thri	ift Weight	50	% Thrift Wei	ght
Rank Name	City	State	Market Deposits	Market Share	Rank	Market Deposits	Market Share
1 SEACOAST FINANCIAL SERVICES CORPORATION	NEW BEDFORD	MA	\$347.18	77.35	1	\$173.59	63.06
NANTUCKET BANK	NANTUCKET	MA	\$347.18				
2 BANK OF AMERICA CORPORATION	CHARLOTTE	NC	\$101.69	22.65	2	\$101.69	36.94
FLEET NATIONAL BANK	PROVIDENCE	RI	\$101.69				
_			\$448.88	100.00%	 :	\$275.29	100.00%
HERFINDAHL-I	HIRSCHMAN INDEX:		•	5,496		5 341	

New Bedford, MA Banking Market

(For Commercial Bank And Thrift Organizations- 6/30/04)

		_	100 % Thrift		50 % Thrift Weig		ht
ank Name	City	State	Market Deposits	Market Share	Rank	Market Deposits	Marke Share
1 SEACOAST FINANCIAL SERVICES CORPORATION	NEW BEDFORD	MA	\$982.69	39.82	1	\$491.35	26.98
COMPASS BANK FOR SAVINGS	NEW BEDFORD	MA	\$982.69				
2 BANK OF AMERICA CORPORATION	CHARLOTTE	NC	\$417.55	16.92	2	\$417.55	22.9
FLEET NATIONAL BANK	PROVIDENCE	RI	\$417.55				
3 ROYAL BANK OF SCOTLAND GROUP PLC, THE	EDINBURGH		\$364.72	14.78	3	\$364.72	20.0
CITIZENS BANK OF MASSACHUSETTS	BOSTON	MA	\$364.72				
4 WEBSTER FINANCIAL CORPORATION	WATERBURY	CT	\$216.71	8.78	4	\$216.71	11.9
WEBSTER BANK, NATIONAL ASSOCIATION	WATERBURY	CT	\$216.71				
5 PLYMOUTH BANCORP, INC.	WAREHAM	MA	\$117.86	4.78	7	\$58.93	3.2
PLYMOUTH SAVINGS BANK	WAREHAM	MA	\$117.86				
6 SOVEREIGN BANCORP, INC.	WYOMISSING	PA	\$103.97	4.21	8	\$51.98	2.8
SOVEREIGN BANK	WYOMISSING	PA	\$103.97				
7 SLADE'S FERRY BANCORP	SOMERSET	MA	\$92.09	3.73	5	\$92.09	5.0
SLADE'S FERRY TRUST COMPANY	SOMERSET	MA	\$92.09				
8 NEW BEDFORD COMMUNITY BANCORP	NEW BEDFORD	MA	\$66.93	2.71	6	\$66.93	3.0
LUZO COMMUNITY BANK	NEW BEDFORD	MA	\$66.93				
9 FALL RIVER FIVE CENTS SAVINGS BANK	FALL RIVER	MA	\$52.24	2.12	9	\$26.12	1.4
10 MAYFLOWER CO-OPERATIVE BANK	MIDDLEBORO	MA	\$21.12	0.86	10	\$10.56	0.5
11 BANK OF FALL RIVER, A CO-OPERATIVE BANK	FALL RIVER	MA	\$16.29	0.66	12	\$8.14	0.4
12 BANKNORTH GROUP, INC.	PORTLAND	ME	\$9.46	0.38	11	\$9.46	0.5
BANKNORTH, NATIONAL ASSOCIATION	PORTLAND	ME	\$9.46				
13 BANCO COMERCIAL PORTUGUES, S.A.	OPORTO		\$6.36	0.26	13	\$6.36	0.3
BCPBANK, NATIONAL ASSOCIATION	NEWARK	NJ	\$6.36				
			\$2,467.99	100.00%		\$1,820.90	100.0

HERFINDAHL-HIRSCHMAN INDEX:

2,235

1,857

Pittsfield, MA Banking Market

(For Commercial Bank And Thrift Organizations- 6/30/04)

		_		100 % Thrift Weight		50 % Thrift Weight		
ank Name	City	State	Market Deposits	Market Share	Rank	Market Deposits	Market Share	
1 BERKSHIRE HILLS BANCORP	PITTSFIELD	MA	\$854.90	32.77	1	\$427.45	28.46	
BERKSHIRE BANK	PITTSFIELD	MA	\$854.90					
2 MUTUAL BANCORP OF THE BERKSHIRES, INC.	PITTSFIELD	MA	\$439.48	16.84	3	\$219.74	14.63	
LEGACY BANKS	PITTSFIELD	MA	\$439.48					
3 MOUNTAINONE FINANCIAL PARTNERS, MHC	NORTH ADAMS	MA	\$312.52	11.98	4	\$156.26	10.40	
HOOSAC BANK	NORTH ADAMS	MA	\$191.23					
WILLIAMSTOWN SAVINGS BANK	WILLIAMSTOWN	MA	\$121.28					
4 BANKNORTH GROUP, INC.	PORTLAND	ME	\$293.86	11.26	2	\$293.86	19.5	
BANKNORTH, NATIONAL ASSOCIATION	PORTLAND	ME	\$293.86					
5 THE PITTSFIELD CO-OPERATIVE BANK	PITTSFIELD	MA	\$171.51	6.57	5	\$85.76	5.7	
6 BERKSHIRE FINANCIAL SERVICES, INC.	LEE	MA	\$159.02	6.10	6	\$79.51	5.2	
LEE BANK	LEE	MA	\$159.02					
7 SOUTH ADAMS SAVINGS BANK	ADAMS	MA	\$155.96	5.98	7	\$77.98	5.19	
8 ADAMS CO-OPERATIVE BANK	ADAMS	MA	\$120.91	4.63	8	\$60.45	4.0	
9 THE LENOX NATIONAL BANK	LENOX	MA	\$41.48	1.59	9	\$41.48	2.7	
10 ROYAL BANK OF SCOTLAND GROUP PLC, THE	EDINBURGH		\$34.50	1.32	10	\$34.50	2.30	
CITIZENS BANK OF MASSACHUSETTS	BOSTON	MA	\$34.50					
11 CANAAN NATIONAL BANCORP, INC.	CANAAN	CT	\$19.48	0.75	11	\$19.48	1.30	
THE CANAAN NATIONAL BANK	CANAAN	CT	\$19.48					
12 CHARTER ONE FINANCIAL, INC.	CLEVELAND	ОН	\$5.36	0.21	12	\$5.36	0.3	
CHARTER ONE BANK, NATIONAL ASSOCIAT	CLEVELAND	ОН	\$5.36					
			\$2,608.99	100.00%		\$1,501.84	100.0	

Note: The table is based on 6/30/04 FDIC and OTS Summary of Deposits data (dollars in millions). It reflects all mergers and bank holding company acquisitions completed by 6/30/04. Holding companies with at least one commercial bank subsidiary are always considered commercial banking organizations, even in markets where only their thrift(s) operate.

1,770

1,634

HERFINDAHL-HIRSCHMAN INDEX:

Springfield, MA Banking Market (For Commercial Bank And Thrift Organizations- 6/30/04)

			100 % Thri	ft Weight	50 % Thrift Weight			
Rank Name	City	State	Market Deposits	Market Share	Rank	Market Deposits	Marke Share	
1 BANK OF AMERICA CORPORATION	CHARLOTTE	NC	\$1,565.95	15.91	1	\$1,565.95	22.15	
FLEET NATIONAL BANK	PROVIDENCE	RI	\$1,565.95					
2 BANKNORTH GROUP, INC.	PORTLAND	ME	\$1,249.95	12.70	2	\$1,249.95	17.68	
BANKNORTH, NATIONAL ASSOCIATION	PORTLAND	ME	\$1,249.95					
3 WESTFIELD MUTUAL HOLDING COMPANY	WESTFIELD	MA	\$620.97	6.31	6	\$310.48	4.39	
WESTFIELD BANK	WESTFIELD	MA	\$620.97					
4 UNITED BANK	WEST SPRINGFIELD	MA	\$604.12	6.14	7	\$302.06	4.27	
5 FLORENCE SAVINGS BANK	FLORENCE	MA	\$594.37	6.04	8	\$297.18	4.20	
6 PEOPLESBANCORP, MHC	HOLYOKE	MA	\$584.50	5.94	9	\$292.25	4.13	
PEOPLESBANK	HOLYOKE	MA	\$584.50					
7 COUNTRY BANK FOR SAVINGS	WARE	MA	\$548.14	5.57	10	\$274.07	3.88	
8 CHITTENDEN CORPORATION	BURLINGTON	VT	\$496.30	5.04	3	\$496.30	7.02	
THE BANK OF WESTERN MASSACHUSETTS	SPRINGFIELD	MA	\$496.30					
9 EASTHAMPTON SAVINGS BANK	EASTHAMPTON	MA	\$490.27	4.98	11	\$245.14	3.47	
10 WORONOCO BANCORP, INC.	WESTFIELD	MA	\$456.09	4.63	12	\$228.05	3.23	
WORONOCO SAVINGS BANK	WESTFIELD	MA	\$456.09					
11 WESTBANK CORPORATION	WEST SPRINGFIELD	MA	\$425.05	4.32	4	\$425.05	6.01	
WESTBANK	WEST SPRINGFIELD	MA	\$425.05					
12 CHARTER ONE FINANCIAL, INC.	CLEVELAND	ОН	\$391.94	3.98	5	\$391.94	5.54	
CHARTER ONE BANK, NATIONAL ASSOCIAT	CLEVELAND	ОН	\$391.94					
13 GREENFIELD SAVINGS BANK	GREENFIELD	MA	\$377.91	3.84	13	\$188.96	2.67	
14 HAMPDEN BANCORP, MHC	SPRINGFIELD	MA	\$317.34	3.22	14	\$158.67	2.24	
HAMPDEN BANK	SPRINGFIELD	MA	\$317.34					
15 CHICOPEE SAVINGS BANK	CHICOPEE	MA	\$284.91	2.89	16	\$142.46	2.02	
16 GREENFIELD CO-OPERATIVE BANK	GREENFIELD	MA	\$178.10	1.81	17	\$89.05	1.26	
17 SOVEREIGN BANCORP, INC.	WYOMISSING	PA	\$169.88	1.73	18	\$84.94	1.20	
SOVEREIGN BANK	WYOMISSING	PA	\$169.88					
18 ROYAL BANK OF SCOTLAND GROUP PLC, THE	EDINBURGH		\$155.14	1.58	15	\$155.14	2.19	
CITIZENS BANK OF MASSACHUSETTS	BOSTON	MA	\$155.14					
19 MONSON SAVINGS BANK	MONSON	MA	\$135.30	1.37	19	\$67.65	0.96	

Springfield, MA Banking Market

(For Commercial Bank And Thrift Organizations- 6/30/04)

			_	100 % Thri	ift Weight	50	% Thrift Wei	ght
Rank	Name	City	State	Market Deposits	Market Share	Rank	Market Deposits	Market Share
20	THE NORTHAMPTON CO-OPERATIVE BANK	NORTHAMPTON	MA	\$122.29	1.24	20	\$61.15	0.87
21	WARE CO-OPERATIVE BANK	WARE	MA	\$49.77	0.51	21	\$24.89	0.35
22	NORTH BROOKFIELD SAVINGS BANK	NORTH BROOKFIELD	MA	\$10.55	0.11	23	\$5.27	0.07
23	BANCO COMERCIAL PORTUGUES, S.A.	OPORTO		\$8.26	0.08	22	\$8.26	0.12
	BCPBANK, NATIONAL ASSOCIATION	NEWARK	NJ	\$8.26				
24	SOUTHBRIDGE SAVINGS BANK	SOUTHBRIDGE	MA	\$7.77	0.08	24	\$3.88	0.05
	-			\$9,844.88	100.00%	 :	\$7,068.74	100.00%
	HERFINDAHL-HIRS	CHMAN INDEX:		7	146		1 055	

1,055

Worcester, MA Banking Market (For Commercial Bank And Thrift Organizations- 6/30/04)

			100 % Thri	ift Weight	50	50 % Thrift Weight		
Rank Name	City	State	Market Deposits	Market Share	Rank	Market Deposits	Market Share	
1 BANK OF AMERICA CORPORATION	CHARLOTTE	NC	\$1,437.50	19.42	1	\$1,437.50	26.50	
FLEET NATIONAL BANK	PROVIDENCE	RI	\$1,437.50					
2 SOVEREIGN BANCORP, INC.	WYOMISSING	PA	\$1,045.32	14.12	4	\$522.66	9.64	
SOVEREIGN BANK	WYOMISSING	PA	\$1,045.32					
3 BANKNORTH GROUP, INC.	PORTLAND	ME	\$636.95	8.61	2	\$636.95	11.74	
BANKNORTH, NATIONAL ASSOCIATION	PORTLAND	ME	\$636.95					
4 COMMERCE BANCSHARES CORP.	WORCESTER	MA	\$558.15	7.54	3	\$558.15	10.29	
COMMERCE BANK & TRUST COMPANY	WORCESTER	MA	\$558.15					
5 UFS BANCORP	WHITINSVILLE	MA	\$503.93	6.81	6	\$251.96	4.65	
UNIBANK FOR SAVINGS	WHITINSVILLE	MA	\$503.93					
6 CHITTENDEN CORPORATION	BURLINGTON	VT	\$427.41	5.78	5	\$427.41	7.88	
FLAGSHIP BANK AND TRUST COMPANY	WORCESTER	MA	\$427.41					
7 WEBSTER FIVE CENTS SAVINGS BANK	WEBSTER	MA	\$320.27	4.33	7	\$160.14	2.95	
8 SOUTHBRIDGE SAVINGS BANK	SOUTHBRIDGE	MA	\$261.25	3.53	10	\$130.62	2.41	
9 SAVERS CO-OPERATIVE BANK	SOUTHBRIDGE	MA	\$236.69	3.20	11	\$118.35	2.18	
10 SPENCER SAVINGS BANK	SPENCER	MA	\$217.59	2.94	12	\$108.79	2.01	
11 CLINTON FINANCIAL SERVICES, MHC	CLINTON	MA	\$215.28	2.91	13	\$107.64	1.98	
CLINTON SAVINGS BANK	CLINTON	MA	\$215.28					
12 WESTBOROUGH BANCORP, M.H.C.	WESTBOROUGH	MA	\$215.02	2.91	14	\$107.51	1.98	
WESTBOROUGH SAVINGS BANK	WESTBOROUGH	MA	\$215.02					
13 BAY STATE SAVINGS BANK	WORCESTER	MA	\$214.78	2.90	15	\$107.39	1.98	
14 ROYAL BANK OF SCOTLAND GROUP PLC, THE	EDINBURGH		\$143.20	1.93	8	\$143.20	2.64	
CITIZENS BANK OF MASSACHUSETTS	BOSTON	MA	\$143.20					
15 COMMONWEALTH NATIONAL BANK	WORCESTER	MA	\$140.24	1.89	9	\$140.24	2.59	
16 MILLBURY SAVINGS BANK	MILLBURY	MA	\$130.84	1.77	16	\$65.42	1.21	
17 NORTH BROOKFIELD SAVINGS BANK	NORTH BROOKFIELD	MA	\$127.59	1.72	17	\$63.79	1.18	
18 COUNTRY BANK FOR SAVINGS	WARE	MA	\$125.83	1.70	18	\$62.91	1.16	
19 HOMETOWN BANK, A COOPERATIVE BANK	WEBSTER	MA	\$115.57	1.56	19	\$57.78	1.07	
20 BARRE SAVINGS BANK	BARRE	MA	\$106.47	1.44	21	\$53.23	0.98	

Worcester, MA Banking Market (For Commercial Bank And Thrift Organizations- 6/30/04)

			_	100 % Thri	ft Weight	50	% Thrift Wei	ght
ank	Name	City	State	Market Deposits	Market Share	Rank	Market Deposits	Market Share
21 1	MILLBURY NATIONAL BANK	MILLBURY	MA	\$57.32	0.77	20	\$57.32	1.06
22	ASSABET VALLEY BANCORP	HUDSON	MA	\$34.08	0.46	23	\$17.04	0.31
]	HUDSON SAVINGS BANK	HUDSON	MA	\$34.08				
23]	MARLBOROUGH SAVINGS BANK	MARLBOROUGH	MA	\$30.36	0.41	25	\$15.18	0.28
24]	FIDELITY CO-OPERATIVE BANK	FITCHBURG	MA	\$26.02	0.35	26	\$13.01	0.24
25 (CITIZENS NATIONAL BANCORP, INC.	PUTNAM	CT	\$21.98	0.30	22	\$21.98	0.41
,	THE CITIZENS NATIONAL BANK	PUTNAM	CT	\$21.98				
	MILFORD FEDERAL SAVINGS AND LOAN ASSOCIA	MILFORD	MA	\$19.86	0.27	27	\$9.93	0.18
27	WESTBANK CORPORATION	WEST SPRINGFIELD	MA	\$15.29	0.21	24	\$15.29	0.28
,	WESTBANK	WEST SPRINGFIELD	MA	\$15.29				
28 (CHARTER ONE FINANCIAL, INC.	CLEVELAND	ОН	\$9.45	0.13	28	\$9.45	0.17
(CHARTER ONE BANK, NATIONAL ASSOCIAT	CLEVELAND	ОН	\$9.45				
29	ATHOL SAVINGS BANK	ATHOL	MA	\$6.74	0.09	29	\$3.37	0.00
				\$7,400.96	100.00%	:	\$5,424.22	100.00
	HERFINDAHI "HIR	SCHMAN INDEX:		S	185			

HERFINDAHL-HIRSCHMAN INDEX:

885

1,179

New Hampshire

Berlin, NH Banking Market

(For Commercial Bank And Thrift Organizations- 6/30/04)

			100 % Thri	ft Weight	50	% Thrift Wei	ght
Rank Name	City	City State	Market Deposits	Market Share	Rank	Market Deposits	Market Share
1 NORTHWAY FINANCIAL, INC.	BERLIN	NH	\$146.11	69.61	1	\$146.11	72.90
THE BERLIN CITY BANK	BERLIN	NH	\$146.11				
2 ROYAL BANK OF SCOTLAND GROUP PLC, THE	EDINBURGH		\$44.82	21.35	2	\$44.82	22.36
CITIZENS BANK NEW HAMPSHIRE	MANCHESTER	NH	\$44.82				
3 LSB FINANCIAL	LACONIA	NH	\$18.97	9.04	3	\$9.48	4.73
LACONIA SAVINGS BANK	LACONIA	NH	\$18.97				
			\$209.90	100.00%		\$200.41	100.00%
HERFINDAHL-HIR	SCHMAN INDEX:		5	5,383		5,838	

Claremont, NH Banking Market

(For Commercial Bank And Thrift Organizations- 6/30/04)

	<u> </u>		100 % Thrift Weight		50 % Thrift Weight		
Rank Name	City	State	Market Deposits	Market Share	Rank	Market Deposits	Market Share
1 CLAREMONT SAVINGS BANK	CLAREMONT	NH	\$230.77	38.41	1	\$115.39	32.36
2 NEW HAMPSHIRE THRIFT BANCSHARES	NEWPORT	NH	\$154.72	25.75	2	\$77.36	21.69
LAKE SUNAPEE BANK, FSB	NEWPORT	NH	\$154.72				
3 SUGAR RIVER SAVINGS BANK	NEWPORT	NH	\$87.06	14.49	5	\$43.53	12.21
4 ROYAL BANK OF SCOTLAND GROUP PLC, THE	EDINBURGH		\$61.41	10.22	3	\$61.41	17.22
CITIZENS BANK NEW HAMPSHIRE	MANCHESTER	NH	\$61.41				
5 CONNECTICUT RIVER BANCORP, INC.	CHARLESTOWN	NH	\$50.91	8.47	4	\$50.91	14.28
CONNECTICUT RIVER BANK, NATIONAL AS	SPRINGFIELD	VT	\$50.91				
6 LSB FINANCIAL	LACONIA	NH	\$15.96	2.66	6	\$7.98	2.24
LACONIA SAVINGS BANK	LACONIA	NH	\$15.96				
			\$600.84	100.00%	:	\$356.58	100.00%
HERFINDAHL-HIR	SCHMAN INDEX:		2	,532		2,172	

Colebrook, NH Banking Market

(For Commercial Bank And Thrift Organizations- 6/30/04)

			100 % Thri	ift Weight	50	% Thrift Wei	ght
ank Name	City	State	Market Deposits	Market Share	Rank	Market Deposits	Market Share
1 FIRST COLEBROOK BANCORP, INC.	COLEBROOK	NH	\$83.96	65.98	1	\$83.96	65.98
THE FIRST COLEBROOK BANK	COLEBROOK	NH	\$83.96				
2 ROYAL BANK OF SCOTLAND GROUP PLC, THE	EDINBURGH		\$43.28	34.02	2	\$43.28	34.02
CITIZENS BANK NEW HAMPSHIRE	MANCHESTER	NH	\$43.28				
			\$127.24	100.00%	:	\$127.24	100.00
HERFINDAHL-HIR	SCHMAN INDEX:		5	5,511		5,511	

Concord, NH Banking Market

(For Commercial Bank And Thrift Organizations- 6/30/04)

		_	100 % Thri	ft Weight	50 % Thrift Weight		
ank Name	City	State	Market Deposits	Market Share	Rank	Market Deposits	Marke Share
1 BANKNORTH GROUP, INC.	PORTLAND	ME	\$602.63	27.31	1	\$602.63	34.1
BANKNORTH, NATIONAL ASSOCIATION	PORTLAND	ME	\$602.63				
2 ROYAL BANK OF SCOTLAND GROUP PLC, THE	EDINBURGH		\$370.70	16.80	2	\$370.70	21.0
CITIZENS BANK NEW HAMPSHIRE	MANCHESTER	NH	\$370.70				
CAMBRIDGE TRUST COMPANY	CAMBRIDGE	MA	\$0.00				
3 MERRIMACK COUNTY SAVINGS BANK	CONCORD	NH	\$235.78	10.69	3	\$117.89	6.6
4 NEW HAMPSHIRE THRIFT BANCSHARES	NEWPORT	NH	\$185.02	8.38	6	\$92.51	5.2
LAKE SUNAPEE BANK, FSB	NEWPORT	NH	\$185.02				
5 FRANKLIN SAVINGS BANK	FRANKLIN	NH	\$181.62	8.23	7	\$90.81	5.1
6 SOVEREIGN BANCORP, INC.	WYOMISSING	PA	\$129.01	5.85	8	\$64.51	3.6
SOVEREIGN BANK	WYOMISSING	PA	\$129.01				
7 BOW MILLS BANK AND TRUST	BOW	NH	\$110.60	5.01	4	\$110.60	6.2
8 BANK OF AMERICA CORPORATION	CHARLOTTE	NC	\$109.13	4.95	5	\$109.13	6.1
FLEET NATIONAL BANK	PROVIDENCE	RI	\$109.13				
9 SUGAR RIVER SAVINGS BANK	NEWPORT	NH	\$59.10	2.68	12	\$29.55	1.6
10 LSB FINANCIAL	LACONIA	NH	\$55.35	2.51	13	\$27.67	1.5
LACONIA SAVINGS BANK	LACONIA	NH	\$55.35				
11 CHITTENDEN CORPORATION	BURLINGTON	VT	\$42.46	1.92	9	\$42.46	2.4
OCEAN NATIONAL BANK	KENNEBUNK	ME	\$42.46				
12 NORTHWAY FINANCIAL, INC.	BERLIN	NH	\$40.38	1.83	10	\$40.38	2.2
THE PEMIGEWASSET NATIONAL BANK OF P	PLYMOUTH	NH	\$40.38				
13 MASCOMA MUTUAL HOLDING COMPANY	LEBANON	NH	\$39.37	1.78	14	\$19.68	1.1
MASCOMA SAVINGS BANK	LEBANON	NH	\$39.37				
14 FIRST COLEBROOK BANCORP, INC.	COLEBROOK	NH	\$29.92	1.36	11	\$29.92	1.7
THE FIRST COLEBROOK BANK	COLEBROOK	NH	\$29.92				
15 LEDYARD NATIONAL BANK	NORWICH	VT	\$15.47	0.70	15	\$15.47	0.8
16 PROVIDIAN NATIONAL BANK	TILTON	NH	\$0.00	0.00	16	\$0.00	0.0
			\$2,206.55	100.00%	 :	\$1,763.92	100.

Note: The table is based on 6/30/04 FDIC and OTS Summary of Deposits data (dollars in millions). It reflects all mergers and bank holding company acquisitions completed by 6/30/04. Holding companies with at least one commercial bank subsidiary are always considered commercial banking organizations, even in markets where only their thrift(s) operate.

HERFINDAHL-HIRSCHMAN INDEX:

1,390

1,820

Conway, NH Banking Market (For Commercial Bank And Thrift Organizations- 6/30/04)

		_	100 % Thrift		50	50 % Thrift Weight	
ank Name	City	State	Market Deposits	Market Share	Rank	Market Deposits	Market Share
1 ROYAL BANK OF SCOTLAND GROUP PLC, THE	EDINBURGH		\$238.50	28.26	1	\$238.50	30.26
CITIZENS BANK NEW HAMPSHIRE	MANCHESTER	NH	\$238.50				
2 BANKNORTH GROUP, INC.	PORTLAND	ME	\$181.82	21.54	2	\$181.82	23.07
BANKNORTH, NATIONAL ASSOCIATION	PORTLAND	ME	\$181.82				
3 COMMUNITY BANK AND TRUST COMPANY	WOLFEBORO	NH	\$179.09	21.22	3	\$179.09	22.72
4 NORTHWAY FINANCIAL, INC.	BERLIN	NH	\$103.70	12.29	4	\$103.70	13.10
THE BERLIN CITY BANK	BERLIN	NH	\$103.70				
5 LSB FINANCIAL	LACONIA	NH	\$62.60	7.42	5	\$31.30	3.9
LACONIA SAVINGS BANK	LACONIA	NH	\$62.60				
6 NORWAY BANCORP, MHC	NORWAY	ME	\$48.87	5.79	7	\$24.43	3.1
NORWAY SAVINGS BANK	NORWAY	ME	\$48.87				
7 KEYCORP	CLEVELAND	ОН	\$29.43	3.49	6	\$29.43	3.7
KEYBANK NATIONAL ASSOCIATION	CLEVELAND	ОН	\$29.43				
			\$844.02	100.00%	:	\$788.28	100.0
HERFINDAHL-HIRS	CHMAN INDEX:		1	.964		2.157	

HERFINDAHL-HIRSCHMAN INDEX:

1,964

2,176

Hanover-Lebanon, NH Banking Market

(For Commercial Bank And Thrift Organizations- 6/30/04)

			_	100 % Thrift Weight		50 % Thrift Weigh		ght
ank Name	City	State	Market Deposits	Market Share	Rank	Market Deposits	Marke Share	
1 MASCOMA MUTUAL HOLDING COMPANY	LEBANON	NH	\$486.82	29.91	1	\$243.41	19.5	
MASCOMA SAVINGS BANK	LEBANON	NH	\$486.82					
2 LEDYARD NATIONAL BANK	NORWICH	VT	\$203.75	12.52	2	\$203.75	16.3	
3 ROYAL BANK OF SCOTLAND GROUP PLC, THE	EDINBURGH		\$141.15	8.67	3	\$141.15	11.3	
CITIZENS BANK NEW HAMPSHIRE	MANCHESTER	NH	\$141.15					
4 NEW HAMPSHIRE THRIFT BANCSHARES	NEWPORT	NH	\$118.44	7.28	8	\$59.22	4.7	
LAKE SUNAPEE BANK, FSB	NEWPORT	NH	\$118.44					
5 BANK OF AMERICA CORPORATION	CHARLOTTE	NC	\$114.29	7.02	4	\$114.29	9.1	
FLEET NATIONAL BANK	PROVIDENCE	RI	\$114.29					
6 CHITTENDEN CORPORATION	BURLINGTON	VT	\$107.17	6.58	5	\$107.17	8.6	
CHITTENDEN TRUST COMPANY	BURLINGTON	VT	\$107.17					
7 CHARTER ONE FINANCIAL, INC.	CLEVELAND	ОН	\$102.33	6.29	6	\$102.33	8.2	
CHARTER ONE BANK, NATIONAL ASSOCIAT	CLEVELAND	ОН	\$102.33					
8 WELLS RIVER SAVINGS BANK	WELLS RIVER	VT	\$94.90	5.83	10	\$47.45	3.5	
9 MERCHANTS BANCSHARES INC.	BURLINGTON	VT	\$60.56	3.72	7	\$60.56	4.	
THE MERCHANTS BANK	BURLINGTON	VT	\$60.56					
10 BANKNORTH GROUP, INC.	PORTLAND	ME	\$55.40	3.40	9	\$55.40	4.	
BANKNORTH, NATIONAL ASSOCIATION	PORTLAND	ME	\$55.40					
11 FIRST COMMUNITY BANK	WOODSTOCK	VT	\$44.26	2.72	11	\$44.26	3.	
12 GUARANTY BANCORP, INC.	WOODSVILLE	NH	\$34.67	2.13	13	\$17.34	1.	
WOODSVILLE GUARANTY SAVINGS BANK	WOODSVILLE	NH	\$34.67					
13 CENTRAL FINANCIAL CORPORATION	RANDOLPH	VT	\$33.97	2.09	12	\$33.97	2.	
THE RANDOLPH NATIONAL BANK	RANDOLPH	VT	\$33.97					
14 SUGAR RIVER SAVINGS BANK	NEWPORT	NH	\$11.86	0.73	14	\$5.93	0.	
15 NORTHFIELD MHC	NORTHFIELD	VT	\$11.52	0.71	15	\$5.76	0.	
NORTHFIELD SAVINGS BANK	NORTHFIELD	VT	\$11.52					
16 CLAREMONT SAVINGS BANK	CLAREMONT	NH	\$6.48	0.40	16	\$3.24	0.2	
			\$1,627.58	100.00%	:	\$1,245.23	100.	

Note: The table is based on 6/30/04 FDIC and OTS Summary of Deposits data (dollars in millions). It reflects all mergers and bank holding company acquisitions completed by 6/30/04. Holding companies with at least one commercial bank subsidiary are always considered commercial banking organizations, even in markets where only their thrift(s) operate.

1,389

1,107

HERFINDAHL-HIRSCHMAN INDEX:

Haverhill, NH Banking Market

(For Commercial Bank And Thrift Organizations- 6/30/04)

			100 % Thr	ift Weight	50	% Thrift Wei	ght
Rank Name	City	State	Market Deposits	Market Share	Rank	Market Deposits	Market Share
1 GUARANTY BANCORP, INC.	WOODSVILLE	NH	\$75.72	85.65	1	\$37.86	85.65
WOODSVILLE GUARANTY SAVINGS BANK	WOODSVILLE	NH	\$75.72				
2 LSB FINANCIAL	LACONIA	NH	\$12.69	14.35	2	\$6.35	14.35
LACONIA SAVINGS BANK	LACONIA	NH	\$12.69				
		<u> </u>	\$88.41	100.00%		\$44.21	100.00%
HERFINDAHL-I	HIRSCHMAN INDEX:		7	7,541		7,541	

Keene, NH Banking Market (For Commercial Bank And Thrift Organizations- 6/30/04)

	100 % Th	100 % Thri	ft Weight	50	% Thrift Wei	ght	
Rank Name	City	State	Market Deposits	Market Share	Rank	Market Deposits	Market Share
1 BANKNORTH GROUP, INC.	PORTLAND	ME	\$320.10	35.77	1	\$320.10	40.44
BANKNORTH, NATIONAL ASSOCIATION	PORTLAND	ME	\$320.10				
2 SAVINGS BANK OF WALPOLE	WALPOLE	NH	\$206.69	23.10	3	\$103.34	13.06
3 CHITTENDEN CORPORATION	BURLINGTON	VT	\$170.15	19.01	2	\$170.15	21.49
OCEAN NATIONAL BANK	KENNEBUNK	ME	\$170.15				
4 ROYAL BANK OF SCOTLAND GROUP PLC, THE	EDINBURGH		\$84.00	9.39	4	\$84.00	10.61
CITIZENS BANK NEW HAMPSHIRE	MANCHESTER	NH	\$84.00				
5 CONNECTICUT RIVER BANCORP, INC.	CHARLESTOWN	NH	\$60.90	6.80	5	\$60.90	7.69
CONNECTICUT RIVER BANK, NATIONAL AS	SPRINGFIELD	VT	\$60.90				
6 BANK OF AMERICA CORPORATION	CHARLOTTE	NC	\$53.10	5.93	6	\$53.10	6.71
FLEET NATIONAL BANK	PROVIDENCE	RI	\$53.10				
			\$894.95	100.00%		\$791.60	100.00
HERFINDAHL-HIR	SCHMAN INDEX:		2	.344		2 484	

2,484

Laconia, NH Banking Market (For Commercial Bank And Thrift Organizations- 6/30/04)

	_		100 % Thrift Weight		50 % Thrift Weight		
ank Name	City	State	Market Deposits	Market Share	Rank	Market Deposits	Market Share
1 LSB FINANCIAL	LACONIA	NH	\$359.82	35.10	1	\$179.91	25.68
LACONIA SAVINGS BANK	LACONIA	NH	\$359.82				
2 MEREDITH VILLAGE SAVINGS BANK	MEREDITH	NH	\$284.61	27.76	3	\$142.31	20.31
3 ROYAL BANK OF SCOTLAND GROUP PLC, THE	EDINBURGH		\$151.01	14.73	2	\$151.01	21.55
CITIZENS BANK NEW HAMPSHIRE	MANCHESTER	NH	\$151.01				
4 BANKNORTH GROUP, INC.	PORTLAND	ME	\$123.51	12.05	4	\$123.51	17.63
BANKNORTH, NATIONAL ASSOCIATION	PORTLAND	ME	\$123.51				
5 VILLAGE FINANCIAL CORPORATION	GILFORD	NH	\$70.20	6.85	5	\$70.20	10.02
VILLAGE BANK & TRUST COMPANY	GILFORD	NH	\$70.20				
6 NORTHWAY FINANCIAL, INC.	BERLIN	NH	\$31.38	3.06	6	\$31.38	4.48
THE PEMIGEWASSET NATIONAL BANK OF P	PLYMOUTH	NH	\$31.38				
7 FRANKLIN SAVINGS BANK	FRANKLIN	NH	\$4.71	0.46	7	\$2.36	0.34
8 PROVIDIAN NATIONAL BANK	TILTON	NH	\$0.00	0.00	8	\$0.00	0.00
			\$1,025.25	100.00%	:	\$700.67	100.00
HERFINDAHL-HIR	SCHMAN INDEX:		2	2,421		1,968	

Note: The table is based on 6/30/04 FDIC and OTS Summary of Deposits data (dollars in millions). It reflects all mergers and bank holding company acquisitions completed by 6/30/04. Holding companies with at least one commercial bank subsidiary are always considered commercial banking organizations, even in markets where only their thrift(s) operate.

Littleton, NH Banking Market

(For Commercial Bank And Thrift Organizations- 6/30/04)

ank Name	City State	_	100 % Thri	ft Weight	50 % Thrift Weight		
		State	Market Deposits	Market Share	Rank	Market Deposits	Market Share
1 SIWOOGANOCK HOLDING COMPANY, INC., THE	LANCASTER	NH	\$117.46	29.08	1	\$117.46	37.26
THE SIWOOGANOCK BANK	LANCASTER	NH	\$66.44				
THE LANCASTER NATIONAL BANK	LANCASTER	NH	\$51.02				
2 GUARANTY BANCORP, INC.	WOODSVILLE	NH	\$97.85	24.23	3	\$48.93	15.52
WOODSVILLE GUARANTY SAVINGS BANK	WOODSVILLE	NH	\$97.85				
3 CONNECTICUT RIVER BANCORP, INC.	CHARLESTOWN	NH	\$61.71	15.28	2	\$61.71	19.57
CONNECTICUT RIVER BANK, NATIONAL AS	SPRINGFIELD	VT	\$61.71				
4 LSB FINANCIAL	LACONIA	NH	\$60.78	15.05	5	\$30.39	9.64
LACONIA SAVINGS BANK	LACONIA	NH	\$60.78				
5 NORTHWAY FINANCIAL, INC.	BERLIN	NH	\$47.51	11.76	4	\$47.51	15.07
THE BERLIN CITY BANK	BERLIN	NH	\$47.51				
6 PASSUMPSIC BANCORP	SAINT JOHNSBURY	VT	\$18.58	4.60	6	\$9.29	2.95
PASSUMPSIC SAVINGS BANK	ST. JOHNSBURY	VT	\$18.58				
			\$403.89	100.00%	 :	\$315.29	100.00
HERFINDAHL-HIRS	SCHMAN INDEX:		2	,052		2,341	

Note: The table is based on 6/30/04 FDIC and OTS Summary of Deposits data (dollars in millions). It reflects all mergers and bank holding company acquisitions completed by 6/30/04. Holding companies with at least one commercial bank subsidiary are always considered commercial banking organizations, even in markets where only their thrift(s) operate.

Manchester, NH Banking Market (For Commercial Bank And Thrift Organizations- 6/30/04)

			100 % Thri	ft Weight	50	% Thrift Wei	ght
ank Name	City	State	Market Deposits	Market Share	Rank	Market Deposits	Market Share
1 ROYAL BANK OF SCOTLAND GROUP PLC, THE	EDINBURGH		\$2,208.50	54.21	1	\$2,208.50	54.85
CITIZENS BANK NEW HAMPSHIRE	MANCHESTER	NH	\$2,208.50				
2 BANK OF AMERICA CORPORATION	CHARLOTTE	NC	\$843.87	20.71	2	\$843.87	20.90
FLEET NATIONAL BANK	PROVIDENCE	RI	\$843.87				
3 BANKNORTH GROUP, INC.	PORTLAND	ME	\$652.55	16.02	3	\$652.55	16.21
BANKNORTH, NATIONAL ASSOCIATION	PORTLAND	ME	\$652.55				
4 CENTRIX BANK & TRUST	BEDFORD	NH	\$153.36	3.76	4	\$153.36	3.81
5 SOVEREIGN BANCORP, INC.	WYOMISSING	PA	\$95.62	2.35	6	\$47.81	1.19
SOVEREIGN BANK	WYOMISSING	PA	\$95.62				
6 SOUTHERN NEW HAMPSHIRE BANK AND TRU	SALEM	NH	\$76.86	1.89	5	\$76.86	1.91
7 CHITTENDEN CORPORATION	BURLINGTON	VT	\$30.60	0.75	7	\$30.60	0.70
OCEAN NATIONAL BANK	KENNEBUNK	ME	\$30.60				
8 FIRST IPSWICH BANCORP	IPSWICH	MA	\$12.72	0.31	8	\$12.72	0.32
THE FIRST NATIONAL BANK OF IPSWICH	IPSWICH	MA	\$12.72				
		<u> </u>	\$4,074.09	100.00%	 :	\$4,026.28	100.0
HERFINDAHL-HIR	SCHMAN INDEX:		3	,648		3,731	

Plymouth, NH Banking Market (For Commercial Bank And Thrift Organizations- 6/30/04)

ank Name	100 % Thrift Weight	ft Weight	50 % Thrift Weight		ght		
	City	State	Market Deposits	Market Share	Rank	Market Deposits	Market Share
1 NORTHWAY FINANCIAL, INC.	BERLIN	NH	\$110.17	33.34	1	\$110.17	37.90
THE PEMIGEWASSET NATIONAL BANK OF P	PLYMOUTH	NH	\$110.17				
2 ROYAL BANK OF SCOTLAND GROUP PLC, THE	EDINBURGH		\$79.59	24.08	2	\$79.59	27.38
CITIZENS BANK NEW HAMPSHIRE	MANCHESTER	NH	\$79.59				
3 COMMUNITY GUARANTY CORPORATION	PLYMOUTH	NH	\$61.18	18.51	3	\$61.18	21.04
COMMUNITY GUARANTY SAVINGS BANK	PLYMOUTH	NH	\$61.18				
4 MEREDITH VILLAGE SAVINGS BANK	MEREDITH	NH	\$53.28	16.12	4	\$26.64	9.16
5 LSB FINANCIAL	LACONIA	NH	\$21.48	6.50	5	\$10.74	3.70
LACONIA SAVINGS BANK	LACONIA	NH	\$21.48				
6 GUARANTY BANCORP, INC.	WOODSVILLE	NH	\$4.79	1.45	6	\$2.40	0.82
WOODSVILLE GUARANTY SAVINGS BANK	WOODSVILLE	NH	\$4.79				
			\$330.49	100.00%	 :	\$290.71	100.00
HERFINDAHL-HIR	SCHMAN INDEX:		2	,338		2,727	

Portsmouth, NH Banking Market

(For Commercial Bank And Thrift Organizations- 6/30/04)

						100 % Thrift Weight		50 % Thrift Weigh		ght
Rank Name	City	State	Market Deposits	Market Share	Rank	Market Deposits	Market Share			
1 ROYAL BANK OF SCOTLAND GROUP PLC, THE	EDINBURGH		\$1,215.00	29.98	1	\$1,215.00	33.07			
CITIZENS BANK NEW HAMPSHIRE	MANCHESTER	NH	\$1,215.00							
CAMBRIDGE TRUST COMPANY	CAMBRIDGE	MA	\$0.00							
2 BANKNORTH GROUP, INC.	PORTLAND	ME	\$988.65	24.39	2	\$988.65	26.91			
BANKNORTH, NATIONAL ASSOCIATION	PORTLAND	ME	\$988.65							
3 CHITTENDEN CORPORATION	BURLINGTON	VT	\$481.37	11.88	3	\$481.37	13.10			
OCEAN NATIONAL BANK	KENNEBUNK	ME	\$481.37							
4 BANK OF AMERICA CORPORATION	CHARLOTTE	NC	\$455.02	11.23	4	\$455.02	12.38			
FLEET NATIONAL BANK	PROVIDENCE	RI	\$455.02							
5 KENNEBUNK SAVINGS BANK	KENNEBUNK	ME	\$323.65	7.99	5	\$161.83	4.40			
6 FEDERAL SAVINGS BANK	DOVER	NH	\$186.66	4.61	7	\$93.33	2.54			
7 PISCATAQUA SAVINGS BANK	PORTSMOUTH	NH	\$143.38	3.54	8	\$71.69	1.95			
8 COMMUNITY BANK AND TRUST COMPANY	WOLFEBORO	NH	\$102.22	2.52	6	\$102.22	2.78			
9 PROFILE BANK, FSB	ROCHESTER	NH	\$99.48	2.45	9	\$49.74	1.35			
10 KEYCORP	CLEVELAND	ОН	\$38.66	0.95	10	\$38.66	1.05			
KEYBANK NATIONAL ASSOCIATION	CLEVELAND	ОН	\$38.66							
11 CENTRIX BANK & TRUST	BEDFORD	NH	\$7.50	0.19	11	\$7.50	0.20			
12 FIRST IPSWICH BANCORP	IPSWICH	MA	\$6.61	0.16	12	\$6.61	0.18			
THE FIRST NATIONAL BANK OF IPSWICH	IPSWICH	MA	\$6.61							
13 SANFORD INSTITUTION FOR SAVINGS	SANFORD	ME	\$4.39	0.11	13	\$2.19	0.06			
14 PEPPERELL BANCSHARES FINANCIAL GROUP, INC.	BIDDEFORD	ME	\$0.25	0.01	14	\$0.25	0.01			
PEPPERELL BANK & TRUST	BIDDEFORD	ME	\$0.25							
15 MANULIFE FINANCIAL CORPORATION	TORONTO		\$0.00	0.00	15	\$0.00	0.00			
FIRST SIGNATURE BANK AND TRUST COMP	PORTSMOUTH	NH	\$0.00							
			\$4,052.82	100.00%		\$3,674.05	100.00			
HERFINDAHL-HIRS	SCHMAN INDEX:		1	,872		2,183				

RHODE ISLAND

Newport, RI Banking Market (For Commercial Bank And Thrift Organizations- 6/30/04)

		_	100 % Thri	ft Weight	50 % Thrift Weight		ght
Rank Name	City	State	Market Deposits	Market Share	Rank	Market Deposits	Market Share
1 BANK OF NEWPORT	NEWPORT	RI	\$406.80	43.94	2	\$203.40	31.50
2 ROYAL BANK OF SCOTLAND GROUP PLC, THE	EDINBURGH		\$274.59	29.66	1	\$274.59	42.52
CITIZENS BANK OF RHODE ISLAND	PROVIDENCE	RI	\$274.59				
3 NEWPORT FEDERAL SAVINGS BANK	NEWPORT	RI	\$95.03	10.26	4	\$47.52	7.36
4 BANK OF AMERICA CORPORATION	CHARLOTTE	NC	\$82.98	8.96	3	\$82.98	12.85
FLEET NATIONAL BANK	PROVIDENCE	RI	\$82.98				
5 SOVEREIGN BANCORP, INC.	WYOMISSING	PA	\$58.20	6.29	5	\$29.10	4.51
SOVEREIGN BANK	WYOMISSING	PA	\$58.20				
6 WEBSTER FINANCIAL CORPORATION	WATERBURY	CT	\$8.21	0.89	6	\$8.21	1.27
WEBSTER BANK, NATIONAL ASSOCIATION	WATERBURY	CT	\$8.21				
			\$925.80	100.00%	 :	\$645.79	100.00%
HERFINDAHL-HIR	SCHMAN INDEX:		3	,036		3,041	

Providence, RI Banking Market (For Commercial Bank And Thrift Organizations- 6/30/04)

		_	100 % Thri	100 % Thrift Weight		50 % Thrift Weight		
tank Name	City	State	Market Deposits	Market Share	Rank	Market Deposits	Marke Share	
1 ROYAL BANK OF SCOTLAND GROUP PLC, THE	EDINBURGH		\$7,961.38	41.49	1	\$7,961.38	45.5	
CITIZENS BANK OF RHODE ISLAND	PROVIDENCE	RI	\$7,854.97					
CITIZENS BANK OF MASSACHUSETTS	BOSTON	MA	\$106.41					
2 BANK OF AMERICA CORPORATION	CHARLOTTE	NC	\$4,610.30	24.02	2	\$4,610.30	26.3	
FLEET NATIONAL BANK	PROVIDENCE	RI	\$4,529.86					
FLEET BANK (RI), NATIONAL ASSOCIATI	PROVIDENCE	RI	\$80.44					
3 SOVEREIGN BANCORP, INC.	WYOMISSING	PA	\$1,942.94	10.12	4	\$971.47	5.5	
SOVEREIGN BANK	WYOMISSING	PA	\$1,942.94					
4 METLIFE, INC.	NEW YORK	NY	\$1,022.04	5.33	3	\$1,022.04	5.8	
METLIFE BANK, NATIONAL ASSOCIATION	BRIDGEWATER	NJ	\$1,022.04					
5 BANCORP RHODE ISLAND, INC.	PROVIDENCE	RI	\$888.24	4.63	5	\$888.24	5.0	
BANK RHODE ISLAND	PROVIDENCE	RI	\$888.24					
6 WASHINGTON TRUST BANCORP, INC.	WESTERLY	RI	\$714.86	3.73	6	\$714.86	4.0	
THE WASHINGTON TRUST COMPANY OF WES	WESTERLY	RI	\$714.86			4		
7 CENTREVILLE SAVINGS BANK	WEST WARWICK	RI	\$546.95	2.85	8	\$273.47	1.5	
8 WEBSTER FINANCIAL CORPORATION	WATERBURY	CT	\$351.73	1.83	7	\$351.73	2.0	
WEBSTER BANK, NATIONAL ASSOCIATION	WATERBURY	CT	\$351.73					
9 BEACON BANCORP	TAUNTON	MA	\$260.92	1.36	9	\$130.46	0.7	
BRISTOL COUNTY SAVINGS BANK	TAUNTON	MA	\$260.92					
10 HOME LOAN FINANCIAL CORP.	WARWICK	RI	\$194.57	1.01	10	\$97.29	0.5	
HOME LOAN AND INVESTMENT BANK, F.S.B.	WARWICK	RI	\$194.57			47.1.2		
11 BANK OF NEWPORT	NEWPORT	RI	\$166.54	0.87	11	\$83.27	0.4	
12 SARGENT INVESTORS INC.	CRANSTON	RI	\$150.28	0.78	12	\$75.14	0.4	
DOMESTIC BANK	CRANSTON	RI	\$150.28					
13 INDEPENDENT BANK CORP.	ROCKLAND	MA	\$54.93	0.29	13	\$54.93	0.3	
ROCKLAND TRUST COMPANY	ROCKLAND	MA	\$54.93			·		
14 SLADE'S FERRY BANCORP	SOMERSET	MA	\$51.21	0.27	14	\$51.21	0.2	
SLADE'S FERRY TRUST COMPANY	SOMERSET	MA	\$51.21	V-		ΨΕ1121	· ·	
15 MILFORD FEDERAL SAVINGS AND LOAN ASSOCIA	MILFORD	MA	\$43.41	0.23	18	\$21.70	0.	
16 BANKNORTH GROUP, INC.	PORTLAND	ME	\$41.01	0.21	15	\$41.01	0.2	
BANKNORTH, NATIONAL ASSOCIATION	PORTLAND	ME	\$41.01					
17 BERKSHIRE FINANCIAL SERVICES, INC.	LEE	MA	\$38.08	0.20	16	\$38.08	0.2	
FREEDOM NATIONAL BANK	GREENVILLE	RI	\$38.08			* * * * * * * * * * * * * * * * * * * *		
18 INDEPENDENCE BANK	EAST GREENWICH	RI	\$34.59	0.18	17	\$34.59	0.2	

Providence, RI Banking Market

(For Commercial Bank And Thrift Organizations- 6/30/04)

ank Name		_	100 % Thri	100 % Thrift Weight		50 % Thrift Wei	
	City	State	Market Deposits	Market Share	Rank	Market Deposits	Marke Share
19 UNION FEDERAL SAVINGS BANK	NORTH PROVIDENCE	RI	\$30.43	0.16	19	\$15.22	0.09
20 NARRAGANSETT FINANCIAL CORP	FALL RIVER	MA	\$26.63	0.14	20	\$13.31	0.08
CITIZENS-UNION SAVINGS BANK	FALL RIVER	MA	\$26.63				
21 NEWPORT FEDERAL SAVINGS BANK	NEWPORT	RI	\$26.18	0.14	21	\$13.09	0.07
22 SEACOAST FINANCIAL SERVICES CORPORATION	NEW BEDFORD	MA	\$16.69	0.09	22	\$8.35	0.0
COMPASS BANK FOR SAVINGS	NEW BEDFORD	MA	\$16.69				
23 MASSACHUSETTS STATE CARPENTERS	BOSTON	MA	\$10.44	0.05	24	\$5.22	0.0
FIRST TRADE UNION BANK	BOSTON	MA	\$10.44				
24 TALBOTS CLASSICS NATIONAL BANK	LINCOLN	RI	\$5.99	0.03	23	\$5.99	0.0
25 J.P. MORGAN CHASE & CO.	NEW YORK	NY	\$0.00	0.00	25	\$0.00	0.0
J. P. MORGAN TRUST COMPANY, NATIONA	LOS ANGELES	CA	\$0.00				
			\$19,190.31	100.00%	 :	\$17,482.32	100.0

HERFINDAHL-HIRSCHMAN INDEX:

2,481

2,885

VERMONT

Barre Montpelier, VT Banking Market

(For Commercial Bank And Thrift Organizations- 6/30/04)

			100 % Thri	00 % Thrift Weight		50 % Thrift Weig	
tank Name	City	State	Market Deposits	Market Share	Rank	Market Deposits	Market Share
1 NORTHFIELD MHC	NORTHFIELD	VT	\$227.35	30.34	3	\$113.67	18.10
NORTHFIELD SAVINGS BANK	NORTHFIELD	VT	\$227.35				
2 CHITTENDEN CORPORATION	BURLINGTON	VT	\$197.30	26.33	1	\$197.30	31.41
CHITTENDEN TRUST COMPANY	BURLINGTON	VT	\$197.30				
3 BANKNORTH GROUP, INC.	PORTLAND	ME	\$145.51	19.42	2	\$145.51	23.17
BANKNORTH, NATIONAL ASSOCIATION	PORTLAND	ME	\$145.51				
4 MERCHANTS BANCSHARES INC.	BURLINGTON	VT	\$49.52	6.61	4	\$49.52	7.88
THE MERCHANTS BANK	BURLINGTON	VT	\$49.52				
5 KEYCORP	CLEVELAND	ОН	\$47.00	6.27	5	\$47.00	7.48
KEYBANK NATIONAL ASSOCIATION	CLEVELAND	ОН	\$47.00				
6 CHARTER ONE FINANCIAL, INC.	CLEVELAND	ОН	\$46.95	6.26	6	\$46.95	7.47
CHARTER ONE BANK, NATIONAL ASSOCIAT	CLEVELAND	ОН	\$46.95				
7 MASCOMA MUTUAL HOLDING COMPANY	LEBANON	NH	\$15.22	2.03	8	\$7.61	1.21
MASCOMA SAVINGS BANK	LEBANON	NH	\$15.22				
8 COMMUNITY BANCORP.	DERBY	VT	\$14.24	1.90	7	\$14.24	2.27
COMMUNITY NATIONAL BANK	DERBY	VT	\$14.24				
9 CENTRAL FINANCIAL CORPORATION	RANDOLPH	VT	\$6.32	0.84	9	\$6.32	1.01
THE RANDOLPH NATIONAL BANK	RANDOLPH	VT	\$6.32				
			\$749.41	100.00%	 :	\$628.13	100.00
HERFINDAHL-HIR	SCHMAN INDEX:		2	2,121		2.032	

Note: The table is based on 6/30/04 FDIC and OTS Summary of Deposits data (dollars in millions). It reflects all mergers and bank holding company acquisitions completed by 6/30/04. Holding companies with at least one commercial bank subsidiary are always considered commercial banking organizations, even in markets where only their thrift(s) operate.

Bennington, VT Banking Market

(For Commercial Bank And Thrift Organizations- 6/30/04)

		100 % Th		100 % Thrift Weight		50 % Thrift Weight		
ank Name	City	City	State	Market Deposits	Market Share	Rank	Market Deposits	Market Share
1 COMMUNITY FINANCIAL, MHC	BENNINGTON	VT	\$93.03	27.29	4	\$46.51	15.99	
THE BANK OF BENNINGTON	BENNINGTON	VT	\$93.03					
2 CHITTENDEN CORPORATION	BURLINGTON	VT	\$72.28	21.20	1	\$72.28	24.84	
CHITTENDEN TRUST COMPANY	BURLINGTON	VT	\$72.28					
3 BANKNORTH GROUP, INC.	PORTLAND	ME	\$69.63	20.43	2	\$69.63	23.93	
BANKNORTH, NATIONAL ASSOCIATION	PORTLAND	ME	\$69.63					
4 CHARTER ONE FINANCIAL, INC.	CLEVELAND	ОН	\$54.52	15.99	3	\$54.52	18.74	
CHARTER ONE BANK, NATIONAL ASSOCIAT	CLEVELAND	ОН	\$54.52					
5 MERCHANTS BANCSHARES INC.	BURLINGTON	VT	\$44.65	13.10	5	\$44.65	15.35	
THE MERCHANTS BANK	BURLINGTON	VT	\$44.65					
6 TRUSTCO BANK CORP.	GLENVILLE	NY	\$6.78	1.99	6	\$3.39	1.16	
TRUSTCO BANK	GLENVILLE	NY	\$6.78					
_			\$340.87	100.00%	:	\$290.97	100.00	
HERFINDAHL-H	IIRSCHMAN INDEX:		2	,043		2.033		

2,033

Brattleboro, VT Banking Market

(For Commercial Bank And Thrift Organizations- 6/30/04)

	City	<u></u>	100 % Thri	ft Weight	50	% Thrift Wei	ght
Rank Name		State	Market Deposits	Market Share	Rank	Market Deposits	Market Share
1 CHITTENDEN CORPORATION	BURLINGTON	VT	\$304.98	42.66	1	\$304.98	45.54
CHITTENDEN TRUST COMPANY	BURLINGTON	VT	\$304.98				
2 BANKNORTH GROUP, INC.	PORTLAND	ME	\$169.78	23.75	2	\$169.78	25.35
BANKNORTH, NATIONAL ASSOCIATION	PORTLAND	ME	\$169.78				
3 THE BRATTLEBORO SLA, F.A.	BRATTLEBORO	VT	\$90.39	12.64	5	\$45.20	6.75
4 MERCHANTS BANCSHARES INC.	BURLINGTON	VT	\$57.28	8.01	3	\$57.28	8.55
THE MERCHANTS BANK	BURLINGTON	VT	\$57.28				
5 CHARTER ONE FINANCIAL, INC.	CLEVELAND	ОН	\$55.84	7.81	4	\$55.84	8.34
CHARTER ONE BANK, NATIONAL ASSOCIAT	CLEVELAND	ОН	\$55.84				
6 KEYCORP	CLEVELAND	ОН	\$23.57	3.30	6	\$23.57	3.52
KEYBANK NATIONAL ASSOCIATION	CLEVELAND	ОН	\$23.57				
7 ROYAL BANK OF SCOTLAND GROUP PLC, THE	EDINBURGH		\$13.03	1.82	7	\$13.03	1.94
CITIZENS BANK NEW HAMPSHIRE	MANCHESTER	NH	\$13.03				
			\$714.88	100.00%		\$669.68	100.00
HERFINDAHL-HIR	SCHMAN INDEX:		2	,683		2,921	

Burlington, VT Banking Market (For Commercial Bank And Thrift Organizations- 6/30/04)

		_	100 % Thrift Weight		50 % Thrift Weight		
Rank Name	City	y State	Market Deposits	Market Share	Rank	Market Deposits	Market Share
1 CHITTENDEN CORPORATION	BURLINGTON	VT	\$1,290.46	38.33	1	\$1,290.46	38.84
CHITTENDEN TRUST COMPANY	BURLINGTON	VT	\$1,290.46				
2 BANKNORTH GROUP, INC.	PORTLAND	ME	\$733.18	21.78	2	\$733.18	22.07
BANKNORTH, NATIONAL ASSOCIATION	PORTLAND	ME	\$733.18				
3 MERCHANTS BANCSHARES INC.	BURLINGTON	VT	\$401.46	11.92	3	\$401.46	12.08
THE MERCHANTS BANK	BURLINGTON	VT	\$401.46				
4 KEYCORP	CLEVELAND	ОН	\$315.22	9.36	4	\$315.22	9.49
KEYBANK NATIONAL ASSOCIATION	CLEVELAND	ОН	\$315.22				
5 CHARTER ONE FINANCIAL, INC.	CLEVELAND	ОН	\$284.79	8.46	5	\$284.79	8.57
CHARTER ONE BANK, NATIONAL ASSOCIAT	CLEVELAND	ОН	\$284.79				
6 PEOPLES TRUST COMPANY OF ST. ALBANS	SAINT ALBANS	VT	\$174.74	5.19	6	\$174.74	5.26
7 NORTHFIELD MHC	NORTHFIELD	VT	\$88.37	2.62	7	\$44.19	1.33
NORTHFIELD SAVINGS BANK	NORTHFIELD	VT	\$88.37				
8 LYNDONVILLE SAVINGS BANK AND TRUST	LYNDONVILLE	VT	\$28.13	0.84	8	\$28.13	0.85
9 UNION BANKSHARES, INC.	MORRISVILLE	VT	\$27.17	0.81	9	\$27.17	0.82
UNION BANK	MORRISVILLE	VT	\$27.17				
10 MIDDLEBURY NATIONAL CORPORATION	MIDDLEBURY	VT	\$23.13	0.69	10	\$23.13	0.70
THE NATIONAL BANK OF MIDDLEBURY	MIDDLEBURY	VT	\$23.13				
			\$3,366.65	100.00%		\$3,322.47	100.00
HERFINDAHL-HIRS	SCHMAN INDEX:		2	,281		2,336	

Manchester, VT Banking Market (For Commercial Bank And Thrift Organizations- 6/30/04)

				% Thrift Weight		50 % Thrift Weight		
Rank Name	City	State	Market Deposits	Market Share	Rank	Market Deposits	Market Share	
1 FACTORY POINT BANCORP, INC.	MANCHESTER CENTER	VT	\$159.38	46.50	1	\$159.38	48.35	
THE FACTORY POINT NATIONAL BANK OF	MANCHESTER CEN	ΓER VT	\$159.38					
2 CHITTENDEN CORPORATION	BURLINGTON	VT	\$56.05	16.35	2	\$56.05	17.00	
CHITTENDEN TRUST COMPANY	BURLINGTON	VT	\$56.05					
3 CHARTER ONE FINANCIAL, INC.	CLEVELAND	ОН	\$47.58	13.88	3	\$47.58	14.43	
CHARTER ONE BANK, NATIONAL ASSOCIAT	CLEVELAND	ОН	\$47.58					
4 BANKNORTH GROUP, INC.	PORTLAND	ME	\$29.29	8.54	4	\$29.29	8.88	
BANKNORTH, NATIONAL ASSOCIATION	PORTLAND	ME	\$29.29					
5 COMMUNITY FINANCIAL, MHC	BENNINGTON	VT	\$26.27	7.66	6	\$13.13	3.98	
THE BANK OF BENNINGTON	BENNINGTON	VT	\$26.27					
6 MERCHANTS BANCSHARES INC.	BURLINGTON	VT	\$24.22	7.07	5	\$24.22	7.35	
THE MERCHANTS BANK	BURLINGTON	VT	\$24.22					
	-		\$342.77	100.00%	=	\$329.64	100.00%	
HERFINDAHL-H	IRSCHMAN INDEX:		2	,804		2,984		

Middlebury, VT Banking Market (For Commercial Bank And Thrift Organizations- 6/30/04)

	City	100 %		00 % Thrift Weight		50 % Thrift Weight	
Rank Name		State	Market Deposits	Market Share	Rank	Market Deposits	Market Share
1 MIDDLEBURY NATIONAL CORPORATION	MIDDLEBURY	VT	\$129.05	40.28	1	\$129.05	40.28
THE NATIONAL BANK OF MIDDLEBURY	MIDDLEBURY	VT	\$129.05				
2 CHITTENDEN CORPORATION	BURLINGTON	VT	\$81.24	25.35	2	\$81.24	25.35
CHITTENDEN TRUST COMPANY	BURLINGTON	VT	\$81.24				
3 KEYCORP	CLEVELAND	ОН	\$40.10	12.52	3	\$40.10	12.52
KEYBANK NATIONAL ASSOCIATION	CLEVELAND	ОН	\$40.10				
4 CHARTER ONE FINANCIAL, INC.	CLEVELAND	ОН	\$35.07	10.95	4	\$35.07	10.95
CHARTER ONE BANK, NATIONAL ASSOCIAT	CLEVELAND	ОН	\$35.07				
5 THE FIRST NATIONAL BANK OF ORWELL	ORWELL	VT	\$22.50	7.02	5	\$22.50	7.02
6 CENTRAL FINANCIAL CORPORATION	RANDOLPH	VT	\$12.45	3.89	6	\$12.45	3.89
THE RANDOLPH NATIONAL BANK	RANDOLPH	VT	\$12.45				
			\$320.40	100.00%	 :	\$320.40	100.00%
HERFINDAHL-HIR	SCHMAN INDEX:		2	,606		2,606	

Morristown, VT Banking Market (For Commercial Bank And Thrift Organizations- 6/30/04)

		e City State		100 % Thrift Weight		50 % Thrift Weight		
Rank 1	Rank Name		State	Market Deposits	Market Share	Rank	Market Deposits	Market Share
1 U	NION BANKSHARES, INC.	MORRISVILLE	VT	\$176.63	50.57	1	\$176.63	50.57
Ul	NION BANK	MORRISVILLE	VT	\$176.63				
2 B	ANKNORTH GROUP, INC.	PORTLAND	ME	\$76.84	22.00	2	\$76.84	22.00
BA	ANKNORTH, NATIONAL ASSOCIATION	PORTLAND	ME	\$76.84				
3 M	ERCHANTS BANCSHARES INC.	BURLINGTON	VT	\$54.90	15.72	3	\$54.90	15.72
TH	HE MERCHANTS BANK	BURLINGTON	VT	\$54.90				
4 CI	HITTENDEN CORPORATION	BURLINGTON	VT	\$40.89	11.71	4	\$40.89	11.71
CH	HITTENDEN TRUST COMPANY	BURLINGTON	VT	\$40.89				
		_		\$349.26	100.00%		\$349.26	100.00%
	HERFINDAHI	-HIRSCHMAN INDEX:		3	,426		3,426	

Newport, VT Banking Market

(For Commercial Bank And Thrift Organizations- 6/30/04)

	Mar	100 % Thri	100 % Thrift Weight		50 % Thrift Weight		
Rank Name		City	State	Market Deposits	Market Share	Rank	Market Deposits
1 COMMUNITY BANCORP.	DERBY	VT	\$215.51	53.81	1	\$215.51	58.95
COMMUNITY NATIONAL BANK	DERBY	VT	\$215.51				
2 PASSUMPSIC BANCORP	SAINT JOHNSBURY	VT	\$69.92	17.46	3	\$34.96	9.56
PASSUMPSIC SAVINGS BANK	ST. JOHNSBURY	VT	\$69.92				
3 CHITTENDEN CORPORATION	BURLINGTON	VT	\$48.49	12.11	2	\$48.49	13.27
CHITTENDEN TRUST COMPANY	BURLINGTON	VT	\$48.49				
4 BANKNORTH GROUP, INC.	PORTLAND	ME	\$34.20	8.54	4	\$34.20	9.35
BANKNORTH, NATIONAL ASSOCIATION	PORTLAND	ME	\$34.20				
5 LYNDONVILLE SAVINGS BANK AND TRUST	LYNDONVILLE	VT	\$32.40	8.09	5	\$32.40	8.86
			\$400.52	100.00%	:	\$365.56	100.00
HERFINDAHL-HIRS	SCHMAN INDEX:		3	,485		3,909	

Randolph, VT Banking Market

(For Commercial Bank And Thrift Organizations- 6/30/04)

Rank Name	City State		100 % Thri	ift Weight	50	% Thrift Wei	ght
		State	Market Deposits	Market Share	Rank	Market Deposits	Market Share
1 CENTRAL FINANCIAL CORPORATION	RANDOLPH	VT	\$54.35	55.74	1	\$54.35	66.11
THE RANDOLPH NATIONAL BANK	RANDOLPH	VT	\$54.35				
2 NORTHFIELD MHC	NORTHFIELD	VT	\$30.61	31.39	2	\$15.31	18.62
NORTHFIELD SAVINGS BANK	NORTHFIELD	VT	\$30.61				
3 CHITTENDEN CORPORATION	BURLINGTON	VT	\$12.55	12.87	3	\$12.55	15.27
CHITTENDEN TRUST COMPANY	BURLINGTON	VT	\$12.55	\$12.55			
			\$97.51	100.00%		\$82.20	100.00%
HERFINDAHL-H	IRSCHMAN INDEX:		4	1,258		4,951	

Rutland, VT Banking Market

(For Commercial Bank And Thrift Organizations- 6/30/04)

ank Name			100 % Thri	% Thrift Weight		50 % Thrift Weig	
	City	City State	State	Market Deposits	Market Share	Rank	Market Deposits
1 BANKNORTH GROUP, INC.	PORTLAND	ME	\$198.03	23.97	1	\$198.03	23.97
BANKNORTH, NATIONAL ASSOCIATION	PORTLAND	ME	\$198.03				
2 CHARTER ONE FINANCIAL, INC.	CLEVELAND	ОН	\$197.22	23.88	2	\$197.22	23.88
CHARTER ONE BANK, NATIONAL ASSOCIAT	CLEVELAND	ОН	\$197.22				
3 CHITTENDEN CORPORATION	BURLINGTON	VT	\$185.75	22.49	3	\$185.75	22.49
CHITTENDEN TRUST COMPANY	BURLINGTON	VT	\$185.75				
4 FIRST BRANDON NATIONAL BANK	BRANDON	VT	\$76.02	9.20	4	\$76.02	9.20
5 MERCHANTS BANCSHARES INC.	BURLINGTON	VT	\$75.81	9.18	5	\$75.81	9.18
THE MERCHANTS BANK	BURLINGTON	VT	\$75.81				
6 FACTORY POINT BANCORP, INC.	MANCHESTER CENTER	VT	\$60.39	7.31	6	\$60.39	7.31
THE FACTORY POINT NATIONAL BANK OF	MANCHESTER CENT	ER VT	\$60.39				
7 KEYCORP	CLEVELAND	ОН	\$23.68	2.87	7	\$23.68	2.87
KEYBANK NATIONAL ASSOCIATION	CLEVELAND	ОН	\$23.68				
8 FIRST COMMUNITY BANK	WOODSTOCK	VT	\$9.10	1.10	8	\$9.10	1.10
			\$825.98	100.00%	— :	\$825.98	100.00
HERFINDAHL-H	IRSCHMAN INDEX:		1	,882		1,882	

Note: The table is based on 6/30/04 FDIC and OTS Summary of Deposits data (dollars in millions). It reflects all mergers and bank holding company acquisitions completed by 6/30/04. Holding companies with at least one commercial bank subsidiary are always considered commercial banking organizations, even in markets where only their thrift(s) operate.

Saint Johnsbury, VT Banking Market (For Commercial Bank And Thrift Organizations- 6/30/04)

ank Name	City	State	100 % Thrift Weight		50 % Thrift Weight		
			Market Deposits	Market Share	Rank	Market Deposits	Market Share
1 PASSUMPSIC BANCORP	SAINT JOHNSBURY	VT	\$199.12	48.07	1	\$99.56	31.64
PASSUMPSIC SAVINGS BANK	ST. JOHNSBURY	VT	\$199.12				
2 UNION BANKSHARES, INC.	MORRISVILLE	VT	\$84.48	20.40	2	\$84.48	26.85
UNION BANK	MORRISVILLE	VT	\$84.48				
3 LYNDONVILLE SAVINGS BANK AND TRUST	LYNDONVILLE	VT	\$60.27	14.55	3	\$60.27	19.16
4 BANKNORTH GROUP, INC.	PORTLAND	ME	\$28.98	7.00	4	\$28.98	9.21
BANKNORTH, NATIONAL ASSOCIATION	PORTLAND	ME	\$28.98				
5 COMMUNITY BANCORP.	DERBY	VT	\$23.30	5.62	5	\$23.30	7.40
COMMUNITY NATIONAL BANK	DERBY	VT	\$23.30				
6 MERCHANTS BANCSHARES INC.	BURLINGTON	VT	\$18.06	4.36	6	\$18.06	5.74
THE MERCHANTS BANK	BURLINGTON	VT	\$18.06				
			\$414.20	100.00%		\$314.64	100.00
HERFINDAHL-HIRS	SCHMAN INDEX:		3	3,038		2.262	

Note: The table is based on 6/30/04 FDIC and OTS Summary of Deposits data (dollars in millions). It reflects all mergers and bank holding company acquisitions completed by 6/30/04. Holding companies with at least one commercial bank subsidiary are always considered commercial banking organizations, even in markets where only their thrift(s) operate.

Springfield, VT Banking Market (For Commercial Bank And Thrift Organizations- 6/30/04)

	City	State	100 % Thrift Weight		50 % Thrift Weight		
Rank Name			Market Deposits	Market Share	Rank	Market Deposits	Market Share
1 CHITTENDEN CORPORATION	BURLINGTON	VT	\$123.19	39.76	1	\$123.19	41.49
CHITTENDEN TRUST COMPANY	BURLINGTON	VT	\$123.19				
2 CHARTER ONE FINANCIAL, INC.	CLEVELAND	ОН	\$43.51	14.04	2	\$43.51	14.66
CHARTER ONE BANK, NATIONAL ASSOCIAT	CLEVELAND	ОН	\$43.51				
3 FACTORY POINT BANCORP, INC.	MANCHESTER CENTER	VT	\$36.12	11.66	3	\$36.12	12.17
THE FACTORY POINT NATIONAL BANK OF	MANCHESTER CENT	ER VT	\$36.12				
4 MERCHANTS BANCSHARES INC.	BURLINGTON	VT	\$31.58	10.19	4	\$31.58	10.64
THE MERCHANTS BANK	BURLINGTON	VT	\$31.58				
5 BANKNORTH GROUP, INC.	PORTLAND	ME	\$31.28	10.09	5	\$31.28	10.54
BANKNORTH, NATIONAL ASSOCIATION	PORTLAND	ME	\$31.28				
6 THE BRATTLEBORO SLA, F.A.	BRATTLEBORO	VT	\$25.91	8.36	7	\$12.95	4.36
7 CONNECTICUT RIVER BANCORP, INC.	CHARLESTOWN	NH	\$18.27	5.89	6	\$18.27	6.15
CONNECTICUT RIVER BANK, NATIONAL AS	SPRINGFIELD	VT	\$18.27				
			\$309.86	100.00%	:	\$296.90	100.00%
HERFINDAHL-HIRSCHMAN INDEX:		2	,224		2,365		

Note: The table is based on 6/30/04 FDIC and OTS Summary of Deposits data (dollars in millions). It reflects all mergers and bank holding company acquisitions completed by 6/30/04. Holding companies with at least one commercial bank subsidiary are always considered commercial banking organizations, even in markets where only their thrift(s) operate.

Waitsfield, VT Banking Market

(For Commercial Bank And Thrift Organizations- 6/30/04)

Rank Name	City	State	100 % Thrift Weight		50 % Thrift Weight		
			Market Deposits	Market Share	Rank	Market Deposits	Market Share
1 BANKNORTH GROUP, INC.	PORTLAND	ME	\$35.50	41.02	1	\$35.50	46.45
BANKNORTH, NATIONAL ASSOCIATION	PORTLAND	ME	\$35.50				
2 CHITTENDEN CORPORATION	BURLINGTON	VT	\$30.81	35.60	2	\$30.81	40.31
CHITTENDEN TRUST COMPANY	BURLINGTON	VT	\$30.81				
3 NORTHFIELD MHC	NORTHFIELD	VT	\$20.23	23.37	3	\$10.11	13.23
NORTHFIELD SAVINGS BANK	NORTHFIELD	VT	\$20.23				
			\$86.54	100.00%		\$76.42	100.00%
HERFINDAHL	-HIRSCHMAN INDEX:		3	3,497		3,958	

Note: The table is based on 6/30/04 FDIC and OTS Summary of Deposits data (dollars in millions). It reflects all mergers and bank holding company acquisitions completed by 6/30/04. Holding companies with at least one commercial bank subsidiary are always considered commercial banking organizations, even in markets where only their thrift(s) operate.

VI. Cross-Reference Index

ADAMS CO-OPERATIVE BANK Lewiston-Auburn Pittsfield (MA) Manchester Nantucket ANDROSCOGGIN BANCORP, MHC New Bedford Brunswick New Haven Farmington New London (CT) Lewiston-Auburn Newport Paris-Norway Old Saybrook Portland Pittsfield (ME) AROOSTOOK COUNTY FEDERAL SAVINGS Portland Presque-Isle-Caribou Portsmouth-Dover-Rochester ASIAN AMERICAN BANK AND TRUST COMPA Providence **Boston** Rockland ASSABET VALLEY BANCORP Sanford Springfield (MA) **Boston** Worcester Torrington Waterbury ASSOCIATED COMMUNITY BANCORP, INC. Worcester Fairfield Area BANK OF EASTON, A CO-OPERATIVE BANK ATHOL SAVINGS BANK Athol Boston BANK OF FALL RIVER, A CO-OPERATIVE Worcester Boston Fall River ATHOL-CLINTON CO-OPERATIVE BANK New Bedford Athol **Boston** BANK OF MONTREAL **Boston** AUBURN SAVINGS AND LOAN ASSOCIATION BANK OF NEW YORK COMPANY, INC., THE Lewiston-Auburn Fairfield Area AVON CO-OPERATIVE BANK **Boston** BANK OF NEWPORT Fall River BANCO COMERCIAL PORTUGUES, S.A. Newport Springfield (MA) Providence BANCORP RHODE ISLAND, INC. BANKNORTH GROUP, INC. Providence Athol BANGOR SAVINGS BANK Augusta Augusta Bangor Bangor Barre Montpelier Belfast Barton Newport Calais **Belfast** Ellsworth Bennington Farmington **Boston** Guilford Brattleboro Houlton Bridgton Lewiston-Auburn Brunswick Lincoln Burlington-St Albans Machias Cape Cod Millinocket Concord Parsonfield Conway Pittsfield (ME) Ellsworth Portland Fairfield Area Rockland Farmington Rumford **Great Barrington** BANK OF AMERICA CORPORATION Greenfield Hanover-Lebanon Augusta Hartford Bangor Hillsborough Boston Houlton Brunswick Keene Cape Cod Laconia Concord Lewiston-Auburn Danielson Lincoln Fairfield Area Manchester Fall River New Bedford Greenfield New Haven Hanover-Lebanon Paris-Norway Hartford Peterborough Keene Pittsfield (MA)

Laconia

Pittsfield (ME) BOSTONFED BANCORP, INC. Plymouth) **Boston** Portland **BOW MILLS BANK AND TRUST** Portsmouth-Dover-Rochester Concord Presque-Isle-Caribou BRIDGEWATER CO-OPERATIVE BANK Providence **Boston** Rockland BRIDGEWATER FINANCIAL, MHC Rutland **Boston** Saint Johnsbury BROOKLINE BANCORP, MHC Sanford Springfield (MA) **Boston** Springfield (VT) **BROOKLINE CO-OPERATIVE BANK** St. John Valley **Boston** Stowe Morristown BUTLER BANK--A CO-OPERATIVE BANK **Torrington Boston** Waitsfield CALAIS FEDERAL SAVINGS AND LOAN Waterbury Calais Wolfeboro CAMBRIDGE BANCORP Woodstock **Boston** Worcester Concord BAR HARBOR BANKSHARES Peterborough Bar Harbor Portsmouth-Dover-Rochester Calais CAMBRIDGE FINANCIAL GROUP, INC. Ellsworth **Boston** Machias CAMDEN NATIONAL CORPORATION Rockland Augusta BAR HARBOR SAVINGS AND LOAN Bangor Bar Harbor Belfast BARRE SAVINGS BANK Damariscotta Worcester Farmington BATH SAVINGS INSTITUTION Guilford **Boothbay Harbor** Lewiston-Auburn Brunswick Portland Damariscotta Portsmouth-Dover-Rochester Portland Rangeley BAY STATE SAVINGS BANK Rockland Worcester CAMPELLO BANCORP **BEACON BANCORP Boston** Boston Cape Cod Providence CANAAN NATIONAL BANCORP, INC. BEACON FEDERAL **Great Barrington Boston** Salisbury BELMONT SAVINGS BANK CANTON CO-OPERATIVE BANK **Boston Boston** BENJAMIN FRANKLIN BANCORP, MHC CAPE ANN SAVINGS BANK **Boston Boston** BERKSHIRE FINANCIAL SERVICES, INC. CAPE COD CO-OPERATIVE BANK **Great Barrington** Cape Cod Pittsfield (MA) CAPITAL CROSSING BANK Providence **Boston** BERKSHIRE HILLS BANCORP **CASTLE BANK & TRUST COMPANY Great Barrington** New Haven Pittsfield (MA) CENTRAL BANCORP, INC. **BEVERLY CO-OPERATIVE BANK Boston Boston** CENTRAL FINANCIAL CORPORATION BEVERLY NATIONAL CORPORATION Barre Montpelier Boston Randolph BIDDEFORD SAVINGS BANK CENTREVILLE SAVINGS BANK Portland Providence Sanford **CENTRIX BANK & TRUST** BORDER BANCSHARES, INC. Manchester Augusta CENTURY BANCORP, INC. Brunswick **Boston** Jackman

BOSTON PRIVATE FINANCIAL HOLDINGS,

Boston

CHARLES SCHWAB CORPORATION, THE COLLINSVILLE SAVINGS SOCIETY Fairfield Area Hartford Hartford COLONIAL CO-OPERATIVE BANK Old Saybrook **Boston** CHART BANK, A COOPERATIVE BANK COLONIAL FEDERAL SAVINGS BANK Boston CHARTER OAK COMMUNITY BANK CORP. COMMERCE BANCSHARES CORP. Hartford **Boston** CHARTER ONE FINANCIAL, INC. Worcester Barre Montpelier COMMONWEALTH CO-OPERATIVE BANK Bennington Brattleboro COMMONWEALTH NATIONAL BANK **Burlington-St Albans** Worcester Hanover-Lebanon Middlebury COMMUNITY BANCORP. Rutland Barre Montpelier Springfield (MA) **Barton Newport** Springfield (VT) Saint Johnsbury Vergennes COMMUNITY BANK AND TRUST COMPANY Waterbury Roston Woodstock Portsmouth-Dover-Rochester CHELSEA-PROVIDENT CO-OPERATIVE BANK Wolfeboro **Boston** COMMUNITY FINANCIAL MHC CHICOPEE SAVINGS BANK Bennington Springfield (MA) COMMUNITY GUARANTY CORPORATION CHITTENDEN CORPORATION **Plymouth** Barre Montpelier CONNECTICUT MUTUAL HOLDING COMPANY Barton Newport Fairfield Area Bennington Hartford Boston Salisbury Brattleboro Torrington Brunswick Waterbury **Burlington-St Albans** CONNECTICUT RIVER BANCORP, INC. Concord Claremont Greenfield Keene Hanover-Lebanon Lancaster Hillsborough Littleton Keene Springfield (VT) Lewiston-Auburn CONNECTICUT RIVER COMMUNITY BANK Manchester Hartford Middlebury Parsonfield CORNERSTONE BANCORP, INC. Peterborough Fairfield Area Portland COUNTRY BANK FOR SAVINGS Portsmouth-Dover-Rochester Springfield (MA) Randolph Worcester Rutland DAMARISCOTTA BANKSHARES, INC. Sanford Belfast Springfield (MA) Damariscotta Springfield (VT) Rockland Stowe Morristown DANVERS BANCORP, INC. Vergennes **Boston** Waitsfield DEAN CO-OPERATIVE BANK Wilmington Woodstock Worcester DEDHAM CO-OPERATIVE BANK CIGNA CORPORATION **Boston** Hartford DEDHAM INSTITUTION FOR SAVINGS CITIGROUP INC. **Boston** Fairfield Area **DUKES COUNTY SAVINGS BANK** Martha's Vineyard CITIZENS NATIONAL BANCORP, INC. **EAGLE BANK** Danielson Boston Worcester EAST BRIDGEWATER SAVINGS BANK CLAREMONT SAVINGS BANK Claremont EAST CAMBRIDGE SAVINGS BANK **CLINTON SAVINGS BANK Boston Boston**

Worcester

EASTERN BANK CORPORATION FIRST IPSWICH BANCORP **Boston** Boston Manchester EASTERN FEDERAL BANK Portsmouth-Dover-Rochester Hartford New London (CT) FIRST LITCHFIELD FINANCIAL Fairfield Area EASTHAMPTON SAVINGS BANK Torrington Springfield (MA) FIRST NATIONAL LINCOLN CORPORATION **ECONOMY CO-OPERATIVE BANK** Boothbay Harbor Boston Brunswick ENTERPRISE BANCORP, INC. Damariscotta **Boston** Rockland **EQUITABLE CO-OPERATIVE BANK** FITCHBURG SAVINGS BANK, FSB **Boston Boston** ESSEX SAVINGS BANK FLORENCE SAVINGS BANK New London (CT) Springfield (MA) Old Saybrook FMR CORP. **EVERETT CO-OPERATIVE BANK Boston Boston FNB BANKSHARES** FACTORY POINT BANCORP, INC. Bar Harbor Bennington Calais Rutland Ellsworth Springfield (VT) FOXBORO FEDERAL SAVINGS AND LOAN FAIRFIELD COUNTY BANK Fairfield Area FRAMINGHAM CO-OPERATIVE BANK FALL RIVER FIVE CENTS SAVINGS BANK **Boston** Fall River FRANKLIN SAVINGS BANK New Bedford Concord FALMOUTH BANCORP, INC. Laconia Cape Cod Plymouth FAMILY FEDERAL SAVINGS AND LOAN FSB BANCORP, MHC **Boston** Augusta FARMINGTON SAVINGS BANK Farmington Hartford Rangeley FEDERAL SAVINGS BANK Rumford Portsmouth-Dover-Rochester GARDINER SAVINGS INSTITUTION, FSB FIDELITY CO-OPERATIVE BANK Augusta **Boston** Boothbay Harbor Worcester Brunswick FIRST BRANDON NATIONAL BANK Damariscotta Rutland **GBC BANCORP Boston** FIRST CITIZENS BANK Houlton GEORGETOWN SAVINGS BANK Lincoln **Boston** Presque-Isle-Caribou **GLOUCESTER CO-OPERATIVE BANK** St. John Valley **Boston** FIRST CITY BANK GORHAM SAVINGS BANK Hartford Portland Sanford FIRST COLEBROOK BANCORP, INC. **GRAND BANK CORPORATION** Colebrook Concord Boston FIRST COMMUNITY BANK **GRANITE SAVINGS BANK** Rutland Boston Woodstock GREENFIELD CO-OPERATIVE BANK FIRST COUNTY BANK Greenfield Fairfield Area **GREENFIELD SAVINGS BANK** FIRST EASTERN BANKSHARES Greenfield **Boston** Springfield (MA) FIRST FEDERAL SAVINGS AND LOAN GUARANTY BANCORP, INC. **Boothbay Harbor** Hanover-Lebanon Brunswick Haverhill Damariscotta Lancaster Littleton

Plymouth

HAMPDEN BANK Bridgton Springfield (MA) Brunswick **Burlington-St Albans** HAVERHILL CO-OPERATIVE BANK Conway **Boston** Ellsworth HERITAGE CO-OPERATIVE BANK Farmington **Boston** Guilford HINGHAM INSTITUTION FOR SAVINGS Houlton **Boston** Lewiston-Auburn HOLBROOK CO-OPERATIVE BANK Lincoln **Boston** Middlebury Millinocket HOME LOAN FINANCIAL CORP. Paris-Norway Providence Pittsfield (ME) HOMETOWN BANK, A COOPERATIVE BANK Portland Worcester Portsmouth-Dover-Rochester HUDSON UNITED BANCORP Presque-Isle-Caribou Fairfield Area Rockland Hartford Rumford New Haven Rutland HYDE PARK CO-OPERATIVE BANK Sanford St. John Valley HYDE PARK SAVINGS BANK LAFAYETTE FEDERAL SAVINGS BANK **Boston** Fall River INDEPENDENCE BANK LEADER BANK, NATIONAL ASSOCIATION Providence **Boston** INDEPENDENT BANK CORP. LEDYARD NATIONAL BANK **Boston** Hanover-Lebanon Cape Cod New London (NH) Providence LIBERTY BANK INSTITUTION FOR SAVINGS IN Hartford **Boston** New Haven New London (CT) **IPSWICH CO-OPERATIVE BANK** Old Saybrook **Boston** LOWELL CO-OPERATIVE BANK IRON BANCSHARES, INC. **Boston** Fairfield Area LSB CORPORATION Salisbury **Boston** Torrington LSB FINANCIAL ISLAND BANCORP, INC. Martha's Vineyard Berlin Claremont J.P. MORGAN CHASE & CO. Concord Boston Conway Fairfield Area Haverhill New Haven Laconia Providence Littleton JEWETT CITY SAVINGS BANK **Plymouth** Danielson Wolfeboro New London (CT) LYNDONVILLE SAVINGS BANK AND TRUST KATAHDIN BANKSHARES CORPORATION Barton Newport Houlton Burlington-St Albans Millinocket Saint Johnsbury Presque-Isle-Caribou Vergennes St. John Valley MACHIAS BANCORP, MHC KENNEBEC FEDERAL SAVINGS AND LOAN Bar Harbor Augusta Calais KENNEBEC SAVINGS BANK Ellsworth Augusta Houlton KENNEBUNK SAVINGS BANK Lincoln Portsmouth-Dover-Rochester Machias Sanford MANSFIELD CO-OPERATIVE BANK **KEYCORP** Augusta MARBLEHEAD SAVINGS BANK Bangor **Boston** Barre Montpelier MARLBOROUGH BANCORP Belfast **Boston Boothbay Harbor**

Brattleboro

MARLBOROUGH SAVINGS BANK MIDDLESEX FEDERAL SAVINGS AND LOAN **Boston Boston** Worcester MIDDLESEX SAVINGS BANK MARSH & MCLENNAN COMPANIES, INC. Boston **Boston** MILFORD FEDERAL SAVINGS AND LOAN MASCOMA MUTUAL HOLDING COMPANY **Boston** Barre Montpelier Providence Hanover-Lebanon Worcester New London (NH) MILLBURY NATIONAL BANK Randolph Worcester Woodstock MILLBURY SAVINGS BANK MASSACHUSETTS STATE CARPENTERS Worcester Boston MNB BANCORP Providence **Boston** MASSBANK CORP. MONADNOCK COMMUNITY BANK **Boston** Peterborough MAYFLOWER CO-OPERATIVE BANK MONSON SAVINGS BANK **Boston** Springfield (MA) New Bedford MOUNTAINONE FINANCIAL PARTNERS, MHC MECHANICS' CO-OPERATIVE BANK Pittsfield (MA) **Boston** MT. WASHINGTON CO-OPERATIVE BANK MECHANICS' SAVINGS BANK **Boston** Lewiston-Auburn MUTUAL BANCORP OF THE BERKSHIRES, Portland **Great Barrington** MEDWAY CO-OPERATIVE BANK Pittsfield (MA) **Boston** MUTUAL FEDERAL SAVINGS BANK OF MEETINGHOUSE CO-OPERATIVE BANK **Boston** MYSTIC FINANCIAL, INC. MELLON FINANCIAL CORPORATION **Boston Boston** NARRAGANSETT FINANCIAL CORP MELROSE CO-OPERATIVE BANK Fall River Boston Providence MERCANTILE CAPITAL CORP NATICK FEDERAL SAVINGS BANK **Boston Boston** MERCHANTS BANCSHARES, INC. NATIONAL BANK OF GREECE S.A. Barre Montpelier Boston Bennington NAUGATUCK SAVINGS BANK Brattleboro Fairfield Area **Burlington-St Albans** New Haven Hanover-Lebanon Waterbury Middlebury NAUGATUCK VALLEY SAVINGS AND LOAN, Rutland Saint Johnsbury Fairfield Area Springfield (VT) Waterbury Stowe Morristown NEW BEDFORD COMMUNITY BANCORP Vergennes New Bedford Wilmington **NEW ENGLAND BANCSHARES** MEREDITH VILLAGE SAVINGS BANK Hartford Laconia NEW HAMPSHIRE THRIFT BANCSHARES Plymouth Claremont MERIDIAN FINANCIAL SERVICES, INC Concord Boston Hanover-Lebanon Hillsborough MERRILL MERCHANTS BANCSHARES, INC. New London (NH) Bangor Pittsfield (ME) NEWALLIANCE BANCSHARES, INC. MERRIMAC SAVINGS BANK Danielson Fairfield Area Boston Hartford MERRIMACK COUNTY SAVINGS BANK New Haven Concord Old Saybrook METHUEN CO-OPERATIVE BANK NEWBURYPORT FIVE CENTS SAVINGS BANK **Boston Boston** METLIFE. INC.

Providence

Middlebury

MIDDLEBURY NATIONAL CORPORATION

NEWMIL BANCORP, INC. Saint Johnsbury Fairfield Area PATRIOT NATIONAL BANCORP, INC. Salisbury Fairfield Area Torrington PENTUCKET BANK Waterbury **Boston** NEWPORT FEDERAL SAVINGS BANK PEOPLE'S MUTUAL HOLDINGS Newport Danielson Providence Fairfield Area NEWTOWN SAVINGS BANK Hartford Fairfield Area New Haven New London (CT) Waterbury Old Saybrook NORTH ABINGTON CO-OPERATIVE BANK Torrington **Boston** Waterbury NORTH BROOKFIELD SAVINGS BANK PEOPLES FEDERAL SAVINGS BANK Springfield (MA) **Boston** Worcester NORTH CAMBRIDGE CO-OPERATIVE BANK PEOPLES SAVINGS BANK Springfield (MA) **Boston** PEOPLES TRUST COMPANY OF ST. ALBANS NORTH EASTON SAVINGS BANK **Burlington-St Albans Boston** PEPPERELL BANCSHARES FINANCIAL NORTH FORK BANCORPORATION, INC. New Haven Portland NORTH MIDDLESEX SAVINGS BANK PEYTON STREET INDEPENDENT FINANCIAL **Boston** Hartford NORTH SHORE BANCORP PILGRIM CO-OPERATIVE BANK **Boston Boston** NORTHEAST BANCORP PISCATAQUA SAVINGS BANK Augusta Portsmouth-Dover-Rochester Bridgton PLYMOUTH BANCORP, INC. Brunswick Boston Lewiston-Auburn Cape Cod Paris-Norway New Bedford Portland PRIME BANK Rumford New Haven NORTHERN BANCORP, INC. PROFILE BANK, ESB. **Boston** Portsmouth-Dover-Rochester NORTHFIELD MHC PROVIDENT BANCORP Barre Montpelier **Boston** Randolph PUTNAM BANCORP MHC, INC Waitsfield Danielson NORTHMARK BANK New London (CT) **Boston** RANDOLPH BANCORP NORTHWAY FINANCIAL, INC. **Boston** Berlin READING CO-OPERATIVE BANK Concord **Boston** Conway Laconia **RIVERGREEN BANK** Portsmouth-Dover-Rochester Lancaster Littleton **ROCKLAND SAVINGS AND LOAN** Plymouth Rockland Wolfeboro ROCKPORT NATIONAL BANCORP, INC. NORWAY BANCORP, MHC **Boston** Augusta ROXBURY-HIGHLAND CO-OPERATIVE BANK Bridgton Brunswick ROYAL BANK OF SCOTLAND GROUP PLC. Conway Berlin Paris-Norway **Boston** Portland Brattleboro Rumford Cape Cod NORWOOD CO-OPERATIVE BANK Claremont **Boston** Colebrook Concord ONEUNITED BANK Conway Boston Fairfield Area PASSUMPSIC BANCORP Fall River **Barton Newport** Greenfield

Littleton

Hanover-Lebanon SLADE'S FERRY BANCORP Hartford Fall River Keene New Bedford Laconia Providence Manchester SOUND FEDERAL BANCORP, INC. **New Bedford** Fairfield Area New Haven SOUTH ADAMS SAVINGS BANK New London (CT) Pittsfield (MA) Newport SOUTH COASTAL HOLDINGS MHC, INC Old Saybrook **Boston** Pittsfield (MA) SOUTH SHORE CO-OPERATIVE BANK Plymouth Portsmouth-Dover-Rochester **Boston** Providence SOUTH SHORE SAVINGS BANK Springfield (MA) Boston Wolfeboro SOUTHBRIDGE SAVINGS BANK Worcester Springfield (MA) SACO & BIDDEFORD SAVINGS INSTITUTION Worcester Portland SOUTHERN CONNECTICUT BANCORP, INC SALEM CO-OPERATIVE BANK New Haven **Boston** SOUTHERN NEW HAMPSHIRE BANK AND SALEM FIVE CENTS SAVINGS BANK **Boston Boston** Manchester SALISBURY BANCORP, INC. SOVEREIGN BANCORP, INC. Salisbury **Boston** Concord SANFORD INSTITUTION FOR SAVINGS Fall River Portland Hartford Portsmouth-Dover-Rochester Hillsborough Sanford Manchester SARGENT INVESTORS New Bedford Providence New Haven SAUGUSBANK, A CO-OPERATIVE BANK Newport **Boston** Providence SAVERS CO-OPERATIVE BANK Springfield (MA) Torrington Worcester Waterbury SAVINGS BANK OF DANBURY Worcester Fairfield Area SPENCER SAVINGS BANK SAVINGS BANK OF WALPOLE Springfield (MA) Worcester SCITUATE FEDERAL SAVINGS BANK STAFFORD SAVINGS BANK **Boston** Hartford SEACOAST FINANCIAL SERVICES STATE STREET CORPORATION **Boston** Cape Cod **Boston** Fall River STONEHAM SAVINGS BANK Martha's Vineyard **Boston** Nantucket STONEHAMBANK, A CO-OPERATIVE BANK New Bedford **Boston** Providence STOUGHTON CO-OPERATIVE BANK SEAMEN'S BANK Boston Cape Cod SUGAR RIVER SAVINGS BANK SECURITY FEDERAL SAVINGS BANK Claremont **Boston** Concord Cape Cod Hanover-Lebanon SERVICE BANCORP, MHC New London (NH) Boston TALBOTS CLASSICS NATIONAL BANK SHARON CO-OPERATIVE BANK Providence **Boston** TELECOM COOPERATIVE BANK SI BANCORP, INC. **Boston** Danielson THE APPLE VALLEY BANK & TRUST COMPA Hartford New Haven New London (CT) THE BANK OF CANTON SKOWHEGAN SAVINGS BANK **Boston** Augusta THE BANK OF NEW CANAAN Farmington Fairfield Area

Pittsfield (ME)

THE BRAINTREE CO-OPERATIVE BANK Bangor Bar Harbor **Boston** Belfast THE BRATTLEBORO SLA, F.A. Damariscotta Brattleboro Ellsworth Springfield (VT) Machias THE CAPE COD FIVE CENTS SAVINGS BANK Rockland Cape Cod UNION BANKSHARES, INC. THE CHELSEA GROTON SAVINGS BANK Barre Montpelier New London (CT) Burlington-St Albans THE COOPERATIVE BANK Saint Johnsbury **Boston** Stowe Morristown THE DIME SAVINGS BANK OF NORWICH UNION FEDERAL SAVINGS BANK New London (CT) Providence THE FIRST NATIONAL BANK OF ORWELL UNION SAVINGS BANK Middlebury Fairfield Area THE FIRST NATIONAL BANK OF SUFFIELD Salisbury Hartford **UNITED BANK** THE GUILFORD SAVINGS BANK Springfield (MA) New Haven URBAN FINANCIAL GROUP, INC. THE LANCASTER NATIONAL BANK Fairfield Area Lancaster Hartford Littleton **VALLEY BANK** THE LENOX NATIONAL BANK Hartford Pittsfield (MA) VILLAGE FINANCIAL CORPORATION THE LOWELL FIVE CENT SAVINGS BANK **Boston** WACHOVIA CORPORATION THE MARTHA'S VINEYARD CO-OPERATIVE Fairfield Area Martha's Vineyard Hartford THE MILFORD BANK New Haven Old Saybrook Fairfield Area Waterbury THE NEEDHAM CO-OPERATIVE BANK WAINWRIGHT BANK & TRUST COMPANY **Boston Boston** THE NORTHAMPTON CO-OPERATIVE BANK WAKEFIELD CO-OPERATIVE BANK Springfield (MA) Boston THE PITTSFIELD CO-OPERATIVE BANK WALPOLE CO-OPERATIVE BANK Great Barrington Boston Pittsfield (MA) WARE CO-OPERATIVE BANK THE SAVINGS BANK Springfield (MA) **Boston** WASHINGTON SAVINGS BANK THE SIMSBURY BANK & TRUST COMPANY Boston Hartford WASHINGTON TRUST BANCORP, INC. THE SIWOOGANOCK BANK New London (CT) Lancaster Providence Littleton WATERTOWN SAVINGS BANK THE TORRINGTON SAVINGS BANK Hartford **Boston** WEBSTER FINANCIAL CORP. Salisbury Torrington **Boston** Fairfield Area THE VILLAGE BANK Fall River **Boston** Hartford THE WILTON BANK New Bedford Fairfield Area New Haven THOMASTON SAVINGS BANK New London (CT) Hartford Newport Waterbury Old Saybrook TRUSTCO BANK CORP. Providence Bennington Torrington U.S.B. HOLDING CO., INC. Waterbury WEBSTER FIVE CENTS SAVINGS BANK Fairfield Area **UFS BANCORP** Worcester **Boston** WELLESLEY CO-OPERATIVE BANK Worcester Boston WELLS RIVER SAVINGS BANK UNION BANKSHARES COMPANY

Augusta

Hanover-Lebanon

Haverhill

WESTBANK CORPORATION

Danielson

Springfield (MA)

WESTBOROUGH BANCORP, M.H.C.

Worcester

WESTERLY SAVINGS BANK

New London (CT)

WESTFIELD MUTUAL HOLDING COMPANY

Springfield (MA)

WEYMOUTH BANK

Boston

WINCHESTER CO-OPERATIVE BANK

Boston

WINCHESTER SAVINGS BANK

Boston

WINDSOR FEDERAL, MHC

Hartford

WINTER HILL FEDERAL SAVINGS BANK

Boston

WORONOCO BANCORP, INC.

Springfield (MA)

WRENTHAM CO-OPERATIVE BANK

Boston