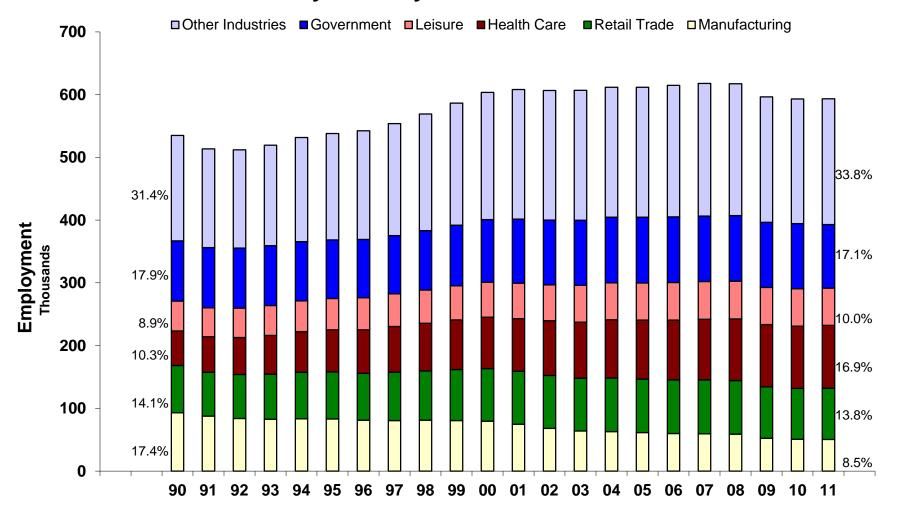
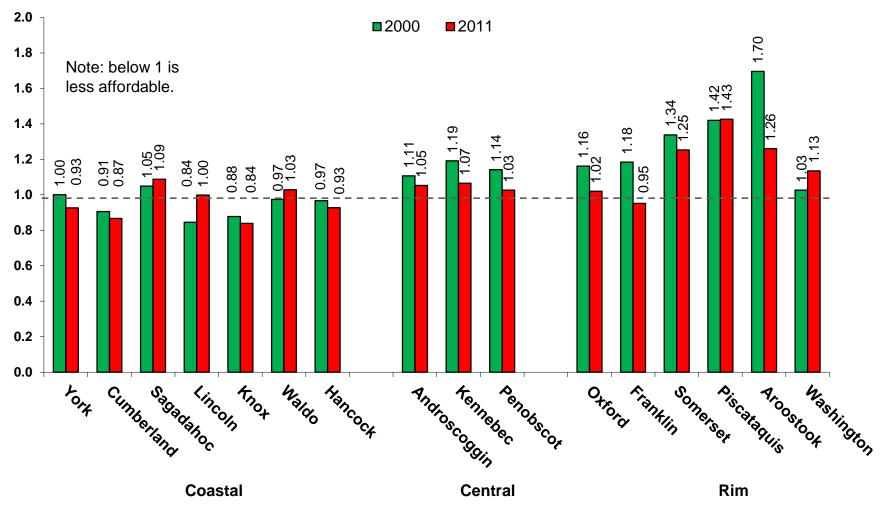
Maine's Average Annual Nonfarm Wage and Salary Employment by Industry Sector 1990 - 2011



Source: Maine Department of Labor, Center for Workforce Research and Information

Maine's Housing Affordability Index by County (weighted average) 2000 vs. 2011

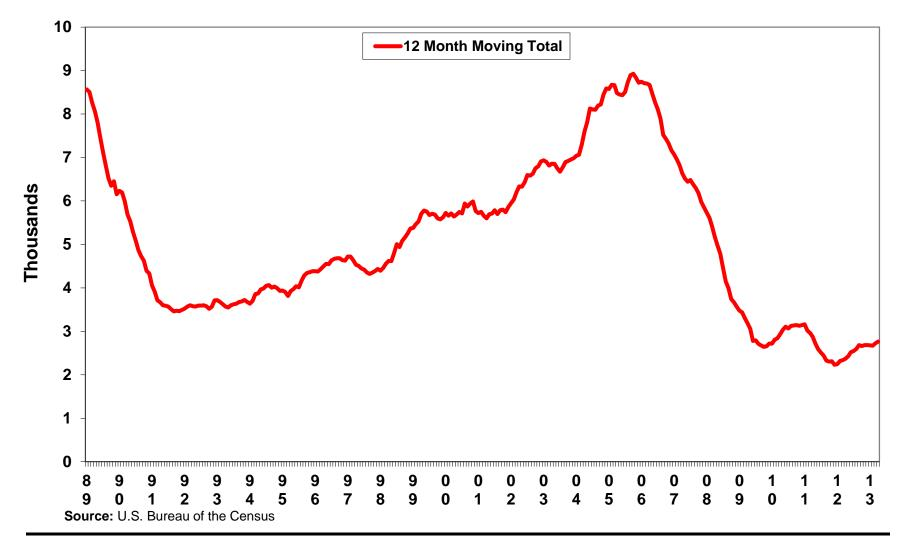


Source: MaineHousing

2011 Poverty Rate by Maine County	
County	Poverty Rate
Coastal Counties	
York	10.2%
Cumberland	12.1%
Sagadahoc	11.7%
Lincoln	12.1%
Knox	13.0%
Waldo	16.0%
Hancock	13.8%
Central Counties	
Androscoggin	16.1%
Kennebec	12.8%
Penobscot	17.2%
Rim Counties	
Oxford	16.5%
Franklin	17.4%
Somerset	18.6%
Piscataquis	19.5%
Aroostook	18.3%
Washington	21.7%
State	14.2%

Source: U.S. Census Bureau Small Area Income & Poverty Estimates

New Privately Owned Housing Units Authorized in Maine January 1989 - April 2013



Maine Reinvestment Statistics

(as reported by Main Street Maine communities from 2002 - 2012)

- •Total amount of reinvestment in physical improvements from public and private sources: \$169.7 million
- •Net gain in businesses: 269
- Net gain in jobs: 1,291
- Building rehabilitations and improvements: 622
- •Volunteer hours: 220,099
- •Reinvestment ratio: \$25.43 for every dollar spent